Light use by tomato under HPS and LED lighting systems

Tom Dueck Wageningen UR Glastuinbouw

26 mei 2010





















Aims

Aim:

- Increase production in tomato
- Increase energy efficiency
- Learn to grow tomato under LEDs







Experimental design

- Race Sunstream
- 4 treatments, equal light intensity,
- \sim (170 µmol/m²/s), optimal growth
- HPS (100%),
- LED-top (100%),
- Hybrid (50% HPS, 50% LED-top),
- Hybrid (50% HPS, 50% LED-interlighting)







Hybrid

Interlight

LED

HPS


















Interlighting

LED-top





Many measurements

- Crop grew well, weekly control growers
- Climate (greenhouse + plant temperature)
- Crop morphology (leaf) length, LAI, SLA)
- Photosynthesis and transpiration
- Production, truss flowering, setting, split truss, taste, shelf life
- Energy use

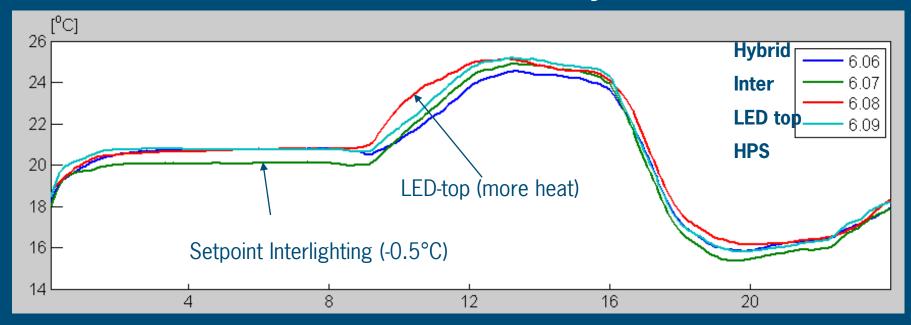








Greenhouse climate – mean day



Interlighting acts as minimum pipe (ca. 35°C), thus less heating necessary

Crop under LED-top too cold in the morning, thus more heating is necessary









Leaf temperature



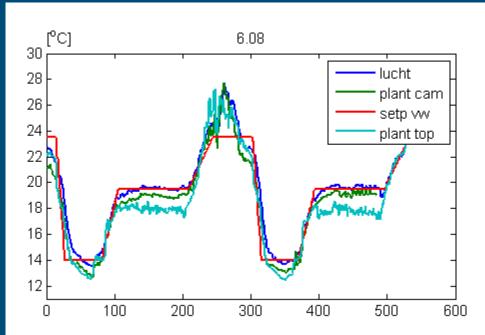


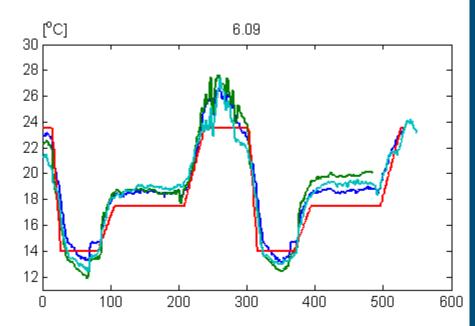
thermocouple



Leaf temperatuur – IR camera + thermocouples

LEDs-top **HPS**





Leaf temp LED < air temp

Leaf temp HPS > air temp









Water uptake (16 jan t/m 4 febr)

hybrid	% uptake irt HPS -22	Daily T (°C) 19.5	Pipe T (°C)
interlighting	-15	19.0	20
LED-top	-17	19.4	43
HPS	-	19.2	32



Crop parameters to March (destructive)

	Leaf length	Leaf DS	LAI	SLA
	(cm)	%	(m²/m²)	(cm ² /g)
Hybrid	43	9.6	1.8	150
Interlighting	44	9.4	2.2	158
LED-top	44	10.6	1.9	143
HPS	39	9.4	2.1	168













Spectral effects?



More movement under HPS in the afternoon:

-spectral effects?

-turgor effects?



Production t/m March 26th

	Flowering truss	Total set fruits	Prod. kg/m²	Prod. %	Split truss %
Hybrid	29.0	1189	15.1	- 4.6	9.0
Inter- lighting	28.8	1172	14.5	- 8.2	11.6
LED-top	28.3	1210	14.1	- 10.9	11.1
HPS	29.7	1235	15.8	-	12.8







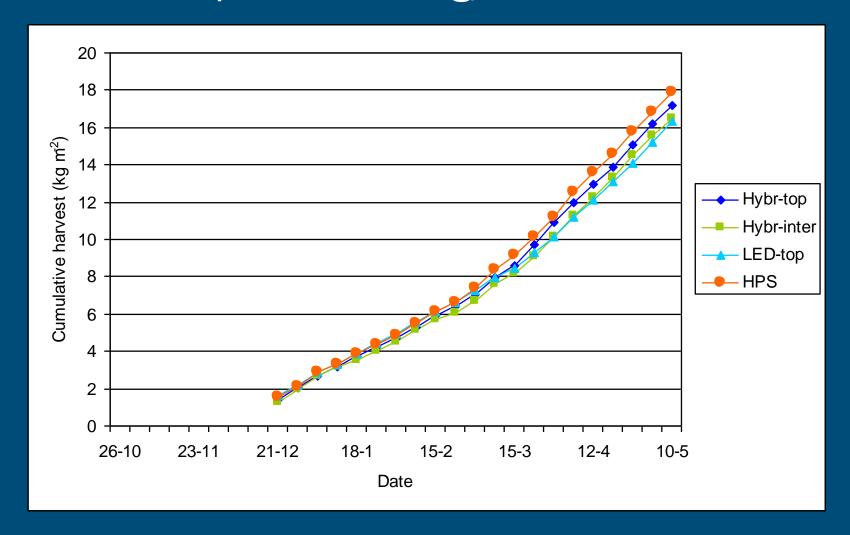


Split truss



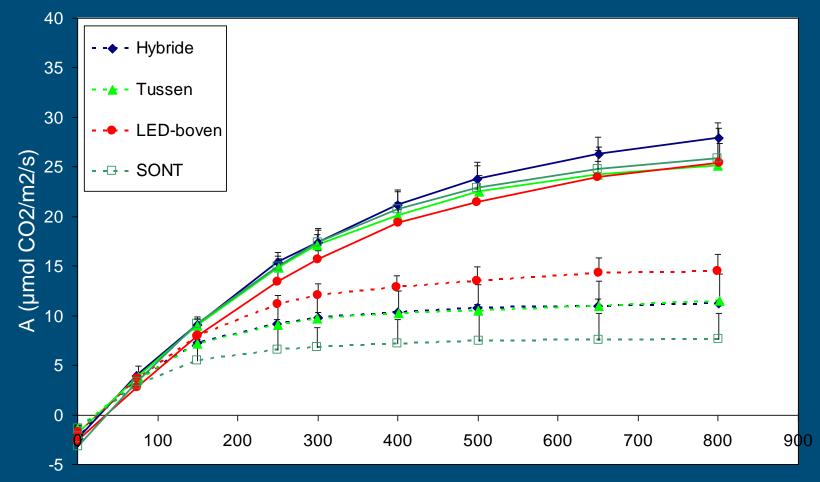


Cumulative production (kg/m2)





Photosynthesis capacity - winter



PPFD (µmol/m2/s)









Fruit quality

HPS: slightly higher refraction and % sap

No clear differences in taste

- No clear differences in % dry matter
- Mean shelf life 16 days



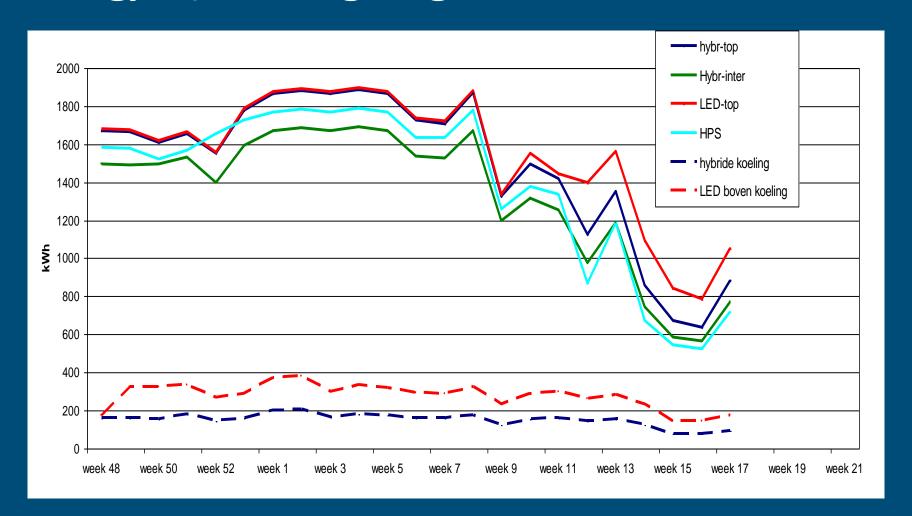






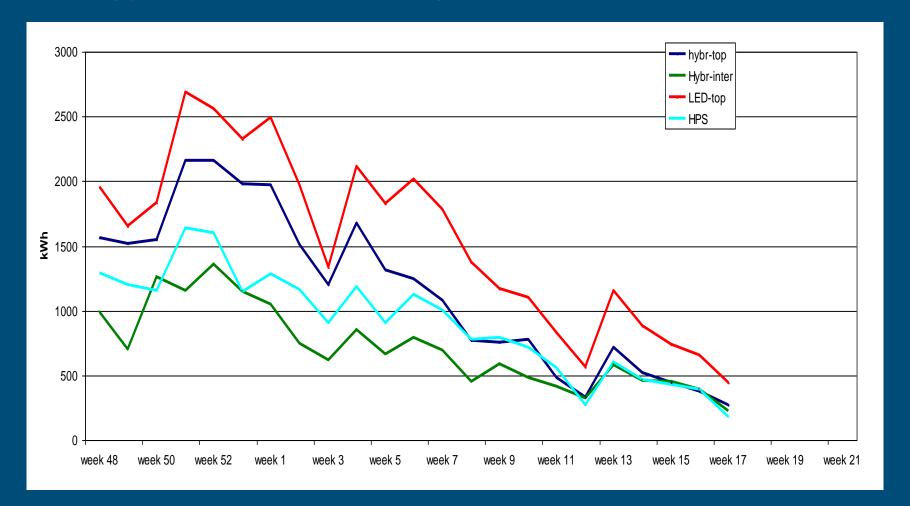


Energy input for lighting



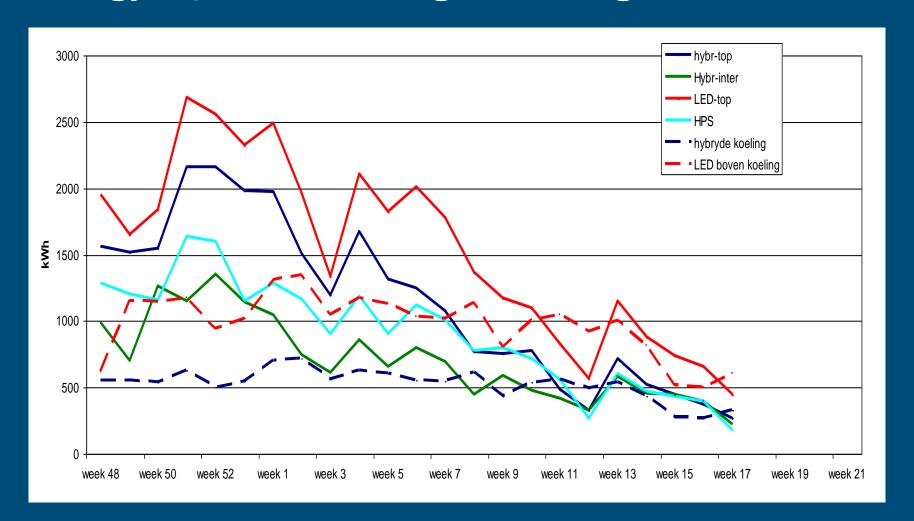


Energy input for heating





Energy input for heating + cooling LEDs





Some adaptations in the experiment

- LED-top higher greenhouse temperature necessary (more heating) and more screening - compensation for the lower head temperature
- Interlighting is hung quite high:
 - At low (sun)light levels, the head requires enought light
 - Otherwise too many burnt leaves
- Interlighting = 'continuous' mimimum pipe
- Later on less heat (+ cooling) from LEDs might be positive?!









What have we learned?

- LEDs can take a heavier (fruit) load than HPS
 - Higher plant density, extra fruit, extra stem
- Each lighting system requires a different heating regime
 - Less heat with interlighting
 - More heat, more screens with LEDs-top
- Top of crop requires sufficient light for development (interlighting system needs to be hung higher
 - Light loss above
- HPS crop was pushed in its production (higher production, thin leaves, aged faster)
- We have learned to grow with various LED lighting systems
- Development of LEDs still continues......











