QualityLowInputFood

Towards Improved Quality in Organic Food Production

Proceedings of the 5th QLIF training and exchange workshop, Driebergen, 21 - 23 January 2009

Monique Hospers-Brands and Geert-Jan van der Burgt (editors)



© 2009, Louis Bolk Instituut

Towards Improved Quality in Organic Food Production; Proceedings of the 5th QLIF training and exchange workshop, January 2009 Authors: Monique Hospers-Brands and Geert-Jan van der Burgt (eds)

114 pages

This report can be found on <u>www.louisbolk.nl</u> (LBI publication number: LB 28) and is published on <u>www.orgprints.org</u>

.

Abstract

From 21 to 23 January 2009 the fifth QLIF training and exchange workshop took place. Inspired by the theme "Towards improved quality in organic food production" a group of 20 participants and 11 lecturers had intensive days with lectures, discussion, exchange and some practical experience in research set-up and taste experiments. Fifteen nationalities exchanged their experiences in research in product quality. Many results from comparative studies between conventional and organic products were presented and discussed. In some presentations more emphasis was laid on exploring the mechanism behind the presence or absence of certain health-influencing plant components. Comparative studies will be continued, but exploring the mechanisms behind found differences in substances is suggested as an important direction for future research.

Contents

Intr	oduction	7
Pro	gramme	9
Spe	pakers	11
Par	ticipants	13
1	Product quality - The alpha and omega for further development of organic agriculture	15
	Presentation	18
2	Fusarium in wheat	21
	Presentation	25
3	Methodological aspects of the comparison between organic and conventional products	31
	Presentation	33
4	Quality of organically produced plant products	35
	Presentation	36
5	Why is the chemical composition of organic and conventional plant products different?	47
6	Bioavailability of nutrients and health promoting substances in organically plant products investigated in an	
	animal model	49
	Presentation	51
7	Consumer perception of the sensory quality of products	59
	Presentation	60
8	Quality of animal products	67
	Presentation	68
9	Relationship between grassland management and bovine milk quality	77
	Presentation	79
10	Implications of a calmative handling procedure for cattle preliminary to transport and slaughter and the	
	implications on animals behaviour, blood parameters and meat quality	79
	Presentation	79
11	Organic Milk Quality in the Netherlands: Distinguishable from conventional milk?	79
	Presentation	79
12	Effect of organic and conventional feed on potential biomarkers of health in a chicken model	79
13	Product quality - The alpha and omega for further development of organic agriculture - part2: Conclusions	79
	Presentation	79

Introduction

Consumers' expectations about organic food are covering both production and the product itself. Organic production is regulated and guaranteed, which is not so in case of product quality. For a further consumers' support, quality of organic produce might become a key factor.

As part of the EU-programme Quality of Low Input Food (QLIF; see www.qlif.org) a seminar is organised for researchers on the topic "Towards improved quality in organic food production". The seminar is organised by the Louis Bolk Instituut, the independent research institute for organic agriculture, nutrition and healthcare. Within the QLIF project four earlier meetings were organised by the Louis Bolk Instituut. The previous workshops were on "Healthy Soil, Healthy Crops, Healthy People" (2-4 February 2005), "Towards animal oriented rearing methods in organic production systems" (20-22 February 2006), " Measuring food quality: concepts, methods, and challenges" (12-14 February 2007), and "Soil nitrogen: research and extension" (13-15 February 2008).

This 5th (last) seminar within the QLIF project focuses on the most actual research output related to this quality question. Expert researchers from QLIF project partners and other European Institutions bring in their knowledge and experience related to food quality and to challenges for the organic sector, sharing their knowledge and experience with junior scientists and students. The meeting has the character of a 'winter school' with an intensive interaction between contributors and participants

The aim of the workshop is to introduce participants to both background and actual knowledge on quality in organic food production, and both theory and practice of research approaches and techniques, which are suited for the questions around product quality and how to achieve it. Aspects of human health are touched but are not the central theme.

Programme

Towards improved quality in organic food production

5th QLIF training and exchange workshop, Driebergen, 21 - 23 January 2009

21 January 2009	
13.00 – 13.30	Arrival and registration
13.30 - 14.00	Welcome and introduction
14.00 – 15.00	<i>Geert-Jan van der Burgt, Louis Bolk Institute, Netherlands</i> , Product quality, the alpha and omega for further development of organic agriculture
Tea Break	
	Theme: QUALITY IN PLANT PRODUCTS
15.30 – 16.30	Bart Timmermans, Louis Bolk Institute, Netherlands, Fusarium in wheat
16.30 – 17.30	Lucy van de Vijver, Louis Bolk Institute, Netherlands, Methodological aspects of the
	comparison of organic and conventional products
End of first day	
22 January 2009	
8.30 - 9.30	Ewa Rembialkowska, Warsaw University of Life Sciences, Poland, Quality of organically
	produced plant products
9.30 - 10.30	Søren Husted, University of Copenhagen, Denmark, Why is the chemical composition of
	organic and conventional plant products different ?
Coffee break	
11.00 - 12.00	Charlotte Lauridsen, Aarhus University, Denmark, Bioavailability of nutrients and health
	promoting substances in organically plant products investigated in an animal model
12.00- 13.00	Contributions of participants
Lunch break	
	Theme: SENSORY ANALYSIS
14.00 – 15.30	Bob Cramwinckel, Centre for Taste Research, Netherlands, Consumer perception of the
	sensory quality of products - with practical exercises
Tea Break	
	Theme: QUALITY OF ANIMAL PRODUCTS
16.00 – 17.00	Ewa Rembialkowska, Warsaw University of Life Sciences, Poland, Quality of milk and meat
	from organic production
17.00 - 18.00	Håvard Steinshamn, Bioforsk Økologisk, Norway, Relation between grassland management
	(organic managed long term or short term grassland and botanical composition) and bovine
	milk quality
18.30	Conference Dinner

23 January 2009	
8.30 - 9.30	(not presented because of illness of speaker) Johanna Probst, FiBL, Switzerland,
	Implications of a calmative handling procedure for cattle preliminary to transport and
	slaughter and the implications of animals behaviour, blood parameters and meat quality.
9.30 - 10.30	Jan de Wit, Louis Bolk Institute, Netherlands, Milk quality
Coffee break	
	Theme: OUTLOOK TO HEALTH
11.00 – 12.00	Machteld Huber, Louis Bolk Institute, Netherlands, Effects of diet type on chicken health
	FINAL SESSION
12.00- 13.00	Conclusions and main findings, indicate future research needs and priorities
Lunch and departure	

Speakers

Geert-Jan van der Burgt	Louis Bolk Institute, Netherlands	g.vanderburgt@louisbolk.nl
Bob Cramwinckel	Centre for Taste Research, Netherlands	smaak@wxs.nl
Machteld Huber	Louis Bolk Institute, Netherlands	m.huber@louisbolk.nl
Søren Husted	University of Copenhagen, Denmark	shu@life.ku.dk
Charlotte Lauridsen	Aarhus University, Denmark	Charlotte.Lauridsen@agrsci.dk
Johanna Probst	FiBL, Switzerland	johanna.probst@fibl.org
Ewa Rembialkowska	Warsaw University of Life Sciences, Poland	ewa_rembialkowska@sggw.pl
Håvard Steinshamn	Bioforsk Økologisk, Norway	havard.steinshamn@bioforsk.no
Bart Timmermans	Louis Bolk Institute, Netherlands	b.timmermans@louisbolk.nl
Lucy van de Vijver	Louis Bolk Institute, Netherlands	l.vandevijver@louisbolk.nl
Jan de Wit	Louis Bolk Institute, Netherlands	j.dewit@louisbolk.nl

Participants

N. Canan Usta	Gaziosmanpasa University, Turkey	custa@gop.edu.tr
Kristian Holst Laursen	University of Copenhagen, Denmark	holst@life.ku.dk
Maja Jacobsen	Aarhus Universit, Denmark	Maja.Jacobsen@agrsci.dk
Emese Kápolna	National Food Institute, Denmark	emeka@food.dtu.dk
Theodora Karanisa	Hohenheim University, Germany	theodorakaranisa@yahoo.gr
Kamil Küçükylilmaz	Erbeyli Poultry Research Institute, Turkey	kamilkucukyilmaz@hotmail.com
Axel Mie	Stockholm University, Norway	axel.mie@analykem.lu.se
Dharamvir Singh Rana	Indian Agricultural Research Institute, India	dsrana61@yahoo.co.in
Dominika Średnicka	Warsaw University of Life Sciences, Poland	dominika_srednicka@sggw.pl
Hsinnie Tyng Ho	Hohenheim University, Germany	tyng84@hotmail.com
Abdullah Uğur Çatli	Erbeyli Poultry Research Institute, Turkey	aucatli@hotmail.com
Man-Tzu Hung	Hohenheim University, Germany	christina0131@hotmail.com
Muzaffer Denli	Dicle University, Turkey	muzaffer.denli@gmail.com
Ozlem Yesil Celiktas	Ege University, Turkey	ozlem.yesil.celiktas@ege.edu.tr
Claudia Frieden	Hohenheim University, Germany	Claudiafrieden@hotmail.com
Darja Matt	Estonian University of Life Sciences, Estonian Organic Research Center, Estonia	Darja.matt@emu.ee
Sonia Ivanova-Peneva	Agricultural Institute – Shumen, Bulgaria	ivanovapeneva@yahoo.com
Mary Honorablew	USA	m.honablew@uni-hohenheim.de

1 Product quality - The alpha and omega for further development of organic agriculture

Geert-Jan van der Burgt Louis Bolk Institute, Hoofdstraat 24, NL-3972 LA Driebergen, The Netherlands E-Mail: g.vanderburgt@louisbolk.nl

I don't have the answers, I have some topics to consider.

About the definition of quality.

The most open, but nevertheless very useful definition of 'product quality' is: Any property of a product that is related to a desired aspect of this product. Useful because you are forced to answer first this question: Who is desiring what property, when, where? In social and economic communication 'quality' as easily used and seldom clearly defined.

Statement: there is not a thing like 'organic food quality'.

Food quality criteria may be developed, and organic produce might meet these criteria as well as conventional produce. The organic movement might organise itself in such a way that it can claim: we guarantee this and this quality level, and the organic movement might add criteria to the list of conventionally used criteria.

Product quality and process quality

In the organic market, consumers expect two things.

First, the product must be produced according to the organic standards. This is process quality: the way a product is coming into existence is described and ranked bad (not according to the standards) – good (in accordance with the standards). This can be checked by a certification body. Standards can be minimal or extended and they can be altered.

Second, the product itself is expected to fulfil certain quality parameters such as no pesticide residues, low nitrate content, high vitamin C (all measurable properties), healthy, authentic (not measurable properties).

Statement:

The organic standards are exclusively focussing on process quality parameters. Product quality is mentioned but not defined and not under control (Kahl, in prep.), in spite of consumers' expectations.

Relation process quality – product quality

Just as an example: nitrogen fertilizer and nitrate content of vegetables (carrots, beetroot, lettuce, endive, spinach,....).

Nitrogen application levels in organic and conventional agriculture show a wide range, overlapping each other for a considerable part. Thus, nitrate content of vegetables can not be expected to show a difference between organic and conventional agriculture (Huber, 2007)

Exploring product quality exclusively in terms of measurable content parameters is risky: tell me your criteria and I will produce it.

You want milk high in omega-3 fatty acids? No problem, we produce this milk or we add the desired compound.

You want no residues on your tomatoes? No problem. With high vitamin C? We make it, or we add it.

You want your eggs from a farm with good animal welfare? No problem, we go for a slow chicken breed with reduced beaks to prevent picking each other.

Is that sufficient? No, because process quality requirements (implicit, explicit) are not fulfilled.

Food safety, a special aspect of food quality, is often closely related to process quality. HACCP is an important instrument to improve this aspect of food quality.

An other aspect: taste as product quality parameter.

This might be a great item: one's own experience as driving factor. Some challenges are mentioned. How to recognise tomorrow what you bought yesterday? This is a marketing question when selling on distance. It is not an item for selling direct from the farm.

Your taste is influenced by what you know and what you see. This is again a marketing item. I can sell roasted bricks and fried air!

In case of processed foodstuff: the taste is only for a very limited extend influenced by the taste of the original ingredients. Here professional experience plays an important role.

Taste is an individual criterion but also a 'crowd' criterion. I personally want a tough bread, but if we want to expand the organic bread consumption we will have to adept to the taste of the crowd: a light, airy bread. Consequence: high protein content required, so high nitrogen application on the wheat fields.

Taste and timing. It is perfectly known when to pick an apple to have the best taste. Nevertheless many apples are picked earlier (Bloksma et al, 2001, 2004) to be able to store them and have a still acceptable taste four (Eight? Eleven?) month later. 'Good quality' for direct consumption is different from 'good quality' for storing and selling later.

Other quality criteria.

Conventional agriculture is full of process quality criteria but we don't recognise them. Allowed sprayings, allowed drugs for animals, allowed levels of fertilizer, They don't serve as quality parameter because they cover the whole country or all EU countries. They can start being quality parameters in case of international trade.

The organic movement might introduce other and new quality criteria.

Process criteria: authenticity, regionallity, embedded in landscape, natural,

Product criteria: coherence (Bloksma et al, 2007). Not individual substances but their coherence as criterion. So far, this is conceptual and needs further development and validation, both of concept and the measurements. This concept integrates process quality (balanced growth and development) into product quality.

Human consumption criterion: is this foodstuff satisfying? Do you need two or five slices of bread before you are fine, and what about two hours later? Can this 'satisfaction factor' be measured apart from experience? Does is have a relation with coherence.

Human health as criterion. Very challenging and very complex. What is health, and what makes you healthy: food compounds, food as a whole, menu, lifestyle?

Development of the organic sector: quality and quantity of the sector itself.

Real, expected or suggested quality is a driving but very diverse factor in consumers decisions, so something must be done.

Clear product quality criteria (for any food, not organic exclusively) and minimum levels (for certified organic products) are to be settled. Once done so, conventional agriculture might be moving towards fulfilling these criteria too. Setting of these quality criteria and their minimum levels for organic products might reduce the growth of the organic sector.


Process quality criteria might be added (for processed food for example) or made more strict (in case of agronomic process criteria directly correlated to desired product criteria) in order to position organic produce in the conventional surroundings.

References

Bloksma, J., Northolt, M., Huber, M., Burgt, G.J. van der, and Vijver, L. van de (2007). A new food quality concept based on life processes. In: Cooper, J., Niggli, U. and Leifert, C. (eds.). Handbook of organic food safety and quality. WPL, Cambridge, England.


Huber, M. (ed.)(2007). Organic, More Healthy? A search for biomarkers of potential health effects induced by organic products, investigated in a chicken model. Louis Bolk Instituut, Driebergen, Netherlands, 338 p.

Kahl, J. (in prep.) Food quality research, an organic approach.



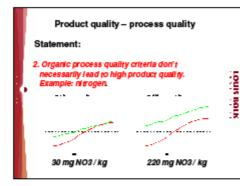


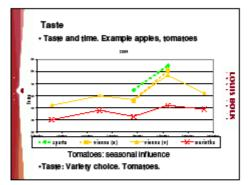
imposed preferences.



1

LOUIS BOLK





Taste

- Taste and time. Example apples, tomatoes
- Taste and variety choice
- Good taste is not enough. Good taste must have a 'face'. Examples Tasty Tom, Wild Wonders.

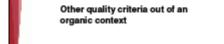
NDOT

BOLK

.

Ľ

- Taste is context-dependant. Experience, packaging, circumstances, knowledge (Bob Cramwinkel)
- Individual and collective preferences.
 Example bread. (Bart Timmermans)
- Taste 'of the field' is minimal in processed foodstuff



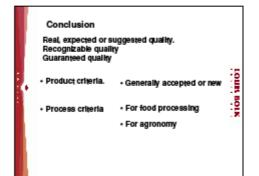
- Authentic, landscape, local, natural, social, fair, Tripple P, Fair Trade, Regional products, Nature conservation, ...
- Coherence. Link between process and product quality

TOURS

BOLK

NTOB

- Satisfying. I want more / I'm fine, thanks.
 Slow food.
- Healthy. Food compounds, food as a whole, menu, lifestyle.



This workshop

- Plant: Process > product quality Bart Timmermans, Ewa Remblaikowska, Soren Husted.
- Plant: health aspects. Charlotte Lauridsen
- Methodology: comparison conventional <-> bio
 Lucy van de Vijver
- Sensory analysis. Bob Cramwinkel
- Animai: Process -> product quality.
 Ewa Remblaikowska, Havard Steinshamm, Johanna Probst, Jan de Wit
- Health. Machteld Huber Thanks you for your attention

2 Fusarium in wheat

Bart Timmermans and Geert-Jan van der Burgt Louis Bolk Institute, Hoofdstraat 24, NL-3972 LA Driebergen, The Netherlands E-Mail: b.timmermans@louisbolk.nl, g.vanderburgt@louisbolk.nl

Introduction

Several Fusarium species are creating quality problems in wheat cultivation (Fusarium Head Blight FHB). Seeds infected with Fusarium have a lower 1000 grain weight and will cause a less dense plant stand due to seedling blight, thus reducing the quality for use as seeding material. Fusarium on wheat can produce a variety of mycotoxins, of which deoxynivalenol (DON) is perhaps the most famous (Parry et al., 1995). If present in food or feed, DON can result in serious health problems (D'Mello et al. 1999; Peraica et al. 1999). In certain years, the availability of uninfected seeds may be limited due to the widespread nature of FHB epidemics (Jones, 1999). In the Netherlands on average once every two years organic wheat seed production is affected by FHB (Osman, et al., 2004).

Within the QLIF project research has been done into two directions:

Do commercially available spring wheat cultivars differ in their tolerance to seedling blight in vivo and if so, can these differences be linked to the initial development of the cultivars? (Timmerman et al, paper submitted January 2009 to European Journal of Plant Pathology)

Is there an influence of fertility management strategies on reducing fusarium infestation?

The latter item will be presented and discussed below.

Method and Materials

In 2006 and 2007 (replicates in time) a field trial was done on two locations. On one location with light clayish soil two management strategies were tested (compost (C) and Slurry (S)), on the other location with heavy clay only one strategy (Farm Yard Manure (F)) was tested. Within these three systems (no replicates except years), a top dressing of nitrogen fertilizer was applied in four replicates short before flowering with two types of fertilizer (Pellets and Molasse) and three nitrogen levels as shown in the table 1, with the highest nitrogen level applied in two charges with two weeks in between:

Pellets (kg N ha-1)	Molasse (kg N ha-1)	
0	0	
65	108	
65 + 40	108 + 67	

Yield of grain and straw was recorded as was nitrogen content of grain (Grain-N)and straw (Straw-N). Furthermore a blotter test was done on the seeds to measure the quality for seeding purpose, and the amount of mycotoxines was measured. Also the presence of Fusarium species was tested by means of the TaqMan-PCR (Waalwijk et al., 2004).

The nitrogen level in the soil during the season was measured a few times and the nitrogen dynamics were modelled with the NDICEA model (Van der Burgt et al, 2006). From this modelling the amount of plant available nitrogen (PAN, absolute and relative to zero-nitrogen application) was obtained.

Results

The model performance, judged by RMSE (Wallach and Goffinet, 1989), is given in table 2.

Year	2006			2007		
Strategy	S	С	F	S	С	F
RMSE	20,3	14,5	7,3	13,5	26,7	29,8
Judgement	Reasonable	Good	Good	Good	Weak	Weak

Tabel 2. RMSE (Average per Strategy) of inorganic nitrogen, simulated versus measured.

In both years and all three strategies there was a significant relation between PAN at one side and Grain-N and Straw-N at the other side. In table 3 is given the percentage of variance of Grain-N and Straw-N which is explained by the parameter PAN.

In table 4 is given the percentages of variance of DON and TRR (Total root rot; on of the parameters from the Blotter test) which is explained by the parameters PAN, Grain-N and Straw-N.

Table 3. Percentage of explained variance of Grain-N and Straw-N by parameter PAN

Year	2006				2007			
Strategy	CS		F		CS		F	
explained variable	Grain-N	Straw-N	Grain-N	Straw-N	Grain-N	Straw-N	Grain-N	Straw-N
PAN	80	42	90	54	57	39	84	54

Tabel 4. Percentage of explained variance of DON and TRR by parameters PAN, Grain-N and Straw-N

Year	2006			• •	2007			
Strategy	CS		F		CS		F	
explained variable	DON	TRR	DON	TRR	DON	TRR	DON	TRR
PAN	24		28	28	16	21		
Grain-N	22		30	44		16		21
Straw-N	23							

Discussion

For judgement of the model performance an arbitrary, praxis-oriented maximum RMSE of 20 kg N ha⁻¹ is suggested (Van der Burgt et al, 2006). The 2006 model performance is good (table 1; C and F) and almost good (S); the performance in 2007 was weaker. The effect of a long period of drought after sowing in 2007 is probably not modelled correctly. However, the 2007 S model performance was good. The parameter Plant Available Nitrogen

(PAN), derived from the model, was used for further correlation with quality parameters. With a less adequate model performance, the derived parameter might also be less adequate.

There is a strong relation between PAN and nitrogen in the plant (table 2; Grain-N and Straw-N). In 2007 the percentage explained variance is lower than in 2006, which might be the result of the weaker model performance. Grain-N is to a higher degree explained by PAN than Straw-N, due to the late additional fertilizer application (around flowering). Overall we conclude that the plant N-content and mainly the grain N-content indeed expresses the differences in available N.

Significant correlations between soil nitrogen (PAN) and plant nitrogen (Grain-N, Straw-N) at one side and the quality parameters DON and TRR at the other side are present, but they are not strong and not consistent over the years and the strategies.

Overall nitrogen availability in 2006, C and S, was very high and there was no response to nitrogen application in grain yield and straw yield. Nevertheless there was a significant relation between applied nitrogen levels and DON. In only two situations (2006; C, S) straw-N was significantly related to DON whereas grain-N was in seven situations related to DON or TRR. Straw dry matter yield was significantly increased by nitrogen application in 2006 (F) and 2007 (S, C, F) (data not given), but is less significant than Grain-N in explaining DON and RTT. This all supports the idea that it is (at least partly) Grain-N and not microclimate influenced by straw quantity, that causes an increase in FHB when nitrogen levels are increased. Nevertheless, there must be other co-factors besides grain-N to explain the DON and RTT parameters. Location might be a co-factor: the Fusarium species composition on location F was different from location C/S (data not given).

Grain protein content is an important quality criteria for bakeries. In this experiment protein content was influenced by additional fertilizer much more than DON or RTT. For farmers it makes no sense to reduce plant available nitrogen levels in order to reduce DON or RTT. Presence of Fusarium and FHB is mainly a year-effect beyond farmer's influence, and reducing the yield to minimize effects of Fusarium presence is no option because its effect is very limited and other unknown parameters play a role to.

Acknowledgement

The authors gratefully acknowledge funding from the European Community financial participation under the Sixth Framework Programme for Research, Technological Development and Demonstration Activities, for the Integrated Project QUALITYLOWINPUTFOOD, FP6-FOOD-CT-2003- 506358.

References

D'Mello, J. P. F., Placinta, C. M., & Macdonald, A. M. C. (1999). Fusarium mycotoxins: a review of global implications for animal health, welfare and productivity. Animal Feed Science and Technology 80, 183205.

Jones, R. K. (1999). Seedling blight development and control in spring wheat damaged by Fusarium gramenearum group 2. Plant disease 83, 10131018.

Osman, A., Groot, S., Köhl, J., Kamp, L., & Bremer, E. (2004). Seed treatments against Fusarium in organic spring wheat. In E. Lammerts van Bueren, R. Ranganathan, & M. Sorensen (Eds.), The first world conference on organic seed: challenges and opportunities for organic agriculture and the seed industry (pp. 133137). International Federation of Organic Agriculture Movements (IFOAM), Bonn.


Parry, D. W., Jenkinson, P., & McLeod, L. (1995). Fusarium ear blight (scab) in small grain cereals: a review. Plant Pathology 44, 207–238.

Peraica, M., Radić, B., Lucić, A., & Pavlović, M. (1999). Toxic effects if mycotoxins in humans. Bulletin of the World Health Organization 77, 754766.


Waalwijk, C., van der Heide, R., de Vries, I., van der Lee, T., Schoen, C., Costrel-de Corainville, G., Häuser-Hahn, I., Kastelein, P., Köhl, J., Lonnet, P., Demarquet, T., & Kema, G. (2004). Quantitative detection of Fusarium species in wheat using TaqMan. European Journal of Plan Pathology 110, 481494.

Van der Burgt, G.J.H.M., Oomen G.J.M., Habets A.S.J. & Rossing W.A.H. (2006). The NDICEA model, a tool to improve nitrogen use efficiency in cropping systems. Nutrient Cycling in Agroecosystems 74: 275-294.

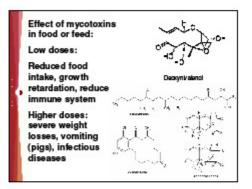
Presentation









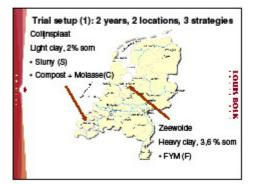


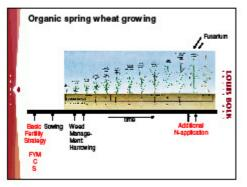






















Statistics: Sites C+S and F separately (due to possible different *Fusarium* species)

TOTIN NUMBER

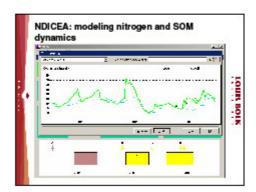
Fertility-regimes:


-different manure applications

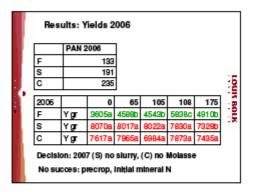
-4-5 N-min measurements

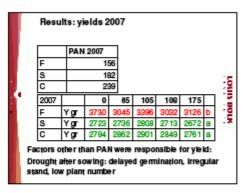
-calculations of PAN using the NDICEA model

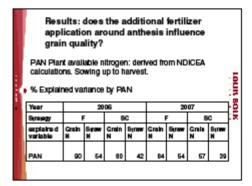


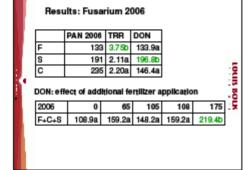


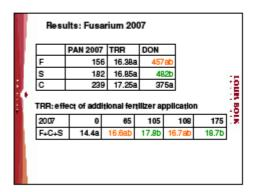





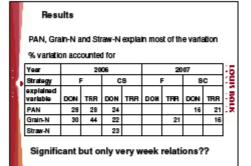


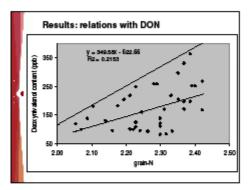










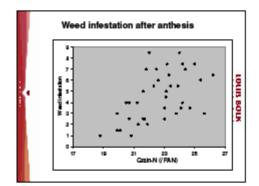


So there are relations with grain N and DON

In 2007 we had a heavy weed pressure in the Cand Ssite

TOUK BOLK

We tried to quantify the weed infestation in the plots...



Conclusions: fertility and Fusarium..... N-level indeed influences Fusarium (TRR, DON)

always direction: >grain-N gives >TRR/DON, but other factors play a role

- Mechanism: microclimate or plant physiology? 2006, S/C: not microclimate or crop canopy structure: no yield differences (grain, straw), but significant differences in Grain-N and DON

Conclusions

Year and location are dominant factors

Impacts on yield and grain N are more important than impact on TRR / DON:

VIOR SINCE DON: maximum allowed level not often reached: peaks are leveled out by mixing several charges

Therefore: no consequences for agronomic practice: effects are small and do not pay for the farmers

Acknowledgement

The authors gratefully acknowledge funding from the European Community financial participation under the Stath Framework Programme for Research, Technological Development and Demonstration Activities, for the integrated Project QUALITYLOW INPUTFCOD, FP6-FOOD-CT-2009-506358.

Thank you for your attention

3 Methodological aspects of the comparison between organic and conventional products

Lucy van de Vijver, PhD

Louis Bolk Institute, Hoofdstraat 24, NL-3972 LA Driebergen, The Netherlands E-Mail:I.vandevijver@louisbolk.nl

In recent years more and more papers are published in which the nutritional value of organically produced foods and conventionally (or non-organically) produced foods are being compared. Since the first reviews about 10 years ago (Woese, 1997; Worthington, 2001, Heaton, 2001), the discussion on the methodology of comparison studies started. Heaton was the first to introduce criteria for the validation of the papers he reviewed. His most important criteria were that the organic products should be from certified organic origin and that the foods compared should have been produced according to agricultural practice common to the system in which it was grown – so in other words, the production should be typical to its system.

Design of a study

Different study types are available to perform a comparison study, all having their specific pro's and con's. *Field trials*: organically and non-organically cultivated crops grown in close proximity under controlled conditions. *Farm surveys*: crops are obtained from organic and non-organic farms, paired for location, climate and soil type. *Market of "shopping basket" surveys*: organically and non-organically produced samples are obtained from retailers, as they are available to consumers

A field trial on an experimental farm is the best way for optimal control of agricultural practice. However, due to logistics, accessibility and finances this study type is not commonly used. Farm surveys performed on existing neighbouring farms with good agricultural practice (best-practice) is a good alternative. If agricultural practices are not controllable, it is important to collect the information and report it (for instance manure use and pre-crops). In studies more interested in the nutritional value of the food at the point of the consumer, a market basket approach may be chosen. To have an idea about the average nutrient availability for the consumer it is necessary to have representative samples (relatively high numbers are needed), sampled at different locations (geographically, supermarket and specialist stores). This type of study is not suitable to compare the agricultural practice as such, because no information on the background of the products is available.

Several aspects need consideration when designing your study, and depending on the goal of your study it might be necessary to minimize its effects. Important aspects are: soil type, climatic conditions and agriculture management practices (manure use, variety, pre-crops). Further it is important to consider which food quality or food safety aspects will be measured. Choose the appropriate product and the appropriate chemical analytical method.

Report


Clearly describe the method used and give a foundation for the choices made. For instance within the scientific community discussions are going on whether or not the same varieties need to be used. Because variety choice is also an important system difference and not all varieties perform well in both organic and non-organic systems one


group of scientist claims that varieties may differ because varieties best suitable for the system need to be used. Other scientist say that a comparison only can be made with the same varieties. Describe your choice of variety and explain why this choice was made.

Conclusion

Different study designs give answers to different questions, therefore not one best method can be given. Irrespective of the chosen design, choices need to be made with respect to aspects influencing nutritional quality of the food.

Presentation











Sentection Inputions

ģ


1

Reviews of comparison studies 2008 Benbrook et al. Report of the Organic Cavity → 97 peer reviewed articles - from 1980-2007









4 Quality of organically produced plant products

Ewa Rembiałkowska

Warsaw Agricultural University, Faculty of Human Nutrition and Consumer Sciences, Organic Foodstuffs Division, Nowoursynowska 159 C, 02 – 776 Warszawa, Poland

During the last decade, consumers' trust in food quality has drastically decreased, mainly because of the growing ecological awareness and several food scandals like BSE, dioxins and bacterial contamination. It has been found that intensive conventional agriculture could introduce contaminants into the food chain. Consumers have started to look for safer and better controlled foods, produced in more environmentally friendly, authentic and local systems. Organically produced foods are widely believed to satisfy the above demands, leading to lower environmental impacts and higher nutritive values. So far, studies have partly confirmed this opinion.

Organic crops contain less nitrates, nitrites and pesticides residues than do conventional ones. There is no clear difference in the content of heavy metals between organic and conventional crops.

Organic plant products contain as a rule more dry matter, vitamin C and carotenoids, more phenolic compounds, more exogenous indispensable amino acids and more reducing and total sugars. Organic plant products contain also statistically more iron, magnesium and phosphorus.

Organic plant products have usually better sensory quality – they have more distinct smell and taste and they are sweeter and more compact because of higher dry matter content. Preference for organic products is typical not only for humans but also for animals like rats, rabbits and hens. This phenomenon was observed also in such cases in which – according to chemical analyses - both organic and conventional fodder satisfied physiological needs of tested animals.

Vegetables, potatoes and fruits from organic production show better storage quality during winter keeping – clearly fewer mass decrements, caused by transpiration, decay, and decomposition processes. The possible reason is connected with the higher content of dry matter, minerals and total sugars. It brings not only nutritive but also economic profits; in conventional system high yields are produced but big storage decrements undermine economic sense of this production.

The lower content of nitrates and higher content of phenolic compounds and vitamin C in organic crops have a special importance for health. The nitrates are easily converted in our digestive tract into the poisoning nitrites, which are the precursors of the carcinogenic nitrosamines. This process is hampered by vitamin C, and carcinogenesis is retarded by phenolic compounds. Therefore the organic vegetables can play an important role in anti – cancer prevention.

However, there are also some negatives: plants cultivated in organic system as a rule have 20 % lower yield than conventionally produced crops.

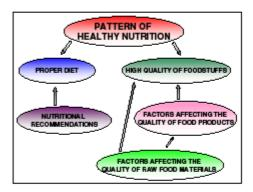
Several important problems need to be investigated in the coming years: environmental, bacterial and fungal contamination of the organic crops, and the most essential problem - the impact of the organic food consumption on animal and human health.

Presentation



Factors influencing human health

- in 54% lifestyle, psychological status, people behaviour, in that nutrition pattern
- in 21 % environmental conditions, and food quality is connected with it
- in 15 % genetic background
- in 10 % medical service activity
- According to American Centre of Diseases Control (1996)





		HEALTH INPAC	15	International Contraction
and the second second	Decen	11111241	TARGET AND A DESCRIPTION OF THE OWNER OWNER OF THE OWNER	100 million (1997)
B.as.	000000000000000000000000000000000000000			100 C
And Property lies	10000000		12 BUT LAW TO BULL	
18.3	- CALCORD	bebrigt i see Australia and		14
	The second	Transports had private	manute i bientien u	
		In motion	APPRICATE AND ADDRESS TO	
	10000	COMPANY OF TAXABLE PARTY.	STATUTE FOR THE STATUTE OF THE STATU	
		and the second second	antigation in the gain lagest	
	ärenh jä 4	Mail Insighting	and the second second	
	STRUCTLE STRUCTLE	Auf all an an and a strengt	article galaxies	
	INDEX DID	Auf des jeht aber beiten	seator.	
	Contain con	Personal Automatical State	angen seren dy dray de	
dinicity.		Contraction of state of state		Terration .
No. of Lot, House, No.	and the second s	Company and in the	ang ang sa	
	STREET BOR	Manager and a setting Defendering a finger	sette.	
		and compared and its		
	THE PARTY OF	- Caral		
	POLICY DA	the second		
			where manifesters	
	10000	Belleten getherte		
	74.000	Long and	relident.	



- Organic agriculture excludes the use of synthetic fertilisers, pesticides, plant growth regulators
- Only natural organic fertilizers (compost, manure), green manures and biological crop protection methods are allowed
- Animal production excludes the use of antibiotics, hormones and GMOs
- Food processing protects nutritional quality, excludes synthetic food additives (preservatives, synthetic colour additives etc.)



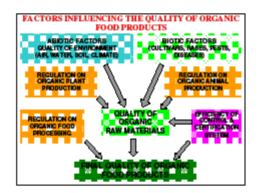
ORGANIC FARMING IN EU LEGISLATION



The basic law on organic farming and processing, applying in the UE is Regulation EEC No 2002/91 of 24 June 1991 on organic production of agricultural products and idications referring thereto on agricultural products and foodstuffs.

In August 1999 rules on production, labeling and inspection of the most relevant animal species (cattle, sheep, goats, horses and positry) were also agreed. Regulation (EC) No 1990/1999 of 10 July 1999. This agreement covers such spuse as foodstuffs, disease provention and view runny treatments, animal wefare, husbandry practices and the management of manure.

From 1 January 2009 Council Regulation (EC) No 834/2007 of 28 June 2007 on organic production and labeling of organic products and repealing Regulation (EEC) No 2002/97 will be in









The loss of trust to conventional food produced on a massive scale



OTHER MOTIVATIONS

- A strong conviction that organic food is safe for health
- The taste of organic food
- Care for natural environment
- · Observance of animal welfare

na, Galowska 2003)

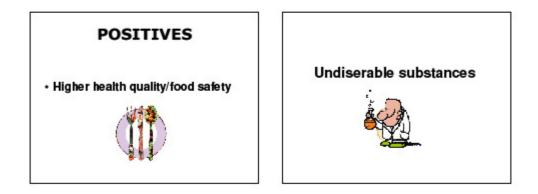


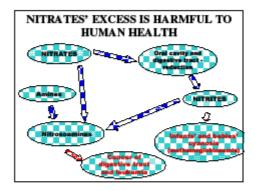
PROFILE OF ORGANIC CONSUMER

- Well-educated,
- relatively young people Inhabitants of big cities
- Women with children
- Alergic patients
- Chronically ill people
- Vegetarians





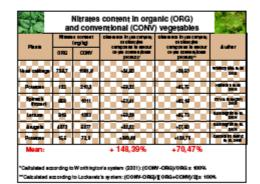


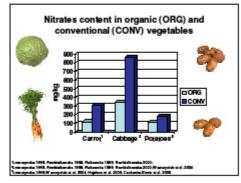



Maximum levels for nitrates in foodstuffs (Aca. commission Regulation(Eq)No 19972009							
Foodstuffs	Maximum levels (I	mg NO₂/kg)					
Fresk spinsch (Spinscle olenose)	Have sted 1. 10 to 21.02	3000					
	Have sted 1.04 to 90.09	2500					
Preserved, deep trozen or frozen spinach		2000					
Fresh leituce (Lecture aufre L) (protected and open-grown)	Harvesled 1.10 to 21.02: Lettuce grows under cover Lettuce grown in the open air	4500 4000					
	Harvesled 1.04 to 20.00: Lettuce grows under cover Lettuce grows is the open sit	3500 2500					
loete ry-type le thuse	Lettuce grows under cover Lettuce grows is the open air	2500 2000					
Processed cessal-based to cds and baby foods for intents and young children		200					

	Nitrates content in organic (ORG) and conventional (CONV) vegetables					
Plants H	Nitable cont	ieni (ngiligi)	planares in parenyes, proinsche componie in	pine e co in per canyon, or pine des comports in	Autor	
	ORG	CONV	come rejonas pecetas;	care set para boa az'		
Dettort	1811	5000	+63,77	-dic Pi	Economica di S 1983	
Leek	270	430	-M,M	-34,00	Reserves of	
Paulty	234	292	+43,63	+46,30	Low spins 199	
Carnot	168	282	+80,34	H2 19	Low spins, 20	
Reasons.	145	289	+80,80	+82,89	Low spins 198	
Destates	982	2255	+101,96	+4282	Longophie 184	
Cablage	107	909	+631,53	+146,98	Low spins 191	
Carrot	62,2	289,7	+301,72	4130,27	Foreitellare des	
Head call large	MA,0	967,8	-18,7	-498	Foreitailer de	
Cablage	89	642	40,0	+135,18	Parlaments 198	
Red celtinge	179	663	+35,38	-116,08	Parlameter 1988	
Carnot	182	44	+311,98	40,53	Failurates 198	
Pumby	110	291	+239,45	-109,46	Parlameter 198	


	NI and	e			
Plants	Nitaalee content (regita) ORG 00MV		chemanica la ves coerangi compositi a caroer ever comanication ever comanication	chemistra la sur complet composition de composition composition de composition composition de composition	Anthor
	UHU	000	press y	instancia.	
Pointer	98	- 228	+191,31	नाम	PERCENCIPAL STATE
Garnt	155	- 58	-71,8H	40,71	78 BOBLORIA 2988
Cathap	344	63	-121,85	-44,10	re molescense 2000
Descel	1943	2217	-46,06	-0,0	PE INCIDE CORRES
Pointee	187,8	301,1	+18,65	-18,05	W 10 13 18 19 18. 2146
Caleg	4898	881	+04,98	-01,54	WINDOWSKIE C
Chinese barret	663 1	1167	- 44.8	.#U75	war 1965 51 K.







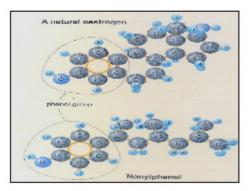


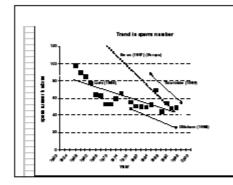



Complex Mixtures

- The average person's body carries a mixture of several hundred synthetic chemicals
- None of these could have been there before recent times - they are completely novel
- We have now ay of characterising the toxicology of this mixture
- The highest dose is received early in life the most vulnerable period for damage

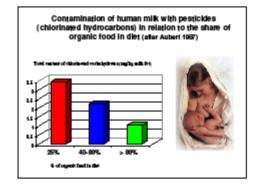


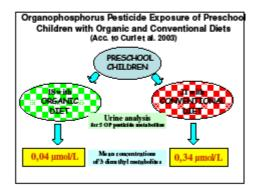


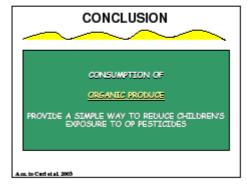


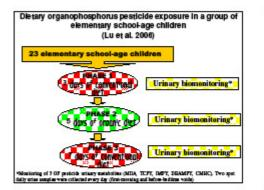


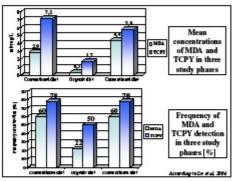
		Cryania Investing	in ingra ind Forming	Conversion diferentes
	Country	K sample : with with	K samples with residues	Ki sample s with residues
	USA ⁴ 1960-2002	23	47	73
	Delgium ²	12	No dega	40
9	weden 2002-2009 ²	3	11	44
	Poland 2004 ⁴	0	60	44
	Poland 2005 ⁶	7	47	28
	Poland 2008	5	48	21
















- 'n angewer ground staat aan al groon gevoerlikelin. Die tem gevoerlikeling gaar wat konstelle familie al geboet gaarande al wil ge
- activated adjustion ad and divisioning
- The CN balance there is a special and total care of the special devices balance there special as strained and all the web campa is web: further carting is not as increasing Phant and Arrivant 2004

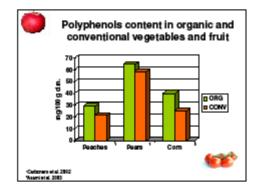
				content in I vegetable	organic es and fruit	1
	alass das	-	-	sina ana in Incana in Cechacite	a harmana in yar compayor compayor	
	N.CO. CO.		CONV	is encorrect an erganic promaty	este poero la rescer ce pa-	Alighter
Apples	Palypharaia	4,60	3,90	+19,59	-17, 10	Weitelet al. 200
Reach	Petypherals	38,7	19.0	+34,22	-18,07	Cabceato ard
Reach	Pelypherals Ingeliants additives	29	1,3	+38,15	-16,12	Carbo naro etal 3082
Pear	Payphornia	495	492	+2,70	-2,81	Cabcearo ard Motion 200
her	Pelyphenele Ing al cash and they find	M,6	6Q.4	+10,45	-0,90	Carbonan et al 2082
Manianterrise	Petrolectel	880	480	+60,80	-4.8	å sami et al. 290
Care (Instarr)	Pelypherals log/00gia.i		25	+42,00	-42.5	A sami ot al. 200
Searcherthe (Troped)	Pelyphera is ing/ Higher	290	200	+10,07	-15,35	å sami et al. 200

				ontent in org vegetables i		
Planta sicanje sucijera	COMPA			a hara ana in yra Dogary os Dhacaire	cheranas is jas coejes, se sidencies	
	aicestre Buchjerce	C#3	0 3 87	composing in anter organic precise	competence in competence (an cognitic promine y*	AAQUOT
recent		18,6	12,5	+8,00	47,00	vange a s
	Poly Internal ing And	16,2	11,6	-10,17	+87,73	vanačielje in se
A gpe (size	FOR THE COLD IN STR	987,5	364,8	-01,0	+38,41	PROMICING LAPERS
Alibe uponte	Pagina and Ing til gain.)	7124	864, B	47,88	+10,97	PROFESSION LAPERS
TOTALO	Panceolos Ingelgeneticity Ing	0,63	ŝ	47, B	+69,44	re-actioners 6(11.000
T ID BH	r street	1,91	673	40,00	+60,98	re-actinuses egas acc
A JECHN	Panosoica Ingli Hydad	2,75	2,97	468	+16,68	weizere jas s

Polyphenois content in organic and conventional vegetables
and fruit

Planta		0.000		a hanan sa la yan sa yanya sa		
	ninocyles autogenera	ORG	cow	ciniquia comporta la anos ros-po argunic promop	sicilicyine compensation capania capania prifato y	åstbor
Redpepper	Firve solds begi Hit gin.)	23,21	14	48,8	+92,98	Harmonia (B. 3
Onles	Flave solds Ingressed (1995 g	96, IT	щн	+12,80	+11,85	HENEYSIN 2.30 Martinia 20 3400
Sinwiteries	Generatin Legitikyted	472	6,85	+4,94	+4,63	Area in the local
Sinwiteries	Kare lact lagt Hy Lad	4,65	0,7M	-11,73	42,67	Area in the local
A pates	Anthonyana Ing High	9,18	22	4017,70	+122,74	MINITO REAL PROPERTY AND A DESCRIPTION OF A DESCRIPTION O
A pates	Anthonyana (ngitik yini)	1,85	0,972	48,75	+61,72	Marchanica ana a 1966
Onles	Anthonyana Listingian Listingian	14,81	4,97	-74,66	+64,91	HEIRTEN IN Managing an Jean
Mean:				+50%	+32.4%	

"Calculated according to Worthington's system (2001): (ORG-COMV/COMV x 100%, " Calculated according to Lockenstr's system: (ORG-COMV)(§(ORG-000W)/2] x 100%

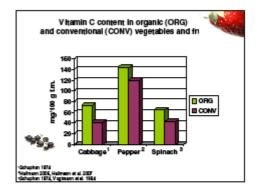


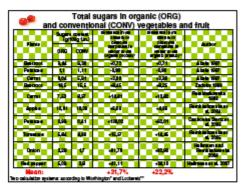
-	Caroțe	conv	entiona	ropnylicon Ivegetables		inic and
			COLORIA COLORIA COLORIA	s have any in you company by obscales	Champer is in Califying Ca alanguage	
	secayses osa cosy organic peoseta;*	boor adia. Colore picture Colore pic	A NUMBER			
CLIPO	e arcene e	21,00	1440	48	-6,70	PERCENCERS AND IN COMPANY
TOTAL DI	a arcena	1,60	9.0	18,05	84,98	MI INCOLUMNAL OF
rana pa papar	e-arcene	4,00	4.	23,99	8914	Samuel as all
rea pa per	a carcera	343	48	30,43	27,81	2007
101060	Licopen	3,30	210	40,13	-18,88	N. 2012
rea pi pier	Licopen	4,08	4=	42	-6,60	
rea pi piper	Licopen	4.0	.48	-11,88	-12,08	
rana pa pijar	Lugia	1,040		38,41	27,00	
ma pi piper	Lapia	3,0	4.0	21,16	16,10	-
in the second	caceopays	101.3	206,6	7,80	7,38	service (a. 20
Hean				+25.5	+13.8	

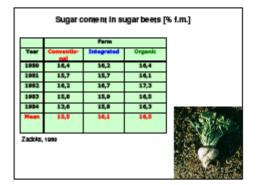
				anic (ORG) etables and	
Parti	Vit.C contact [egi10gte.]		stanes in p cospeție obscine cospona în	cite a ros is pas cospany ce cicacyine composes is	Author
	ORG	0000	revour ce (se encour ce yes		
Spinach	783	55,5	+07,40	+81,68	Voginaam et al. 1954
Spinece	68,1	29,9	477,69	+65,90	Schuphen 1974
Colory	8,1	7,8	-16,00	+10,59	Locientet al 1991
Calacy	14	11,8	-164	+17,65	Schuphen 1974
Servey cablege	73,6	81,8	-75, M	+64,99	Schupten 1974
Oddage	47,02	- M 10	-16,85	+13,99	Reat interate 200
Cablage	44,68	34,59	+08, 12	+38,19	Reak intervals. 1985
Letture	15,4	97	4278	+46,42	Schupter 171
Leek	97,8	39,1	-25,52	+34,92	Lation et al. 1992
Rotations	18,1	15,5	+1877	+15,69	Petieson 1971
Potatore	30,1	39,9	-168	+15,68	Schuphen 1974
Ratations	24,1	10,8	-68,80	+00,25	Rectorand Ricktor
Potatone	28.	22	42.0	+19.90	Renk intervite and Determine 4000

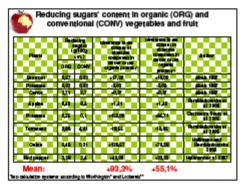
	vention	nal (CO		nic (ORG) tables and f	rul 🔍
Flants	ORG	ligtin) COMV	sicacijne com poera is carcer ce pe arganic precacij"	company or obsorption component in resource to the organic production	Anter
POINT	10,01	¢9	+62,0	12,20	LINESS PROF
Polatosa		1.91	-		101215-0 24
cam (Incard)	2,1	3,2	-04,96	-81,61	A SET OF A SECOND
Series beenst large	10,35	145	+10,81	- HLET	Note in a second
Onion	35,14	12, M	+128,90	नामः	
Taraskana	19.4	194	-98,90	-38,59	ST REAL PROPERTY IN LOSS
Tornation a	17.11	11.0	+8.5	-04.07	HEATERN 2001
Torrestore	100	12,67	+36,04		PERSONAL PROPERTY AND INC.
Red pepper	113,11	110,00	+8075	-21,0	Hanna an, 2006
HER DECKY	100,00	110.00	+10.0	नाइस	
Apples	र, वर	647	+82,91	426,220	M INCOLUMN 8 (0. 2000
CONTRACT OF CONTRACT	80,43	THE T	+11,98	11,2	ADDRESS IN A DOM
Mean:			+ 32,21	+23,9	
Two calculation exchange	acceded	io Worthing	itn" and Lookansk	<i>c</i>	

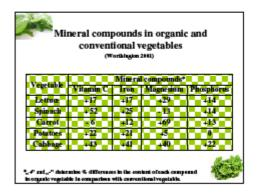
1









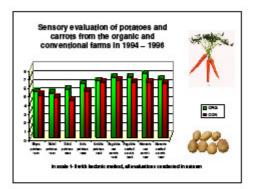


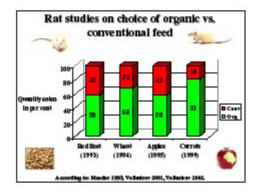






Higher come osses during				wer	20	Sec. 1
Storage losses o organic and con	~					
	G	eroje	Potstan		Various vegejables and fruit - overage	
	ORC	CON	ORC	CON	ORG	CON
Humber of studies	18	18				
Storage losses in %-of initial mass						









5 Why is the chemical composition of organic and conventional plant products different?

Søren Husted & Kristian Holst Laursen

Plant and Soil Science Laboratory, Life Science Faculty, University of Copenhagen, Thorvaldsensvej 40, DK- 1871 Frederiksberg C, Denmark E-mail: shu@life.ku.dk

The market shares for organic food products have increased dramatically during the last 10 years in Denmark (DK). The annual growth in sales increased with 25% from 2006-07 and the overall market share for organic food products is now close to 7% in DK. The most popular plant based food products are oats, carrots, wheat flour and potatoes with overall market shares equivalent to 27%, 16%, 11% and 3%.

Among organic consumers in DK, 70% indicate that the most important incentive to buy organic food products are related to a lower content of pesticide and pharmaceutical residues; 55% believe that the taste is better and 48% assume that organic products contain more health promoting substances such as vitamins and minerals.

The perception that organic plant products are better for human health than conventional grown products are typically related to the following broad classes of chemical compounds in plants: nitrogen metabolites, minerals, heavy metals, vitamins and a wide array of different dietary phytochemicals related to e.g. carcinogenesis, heart diseases and the immune system.

In the scientific literature there is currently a strong line of evidence, build up during the last decade, supporting that organic plant products contain significantly less pesticide residues than conventional plant products. However, when it comes to most nitrogen metabolites (nitrite, nitrate, nitrosamines and essential amino acids); minerals (e.g. Mg, Fe, Zn, Se); heavy metals (e.g. Cd, Hg, Pb); vitamins (C, E, D) and not least the health promoting phytochemicals, the picture is blurred and often contradictory. Thus, there is an urgent need to develop and test theories, which can explain differences between organic and conventional systems in a scientific context, not least in relation to plant nutrition and basic plant metabolism.

In most studies there is hardly any attempt to understand and interpret differences between systems for selected plant metabolites based on knowledge to the fundamental biochemical pathways. This is a serious problem, preventing a scientifically based understanding of agricultural systems at the plant metabolome and ionome levels. In addition, it is very important to include human intervention studies in order to document that the differences found between cultivation systems are of any significant relevance to human health. It is important to note that differences in metabolite concentrations observed between agricultural systems, often are smaller than the typical genotypic differences or the differences induced by physiological plant age (e.g. harvest time) or differences caused by climatic fluctuations etc. Thus, it is of prime importance to document that the observed concentration differences in metabolites also translates into an increased retention in the body and influence human health markers significantly when complete diets are consumed.

In 2007 the research project "Content, Bioavailability and Health Effects of Trace Elements and Bioactive Components in Organic and Conventional Agricultural Systems" (OrgTrace) was initiated in order to improve the scientific basis for assessing the health effects of organic and conventional agricultural systems. The main objective of OrgTrace is to study the impact of different agricultural management practises, relevant for organic farming, on the ability of cereal and vegetable crops to absorb trace elements from the soil and to synthesise selected bioactive compounds with health promoting effects. Based on the nine different plant products produced in OrgTrace, diets are composed and the bioavailability of health promoting substances are analysed in a human intervention study and, moreover, various health effects such as immune system responses are studied using rats as a model. The plant products are produced in four different geographical locations enabling us to analyse if differences between systems are consistent even on different soil types and microclimatic conditions. OrgTrace is one of the first studies, which follows selected bioactive compounds all the way from the plant and soil system to absorption in the human body. The first results from OrgTrace are expected ultimo 2009, when complete results from two consecutive growing seasons are available.

In this oral presentation, the OrgTrace project will be presented and a number of plant science based key-theories, to explain differences between agricultural systems, will be discussed.

OrgTrace (http://www.orgtrace.elr.dk/uk)

6 Bioavailability of nutrients and health promoting substances in organically plant products investigated in an animal model

Charlotte Lauridsen

Institute of Animal Health, Welfare and Nutrition, Faculty of Agricultural Sciences, Aarhus University, Denmark E-mail: charlotte.lauridsen@agrsci.dk

Quality and safety of food are important issues, which receive ever-increasing attention in the general public. Many consumers believe that organic foods are of better quality, healthier and more nutritious than food produced using conventional methods. However, according to a Danish knowledge-synthesis reviewing the existing literature (O'Doherty Jensen et al. 2001), there is no evidence, which in an incontestable way support or refute such perceptions. A large number of studies have addressed the question "whether organic food is more beneficial for health than conventional one" and most of these studies have measured the content of well-known vitamins and minerals in plant food of more or less controlled origin and conclude that there are relatively small but often significant differences. However, it is not yet possible to extrapolate from compositional differences in the food to possible effects on health. In a recent published study the effect of 3 different farming systems (1) low input of fertilizer without pesticides (LIminusP), (2) low input of fertilizer and high input of pesticides (LIplusP), (3) and high input of fertilizers and high input of pesticides (HIplusP) was investigated in three different experiments addressing the following issues:

- Nutrient bioavailability
- Food preference test
- · Identification of health related biomarkers

The experiments were performed on rats (inbreed or outbreed), which were provided either single ingredients (apple, carrot, kale, pea, and potato) prepared for human consumption or complete diets composed of these ingredients, rapeseed oil, dl-methionine, calcium carbonate, salt and vitamin/mineral mixture. The experiment regarding nutrient bioavailability showed that growing year but not cultivation system influenced the protein quality and energy value of the vegetables and fruit (Jørgensen et al., 2008). With regard to trace element bioavailability, the experiment study furthermore did not support the belief that organically grown foodstuffs generally contain more major and trace elements than conventionally grown foodstuffs, nor that there appeared to be an effect on the bioavailability of major and trace minerals in rats (Kristensen et al., 2008). The food preference test showed that the majority of the experimental rats showed individual preference for the diets, and that an interesting interaction between diet choice and mothers diet appeared (Yong etal., 2005). Based on the third experiment it was concluded that differences in some health-related biomarkers (concentration of α -tocopherol and IgG, daytime activity, volume of adipose tissue, liver metabolic function and liver peroxidation), which, in future studies on this topic should be assessed with respect to health implications (Lauridsen et al., 2008).

Overall, our studies concluded that it is of outmost importance that future investigations on the effect of organic food in relation to human health and well-being should be based on well-defined and controlled food produce system with replications. Thus, in an ongoing project "OrgTrace" ("Content, bioavailability and health effects of trace elements and bioactive componenets of food products cultivated in organic agricultural systems") funded partly by the International Centre for Research in Organic Food Systems (http://www.darcof.dk/) we are investigating the effects of organically cultivated foods, obtained from different locations and during two harvest years, on health and well-being after long-term consumption using the rat as a model, with special emphasis on the immune responses.

References

Jørgensen, H., Brandt, K., and Lauridsen, C. 2008. Year rather than farming system influenced protein utilisation and energy value of vegetables when measured in a rat model. Nutr. Res. 28, 866-878.

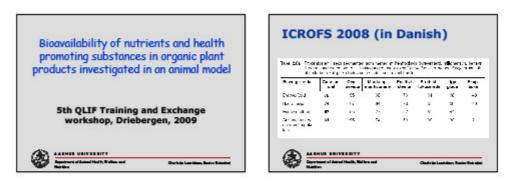
Kristensen, M., Østergaard, L.F., Halekoh, U., Jørgensen, H., Lauridsen, C., Brandt, K., and Bügel, S. 2008. Effect of plant cultivation methods on content of major and trace elements in foodstuffs and retention in rats. J. Sci. Food Agric. 88, 2161-2172.


Lauridsen, C, Yong, C., Halekoh, U., Bügel, S. H., Brandt, K., Christensen, L.P., and Jørgensen, H. 2008. Rats show differences in some biomarkers of health when eating diets based on ingredients produced with three different cultivation strategies. J. Sci. Food Agric. 88, 720-732.

O'Doherty Jensen, K., Larsen, H.N., Mølgaard, J.P., Andersen, J.O., Tingstad, A., Marckmann, P. and Astrup, A. 2001. Økologiske fødevarer og menneskets sundhed. FØJO rapport nr. 14, 130 pp.


Yong, C., Halekoh, U., Jørgensen, H., and Lauridsen, C. 2005. Dependent on dietary treatments of mothers, rats showed individual preference of diets containing ingredients produced with different cultivation strategies. J. Anim. Feed. Sci., 14, 715-726.

Presentation








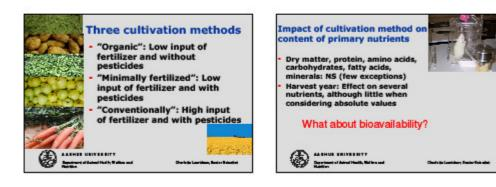




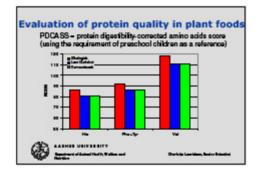

















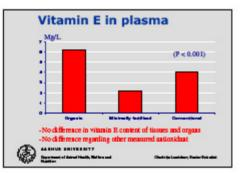


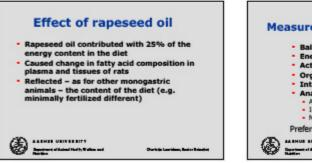



	Organically	Minimally fertilized	Conventionally
Potatoes	300,0	300,0	300,0
Carvota	\$0,0	50,0	50,0
Pess	472,4	472,4	472,4
Green kale	10,0	38,8	10,0
Appies	10,0	10,0	10,0
Rapeseed oil	130,0	130,0	130,0
DL-methionine	6,4	6,4	6,4
CaCO ₂	12,5	-	
Salt	0,7		
Vitamin/ Hineral mixture	8,0	13	8 kg.)












In vivo results

- All rats ate the feed during the entire experiment
- No changes in weight

- No clinical signs of disease
- No notable difference between diets regarding utilization and metabolism of nutrients

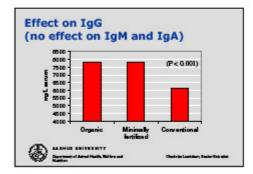
Owto


Activity and energy metabolism




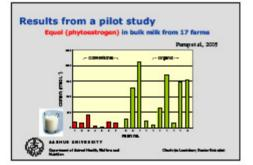




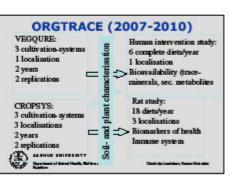

















7 Consumer perception of the sensory quality of products

Bob Cramwinckel

Centre of Taste Research, Agro Business Park 34, 6708 PW Wageningen, The Netherlands E-mail: smaak@wxs.nl

The problem is that there are no objective standards for the taste quality. The main reason is that taste is a human perception of product properties. Of course there exists general rules, such as freshness. But 'fresh' is not enough. Everyone collects emotional values during his or her live in association with products. By eating a product with positive feelings, these values are added to the product perception and becomes an essential part of the taste. So taste can be seen as a combination of the product properties and emotional values.

Eating products is a combination of filling the stomach and feeling the associations. For that reason that most of the consumers have a very limited food choice. There are about 20.000 different products available, but an average household uses only 1%. So, it is more common to use the same products again and again than looking for new, unknown products.

In order to improve the taste quality of organic food, it is necessary to improve the original taste and to combine it with the attractive story of the biological production.

Finding the best original taste can be done with target groups (people who love strawberries, lettuce, apples, tomatoes etc.) under strict blind conditions. The taste of biological products can then be compared with the taste of the common products.

This will be a long way. Not only the biological growing conditions influence the taste but also the genetic properties. So, beside the optimal biological growing conditions also the best genetic variants for that conditions must be found. Only the combination of a good feeling of the organic food production with a wonderful taste will convince the consumer to change their habits in buying organic food. I believe that positive associations in combination with a wonderful taste is the best stimulus for a healthy life.

Presentation

+

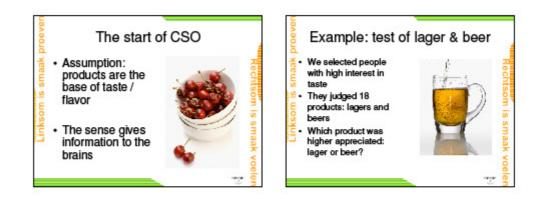













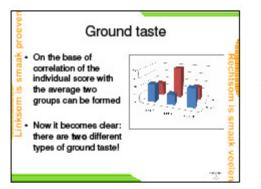










	lila	oia te	st	
	C. Maple 24.	1.Tilyis 20	1 Maple 8	-
lanka alkarika		74		-
distants and	п	N		
land a links				
Pa 4 144				
All of		76	71	-
Teste .	n	73	B 443	-
Grand Sale	38			
Telefjulgenet	7.0	74	70	
C. annuan alle slighted Julganalite	-	-	IR	



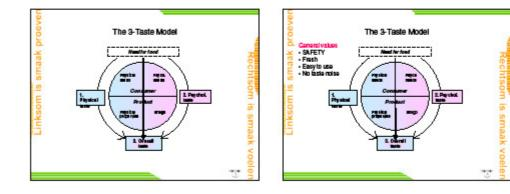


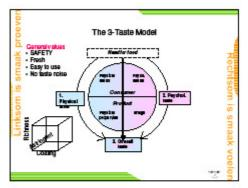


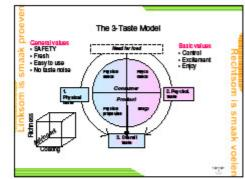


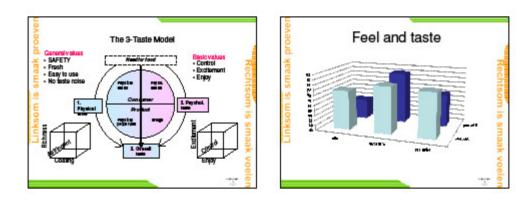


















Taste is complex broe Every person creates his own taste reality

For a taste test it is important to select people with similar taste realities: target groups.



Strategy

- Blind tastel Compare with other products in the marks For the selection of respondents: False, relact a general samp the population, ğ.
- d: regular users of the fucts in the text.
- The packaging can boost the taste: add feelings to the product as heath, fresh, easy to use, relax, biologic, natural



-





8 Quality of animal products

Ewa Rembiałkowska

Warsaw Agricultural University, Faculty of Human Nutrition and Consumer Sciences, Organic Foodstuffs Division, Nowoursynowska 159 C, 02 – 776 Warszawa, Poland

Farm animals from organic herds show less metabolic diseases like ketosis, lipidosis, arthritis, abscesses, mastitis and milk fever. The level of the somatic cells is similar in cow milk from the organic and conventional husbandry, but the level of heavy mastitis cases is significantly lower in the organic sector. A probable reason is that cows reared organically have more effective immune system, better prepared to fight against the infections. Milk and meat from organically reared animals has more profitable fatty acids profile and contains regularly more CLA (conjugated linoleic acid), which probably has an immunomodulating and anti- cancer impact on human health.

Most of the studies show that organic milk has better nutritive value than conventional milk: more vitamins as carotenoids, tocopherols, vitamin E, and B- group, more important minerals. Some studies show that coli form bacteria are more abundant in the organic than conventional milk; in the same time some dangerous bacteria (e.g. s Streptococcus aureus and S. agalactiae) are more abundant in the conventional milk.

Sensory properties of the organic milk are evaluated differently in different studies.

There are some positive attributes of meat from organic livestock production: lower content of total fat in carcasses, higher intramuscular fat content, better profile of fatty acids, higher weight of breast and thigh muscles in poultry carcasses and sirloin and ham in pork carcasses, moreover in most cases better sensory quality.


There are also some negative attributes of meat from organic livestock production:

lower total weight of carcasses (lower weight gain), higher TBARS value, faster lipid oxidation processes => inferior storage quality and lower tenderness in case of organic pork.

There are some additional negative aspects of the organic animal production. Yield of milk and meat in organic sector is about 20 % lower. It causes lower profit for the organic producer, increases the prices, and creates a barrier for many consumers to buy organic food.


More frequent parasitic afflictions in organically reared animals are typical. It can create some problems for the consumers though proper technological and culinary treatment can allow avoiding health risk. In organic production systems the animals are especially threatened by parasites because of the outdoor rearing and ban on prophylactic veterinary drugs. There remains the open question whether parasites really threat human health, because they are destroyed by cleaning and cooking treatments. However, for the consumers the presence of parasites in farm animals can be perceived negatively.

Presentation




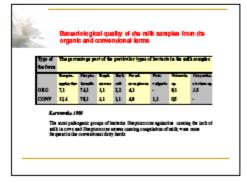
The main factors affecting composition and properties of milk are (Fennema, 1996): Smith terr.

- a. 2017 not kerek on perkelening by kerek 2 a stabilizet by ease, all development perkelen kerek o son all land modilizer. Pakkes to be a nite melatige to stab paid and comparison. Here we develop at stabilizer stabilizer we be had 100 per so the merged in a stabilizer be and any paid in the stabilizer by the data by beak. A 2017 - and all to the stabilizer stabilizer beak and an of one is well-asy to paid the basis of a 2017 - and all to the stabilizer basis.
- Margin & 2004 Kim- Sala is for manipage and physical physical statistics. However, it is difficult as equation is in a structure grader and a physical structure statistics and a structure grader and a physical structure str
- Environmental factors. • Face- the major factor effecting the factoriset of milk and expecting fat composition. • CRUME: Administration of a second to start the starts and a loss factor in the last data.
- schematics, and consign are used and even if you have and of the additional to the schematic are used at the schematic area of the schematics of the schematics and the schematics additional to the schematic and the schematics area of the schematics are used and the schematics area of the schematics are schematic and the schematics area of the schematics are used and the schematics area of the schematics are schematics are schematics are schematics are schematics are schematics are schematics and the schematic area of the schematic area of the schematics area of the schematics area of the schematics are schematics in control and area of the schematics area of the schematics area of the schematics area of the schematic in control and area of the schematics area of the schematics in the schematics of the schematic in control and area of the schematic area of the schematics area of the schematic in the schematics in the schematics in the schematics in the schematics in the schematic in the schematic in the schematics in the schematic in the



-	Pindy Sardya	11	En parten 21 DEE milierante hater 2015 reik in ing. 2014 with Ingin (A. manaran difference	Minana Di Minana Di
Corrorata 9. 490	Mittine II-CAB and 1400M Palat Level	all said	The end of legal is given a flucture. Their second places and places of a bit control of their second second second application of the second second second second second bases and the second second second second second second places and places are set appendix of Second Second places and places are set appendix of Second Second second second second second second second second places and places are set appendix and second places and places are set appendix and second places and places are set appendix and second places are places are second se	+
3587	En gening ten in Braith and any Instant Dispace Instant and a sec Instant and a Instant and a Instant and a Instant and a Instant and a	2003.021	insidenti finanzane mitri iki iki insette mangina	+
18 18	We could find the COM ONE and the COM Series in Second Article & Second In Sec. 4 Accession (order 1000, 5 1000, 10100, 2010)	machine and	i Hannakan Apikani Katala (1894 ata) Yang Kananda Ing Katala Ang Katala Ang Katala Katala Mananda Katala (1996 katala Katala	+1
	Strangtones (S)	much someth soil	Replacely have metal of the only which is ONE will, higher here generated of the set of program which performs a first of the set of the set of the set of the set of the ONE	+
a di 1996	Michael Byde (Michael) m. 197 (Angelei) In Belanted	Na, parka, con, betan, betatu perintang constr ada	Dau, bi nelevisi kuris 200 elit, brina nelevisi energi da man, anativezi energi 200 elit.	0
inter al al. 1966	States of the St	hat a brown, and	Language and and a statement in 2015 with and increases in which Without increasing with and weating	+
	USAN launch	mattine single in Mark, college in, mattin	in CARINER, In Algor half on the case in North COM state	








			Ellisetal 20	~~,
	Rem-gate .		Processed	
Variable	2000	rete-sec	um (90)	5907034-2
	ORG	DOW	DAB	CON
Orthe POlis (ugikg bij	8,22 (18,22)	5,06 (7,04)	4,04	21,45
Non-orthe PCIEs (ngikg tai)	6,45 (3,62)	9,05 (5,08)	0,58	12,19
Diaxine (ngileg ind)	2,60 (0,91)	9,89 (12,57)	a'n	2,92
PROCe (yging tel)	1,09-(0,21)	0,91 (0,51)	1,25	1,88
TEQ(ng/kg/ht)	0.00(0.20	Q.94 (Q.53)	1.44	1.05

Γ.

Parameter	Are sage parameter value in each larming system for 3 re- perted			
	Organic nu7	Conventional = 5		
1	Heas (SC)	Here(SC)		
formatic colle count (900x) its (200- (202)	100+ (17)		
atal bacteria count (000e) mi)	29(14)	64 (45)		
8. ini	4.22 (0,40)	3,64(0.12)		
K protein	2,22 (0,15)	3 28 (0,0.0		
Herd also (no. cov.e)	98 (27)	122 (7.9)		
Av. y bid / cow/ lectation	5525 (9968)	641 (740		

Main factors influencing FA profile in milk:

- Increased proportion of the fresh herbage in the diet results in increased proportion of rumanic acid in milk tot
- Himgen letilization may have a partitive influence on FA levels in the fresh instance.
- Plant composition of tresh herbege in significant
- Seasonal changes in FA, profile of best-herbage are typical
- Frequent catting (gaaling) Interruption of process from initial informations entergrade
- Weather is algorithmic factor (temperature, 1 ght internally and precipitation)
- initiation is a very important management tool






Effect of p		rwski et s	of faity acids . 2005)	in malk her
·	Bearing Street	Manife	L200 gH	Wy 14
Page and	indust		particular in succession.	Belle to Base to
a			394	26
			174	
			100	- 101
C19			684	1.00
0145			9.86	1.01
0.5			60	1.44
ciae			610	101
014			200	- 111
CRA				80
0.6			141	10
CT B			100	21.4
Charl			-	101
			60	
04			10	10
0454				
CEN			124	159
0163610			-	12
015 - 3052+ CLA		184		1.44
0180-610/18			LIN	
004011			1.01	E.HL
C000-01-01	- 18			1.00
CRASSING.			0.003	8.46
CROCELUK/			1,000	1.00

Alice characterize Alice characteriz	att ite faites att ite faites bends faitette s + 1.2 of addres
Colorent Files characterization for the backet of the formation inclusion conclusion (trace proving aller if west formation for with grands). Unclusion was a file of the colored of the of	
	an on the
	s + 10 m' salates
Extended Lancester and Did at	** + LO m*aution Tar beiding percipation
Lastachera. Locardon ese 450 cm ² 380 cm ² nd	os+ta ² adda









Organic livestock health and performance are optimized by careful attention to the basic principles of livestock husbandry, such as selection of appropriate breeds, appropriate management practices and nutrition, and avoidance of overstocking.

Source: www.sac.ao.u



The basic law on organic farming and processing, applying in the UE is Council Regulation (EEC) No 2092P1 of 24 June 1991 on organic production of agricultural products and indications referring thereto on agricultural products and foodstuffs (in force till 31 XII 2008).

05

ORGANIC FARMING IN EU LEGISLATION

In August 1999 rules on production, labelling and inspection of the most relevant animal species (cattle, sheep, goats, horses and poultry) were also agreed – Council Regulation (EC) No 1804/1999 of 19 July 1999.

-> This agreement covers such issues as animal breeding, housing conditions, animal nutrition, disease prevention and veterinary treatment, animal welfare, husbandry practices and the management of manure as well as labeling of products.

ORGANIC FARMING IN EU LEGISLATION

- Since 1 January 2009 Council Regulation . (EC) No 834/2007 of 28 June 2007 on organic production and labelling of organic products and repealing Regulation (EEC) No 2092/91 will be in force.
- More detailed rules are included in the IFOAM Basic Standards and Accreditation Criteria.

Organic livestock production standards

Use of antibiotics, growth-promoters, GMO-s is prohibited

=> except for situation when saving animal life and lack of other medicinal products.

Use of livestock feed additives is prohibited.



Organic livestock production standards

- · Livestock must graze or browse only on certified pastures and rangelands,
- · All farm-produced feeds and forages must be organically-grown,
- · Primarily obtaining feed from the holding where the animals where kept or from other organic holdings in the same region.

Organic livestock production standards

- The livestock shall have permanent access open air areas, preferably pasture, whenever weather conditions and the state of the ground allow this.
- All livestock on organic farms must have access to fresh air, direct sunlight, shade, shelter, clean water and exercise areas suitable to the species, its stage of production, the climate, and the environment.

Organic livestock production standards

- · Rearing and maintenance conditions in organic farms must answer species behavioural needs (roosts for poultry; access to water basins for waterbirds etc.)
- Optimal stocking level is 0.5 1.5 livestock units per hectare of forage area.
- Use of appropriate clean, dry bedding in stock buildings.

Organic livestock production standards

- · Appropriate breeds shall be chosen.
- · The number of livestock shall be limited with a view to minimising overgrazing, poaching of soil, erosion, or pollution caused by animals.
- · Any suffering shall be kept to a minimum during the entire life of the animal, including at the time of slaughter.

EC) No 834/2007 of 28 June 20

- Organic livestock shall be born and raised on organic holdings. Non-organically raised animals may be brought onto a holding under specific conditions.
- Tethering or isolation of livestock shall be prohibited, unless for individual animals for a limited period of time and in so far as this is justified for safety, welfare or veterinary reasons.

rding to new Council Regulation (EC) No 834/2007 of 28 June 2007

- · Livestock shall be fed with organic feed that A part of the animal's nutritional requirements at the various stages of its development.
 A part of the ration may contain feed from holdings which are in conversion to organic
- farming.

=>in case of herbivorous animals not more than 5% of feed may come from middle intensive conventional farms and up to 15% in case of other species (in force only till 31 XII 2008)

ť

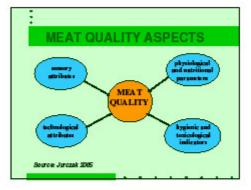
 According to the results of the studies surveyed among organic food consumers, they are of the opinion that this food is "safer" and that practices applied in the organic farms are more beneficial to environment and well-being of mimals Survey Subander 1000 Source Sylvander 1999

Last food scares caused by BSE or hoof-and-mouth disease resulted in the loss of

onsear results of the loss of consumer trust in many EU countries and increase of the demand on mest from husbandry that is consistent with organic farming standards. That is especially justifiable in case of BSE, because in cramic livestock modulation organic livestock production use of animal meals as additive to feed is prohibited.




of the four heattimess, which in the case of meat is largely related to its fat content and its fatty acid composition, namely the polyunsaturated fatty acids (PUFA), monounsaturated fatty acids (MUFA) and saturated fatty acids (SFA) contents. Source: Orac et al. 2009





	Soya		Suffolk	Γ
	ORG	ORG	CON	
Carcass weight [kg]	10,9	18,3	20,0	-
Intramoscolar fat [%]	5,4	92	8,6	-
Subcutaneous fat [%]	1,4	3,3	5,3	5
Fat-free body weight	66,3	59,7	38,0	-



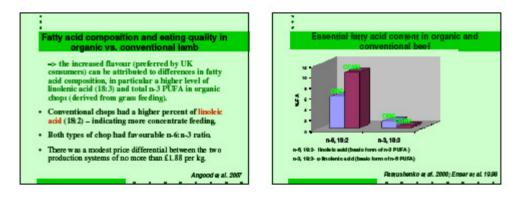
Quality attributes of organic mutton depending on breed and production system

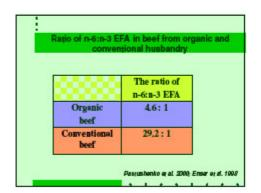
When comparing n-6:n-3 ratio in meat samples it
was found that the ratio is the most favourable in
meat obtained from Soya sheep <u>that was pastured</u>.
This specific British breed (Ovis arise L.) is told to
be the oldest from currently occurred, the closest
to sheep from Neolithic period (Ryder, 1984).
Meat of this breed had the most beneficial ratio of
polyunsaturated acids to saturated fatty acids
(P/S).

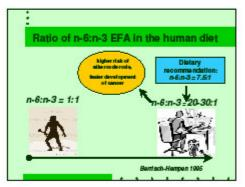
Fisher et al. 2000



Angood et al. 2007







Ratio of n-6:n-3 EFA in the human diet

- In the past meat in human diet used to be naturally richer in n-3 fatty acids and contain much less saturated fatty acids than meat from currant livestock production. In the diet of persons who consumed venison or meat from porary
- astured animals the n-6 in-3 table was 11.1. Contempora in developed countries this ratio amounts to 20-30: I.
 It is due to the fact that industrial production of animal feed abounding in grains rich in n-6 fatty acids, leads to predominance of n-6 fatty acids in meat and not enough amount of n-3 polyunsaturated fatty acids.

Bernisch-Hempen 1995

Comparison of organic and conventionally reared steers

- According to study by Walshe et al. (2005) organic samples (O) were significantly higher in fat content and the effore significantly lower in moisture content than conventional samples (C).
 No significant differences were observed between C and O samples for protein, ash, β-carotene, alpha-tocopherol, retinol, as well as fatty acid content.
 C samples outperformed O samples with respect to <u>shelf life</u> stability

- smouthy -> C samples proved to have grater colour and lipid stability while stored under retail conditions -> due to the greater fat content of O samples -> increased oxidation of O samples even though O samples contained greater levels of 6-tocopherol.

Walshe er al. 2005



Quality attributes of organic pork

- Conventional pock is in general more lender than organic pork. There is the hypothesis that it is caused by lower daily weight gain in pigs from organic husbandry and as a consequence drop in proteolytic potential in matches during stangther. Organic pock (animals were field on concentrales in 70% and silage in 30%) had higher hardness and lower landermass and its clewing hast longer when compared to meat from animals fed on fodder concentrales.
- Organic pork, alike other kinds of next from organic busbendry, kas higher PUFA levels fan correctional mext, but on the other hand reduced SFA levels.

Danlelsen 2000; Sundrum et al. 2000; MII et et al. 2003; Ham en er al 2008

Quality attributes of organic pork

- Vilamin E content is higher in organic pork (from free-range rearing with access to pasture) than in conventional ment. However high level of this amitoxislant is not enough to compensate higher susceptibility of this meat for lipid oxidation (higher TBARS value) in organic pork that results in link rior shelf life stability. Vilar
- Carcasses from organic bushandry have higher percent of fol-free body weight and their value is evaluated higher due to heavier elements such as: striotn and hom in comparison to carcasses from conventional husbandry.

Hansen er al. 2000; Nilzen er al. 2001, Sundrum er al. 2000; Bee er al. 2004, Sagher er al. 1.997 .

Quality attributes of organic poultry and

- Higher colour intensity is rabbit ment from organic hurbandry
- Higher iron content in organic poulty Lower fat content in poulty and rabbit ment from organic hash aday
- es of organic poultry (found in the sensory panel) y was more accepted by the serpondents of the sen Higher juicit
- 0



Quality attributes of organic poultry meat

- Elevated TBARS levels in organic positry in comparison to conventional positry => indicating intensive existence
- Different EA quots of organic meat higher content of SEA and PUEA and lower MUEA
- Lower weight gains and lower final weight of rabbin and chickons in organic humbandry to be the discription of the state of the state of the state bahavianal observations and higher energy expenses to consoled with the mergenzing labor.
- Lower storach fat and better development of her set and thigh manches in curvanes from organic hasheadry (is stores that significantly increase concarrial productivity).

Castellini et al. 2001; Combes et al. 2003

Conclusions:

- t from organic livestock produc
- > lower content of total fat in carcasses
- > higher intramuscular fat content => higher marbling > different quota of fatty acids:
- lower level of SFA
- town two to first, - soft = 3 EFA ratio could be up to nine-times lower than in conventional ment > higher weight of breast and thigh muscles in poultry carcasses, and sirioin and ham in pock carcasses > in most cases better sensory quality (+/-).

Conclusions:

- we attributes of meat from organic lives ock pr
- > lower total weight of carcasses (lower weight gain)
- > higher TBARS value, faster lipid oxidation processes => inferior storage quality
- > lower tenderness in case of organic pork.



9 Relationship between grassland management and bovine milk quality

Håvard Steinshamn¹, Steffen Adler¹, Søren Krogh-Jensen², Stig Purup² and Jens Hansen-Møller² ¹Bioforsk Organic Food and Farming Division; ²Faculty of Agricultural Sciences, University of Aarhus E-mail: havard.steinshamn@bioforsk.no

Introduction

Studies have revealed that dairy cow milk from organic systems may have higher concentrations of beneficial fatty acids (FA) and antioxidants compared with milk from to conventional systems (Bergamo et al., 2003; Butler et al., 2008; Collomb et al., 2008; Ellis et al., 2006; Jahreis et al., 1997). Higher forage:concentrate ratio and higher proportion of fresh grass and clover in the diet of the cow in organic farming may explain some of these differences. Both white and red clover silage yields milk with higher proportion of n-3 FA than pure grass silage (Dewhurst et al., 2003), and red clover seems also to be superior to white clover in this respect (Steinshamn and Thuen, 2008). Other plant species may also affect milk FA, as milk from cows offered botanical diverse forage has yielded milk with higher proportion of conjugated linoleic acid and n-3 FA than cows offered more pure grass based diets (Leiber et al., 2005; Lourenco et al., 2005). Although short-term grassland is recommended for high productivity, long-term grassland with high proportion of unsown species and low proportion of clover is common in both organic and conventional production in Norway. The aims of the present study were to determine whether there is a difference in composition of milk from farms having long-term grassland and milk from farms where short-term rotational grassland prevails, and to compare the effect of organic and conventional management on milk composition from these grassland management systems. We present the first year results of a two-year study of commercial farms.

Material and methods

Bulk-tank milk was collected every second month (from February to December 2007) from 32 farms in Middle Norway. Half of the farms (16) were certified organic (O) and the other half were conventionally managed (C). In both farming systems, 9 farms practiced short-term rotational grassland (S) and 7 farms had long-term grassland (L). Milk FA composition and milk content of α -tocopherol, β -carotene, retinol and phytoestrogens were analyzed at the University of Aarhus. The data were analyzed according to a factorial analysis of variance with farming system (F; O or C), grassland management (G; S or L) and Month (M) as fixed factors and farm within farming system and grassland management as random factor.

Results

Average age of leys was 2.2, 11.4, 2.8 and 9.9 years, and the proportion of legumes of the total yield in the first cut was 0.31, 0.14, 0.03 and 0.01 on OS, OL, CS and CL, respectively (Table 1). The proportion of other herbs was highest on OL (0.34), intermediate on CL (0.17) and lowest on OS (0.08) and CS (0.04). Average daily concentrate supplementation per cow was 38, 30, 46 and 50 MJ net energy lactation for OS, OL, CS and CL, respectively (Table 1). Daily milk yield and milk fat concentration was significantly lower on OL than on the other farming systems (Table 2). Milk protein concentration was higher on farms with short-term than on farms with long term grassland. Season had strong impact on the other milk quality parameters. However, the seasonal effect was generally consistent

across farming and grassland systems. Therefore, only the effects of grassland and farming systems are presented here. There were only minor effects of grassland management on milk FA composition but a strong effect of farming system. Milk from O had higher proportion of short and medium chained FA (<18 C), 18:3n-3 and FA with >18 C and lower proportion of 18:0, 18:1n-9, 18:2n-6 and lower n-6/n-3 FA ratio than the milk from the C farms. Milk concentration of β -carotene was higher on C than on O, but there was no difference in the contents of vitamins. Milk from O farms, particularly OS, had higher content of the mammalian phytoestrogens equol and enterolactone than C.

short term (b) or long term (E) grassiand in widdle Norway 2007.	OS	OL	CS	CL
Number of farms	9	7	9	7
Total area per farm, ha	41.2	32.4	35.2	22.3
Annual crops, proportion of total area	0.14	0.01	0.19	0.0
Average number of lactating dairy cows per month	19.7	12.5	19.0	14.5
Average lactation, number per cow	2.2	2.1	2.2	2.3
Concentrate, NEI/day	5.5	4.4	6.6	7.2
Botanical composition of the cut grassland, proportion				
Grasses	0.61	0.52	0.93	0.82
Legumes	0.31	0.14	0.03	0.01
Other herbs	0.08	0.34	0.04	0.17
Number of species in the grassland	14.4	17.3	11.6	13.2

Table 1 Farm characteristics of the surveyed farms managed organically (O) or conventionally (C) with either short term (S) or long term (L) grassland in Middle Norway 2007.

Discussion

The effect of farming system on milk FA composition is to some extent in accordance with other studies, particularly with respect to the proportion of 18:3n-3 and the n-6/n-3FA ratio (Butler et al., 2008; Ellis et al., 2006). Lower concentrate level and higher clover proportion in the diet on O farms has probably led to higher intake and transfer of 18n-3 from feed to milk. In addition, organic certified concentrates in Norway contains some fish meal, explaining higher milk proportion of long chained n-3 FA (>18 C). Supplementation with the commercial concentrates used in the present study not only increase the dairy cows' intake of non–structural carbohydrates but also the intake of lipids containing C18 FA; mainly 18:2n-6 that is to a large extent biohydrogenated to 18:0 in the rumen and 18:0 is partly desaturated to 18:1n-9 in the udder. This probably explains higher milk fat proportion of 18:0 and 18:1n-9 in C than in O. However, difference between O and C are likely due to other effects as well, as the milk content of β -carotene was lower in O than in C. Usually, milk β -carotene content is reduced when the concentrate level is increased due to reduced intake of β -carotene. A major difference between OS and the other systems is the much higher content of red clover in the grassland and consequently in the dairy cows' diet. This explains that milk from OS has a higher content of equol than the others (Steinshamn et al., 2008), but the higher milk content of enterolactone from these same farms is less obvious and warrants further examinations.

either short term (S) or long te				either short term (S) or long term (L) grassland in Middle Norway 2007. Farming and grassland system					
	Farming OS	OL	CS	n CL	SED	F	ance, P-val G	F × G	
Number of farms	9	7	9	7					
*Milk yield, kg/day	19.8	16.3	21.3	19.9	1.65	0.03	0.11	0.33	
Milk fat, g/kg	41.3	38.9	41.4	40.8	0.82	0.07	0.05	0.09	
Milk protein, g/kg	34.6	32.8	34.4	33.4	0.47	0.47	0.005	0.17	
Fatty acids, g/100 g FAME									
C12:0	3.82	3.24	3.21	3.03	0.156	0.004	0.016	0.051	
C14:0	12.5	11.8	11.1	10.8	0.32	< 0.001	0.116	0.335	
C16:0	30.7	30.9	27.6	27.7	0.84	< 0.001	0.879	0.946	
C18:0	10.1	10.5	13.0	13.4	0.48	< 0.001	0.234	0.961	
C18:1c9	21.6	22.8	25.5	25.5	0.88	< 0.001	0.417	0.358	
C18:1t11	1.07	1.06	1.01	0.89	0.101	0.209	0.364	0.442	
C18:2c9,t11	0.69	0.83	0.72	0.64	0.085	0.196	0.579	0.074	
C18:2c9,c12 n-6	1.85	1.73	2.04	1.87	0.100	0.030	0.065	0.727	
C18:3c9,c12,c15 n-3	0.73	0.77	0.57	0.62	0.045	< 0.001	0.146	0.838	
C20:5 n-3	0.096	0.087	0.065	0.075	0.005	< 0.001	0.922	0.009	
C22:5 n-3	0.105	0.100	0.076	0.088	0.005	< 0.001	0.520	0.010	
C22:6 n-3	0.098	0.063	0.011	0.013	0.009	< 0.001	0.018	0.489	
Saturated FA	69.8	68.5	66.5	66.9	1.03	0.003	0.549	0.267	
Monounsaturated FA	26.3	27.4	29.6	29.4	0.94	0.001	0.503	0.306	
Polyunsaturated FA	3.96	4.07	3.94	3.77	0.169	0.204	0.839	0.261	
n-6/n-3 FA	1.98	1.85	3.18	2.65	0.220	< 0.001	0.044	0.206	
Vitamins and carotenoids, µg	/mL								
a-tocopherol	0.60	0.71	0.69	0.70	0.049	0.186	0.167	0.118	
β-carotene	0.18	0.19	0.21	0.21	0.013	0.004	0.802	0.281	
Retinol	0.53	0.51	0.49	0.49	0.029	0.195	0.617	0.736	

Table 2 Milk production and concentration of protein, fat, fatty acids(FA), α -tocopherol, β -carotene, retinol, equol, enterolactone and selenium in milk samples from farms managed organically (*O*) or conventionally (*C*) with either short term (*S*) or long term (*L*) grassland in Middle Norway 2007.

Phytoestrogens, µg/L								
Equol	286.9	86.0	56.0	50.2	42.3	< 0.001	0.002	0.003
Enterolactone	130.2	96.4	83.4	80.4	18.6	0.015	0.319	0.173
Micro-mineral, μ g/100mL								
Selenium	2.18	1.87	1.83	1.66	0.145	0.01	0.05	0.49

F = Farming system, G = Grassland management

Conclusion

Only small differences were found in milk composition from farms with different grassland management, except for the concentration of phytoestrogens that was highest on organic farms with short-term grassland. Milk fatty acid composition and milk content of phytoestrogens was strongly affected by farming system.

Financial support

The project is funded by Møre and Romsdal County. Thanks to the dairy company TINE BA for collection of milk samples.

References

Bergamo, P., E. Fedele, L. Iannibelli, and G. Marzillo. 2003. Fat-soluble vitamin contents and fatty acid composition in organic and conventional Italian dairy products. Food Chem. 82:625-631.

Butler, G., J. H. Nielsen, T. Slots, M. D. Eyre, R. Sanderson, and C. Leifert. 2008. Fatty acid and fat-soluble antioxidant concentrations in milk from high- and low-input conventional and organic systems: seasonal variation. J. Sci. Food Agric. 88:1431-1441.

Collomb, M., W. Bisig, U. Bütikofer, R. Sieber, M. Bregy, and L. Etter. 2008. Fatty acid composition of mountain milk from Switzerland: Comparison of organic and integrated farming systems. Int. Dairy J. 18:976-982.

Dewhurst, R. J., W. J. Fisher, J. K. S. Tweed, and R. J. Wilkins. 2003. Comparison of Grass and Legume Silages for Milk Production. 1. Production Responses with Different Levels of Concentrate. J. Dairy Sci. 86:2598-2611.

Ellis, K. A., G. Innocent, D. Grove-White, P. Cripps, W. G. McLean, C. V. Howard, and M. Mihm. 2006. Comparing the Fatty Acid Composition of Organic and Conventional Milk. J. Dairy Sci. 89:1938-1950.

Jahreis, G., J. Fritsche, and H. Steinhart. 1997. Conjugated linoleic acid in milk fat: High variation depending on production system. Nutr. Res. 17:1479-1484.

Leiber, F., M. Kreuzer, D. Nigg, H. R. Wettstein, and M. R. L. Scheeder. 2005. A study on the causes for the elevated n-3 fatty acids in cows' milk of alpine origin. Lipids 40:191-202.

Lourenco, M., B. Vlaeminck, M. Bruinenberg, D. Demeyer, and V. Fievez. 2005. Milk fatty acid composition and associated rumen lipolysis and fatty acid hydrogenation when feeding forages from intensively managed or seminatural grasslands. Anim. Res. 54:471-484.

Steinshamn, H., S. Purup, E. Thuen, and J. Hansen-Moller. 2008. Effects of Clover-Grass Silages and Concentrate Supplementation on the Content of Phytoestrogens in Dairy Cow Milk. J. Dairy Sci. 91:2715-2725.


Steinshamn, H., and E. Thuen. 2008. White or red clover-grass silage in organic dairy milk production: Grassland productivity and milk production responses with different levels of concentrate. Livest. Sci. 119:202-215.

Presentation







Clover effect on m	ilk an	d me	at a-	linolenia	-
acid content (g/10	0 g to	otal fa	atty a	acids)	
Source	Gress	wc	RC	Gressvs.	WC VS.
MR			8		
Dawhurst et al. 2003	0.40	0.96	1.25		
Al Mabruk et al. 2004	0.47	-	0.96		-
Vanhatalo et al. 2007	0.39	-	1.11		-
Van Dorland et al. 2008	0.90	1.14	1.04	()	ns
Steinshamn and Thuen 2005	-	0.73	0.87	-	
Moat (lamb)					
Fraser et al. 2004	2.07	S -	2.86	-	

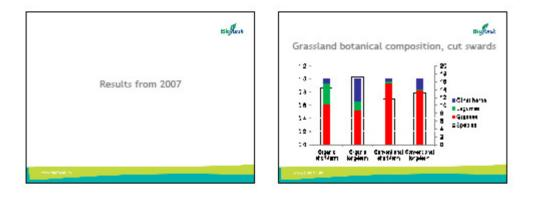









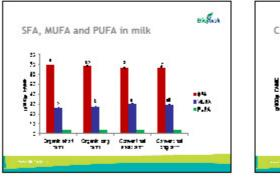


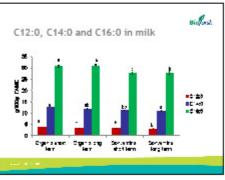








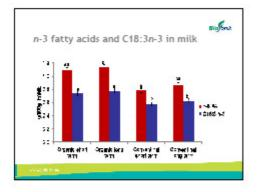


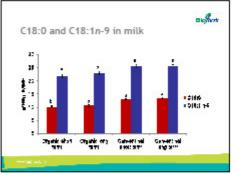


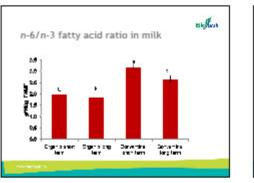
mylonit

ns

C)



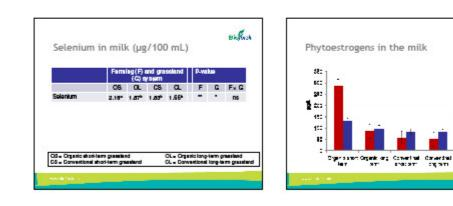




	Farm	ing (F) ((C) s	und gra yseem	ssiand	P-ve	iue	
	OS	OL	CS	CL	F	G	F× G
- locopherol	0.61	0.60	0.69	0.70	ns	ns	ns
- carotene	0.184	0.19	0.21-	0.21+	-	ns	ns
istinol	0.53	0.51	0.49	0.49	ns	ns	ns
5 - Organic short-f	em granik	nd		OL = Orga	nic ice p	tam p	mained

Biofast

a que la desta



In summary

 Farms with long-term grassland had more plant species and higher proportion of non-clover herbs in their grassland than the farms with short-term grassland

Bichert

Bichers

- Organic farms had higher proportion of clover in their grassland than the conventional farms
- Organic farms with short-term grassland had higher proportion of clover and lower proportion of other herbs in their grassland than the organic long-term grassland farms

In summary (cont.)

 Mik yield and milk fat content was lower on farms with longterm grassland than on the other farms

BingSont

myloni

- Milk protein content was lower on farms with long-term grassland than on farms with short term grassland
- Milk yield and milk fat content was on average higher on conventional than on organic farms

In summary (cont.)

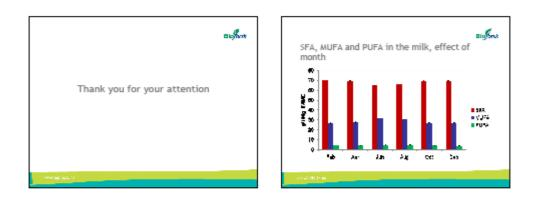
(8.5

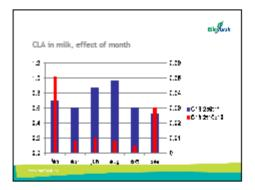
- + There were only small effect of grassland management on milk fatty acid composition
- + Milk from conventional farms had lower proportion of SFA and higher proportion of MUFA than in milk from organic farms
- Organic farms had higher poportion of #-3 FA and in particular C18:3#-3 (g-linolenic)

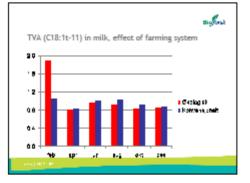
In summary (cont.)

- MBk β-carotene content was higher on conventional than on organic farms
- Milk phytoestrogen content was highest on organic farms with short-term grassland
- MBk Selenium content was higher on organic than on conventional farms

Conclusion Crassland management had only small effect on milk composition (long-term vs. short-term) Conclusion Conclusion Conclusion Content was short-term) Content was short-term) Content was short-term Concentrate supplementation level and quality are they due to differences in milk composition Content was that only are they due to differences in milk concentrate content was likely due to differences in milk concentrate acoust was likely due to differences in milk concentrate content was likely due to differences in milk concentrate acoust was likely due to differences in milk concentrate content was likely due to differences in milk concentrate content of the meet.







10 Implications of a calmative handling procedure for cattle preliminary to transport and slaughter and the implications on animals behaviour, blood parameters and meat quality

Johanna Probst FiBL, Switzerland E-mail: johanna.probst@fibl.org

This study investigated whether a positive handling method, based on TTEAM[®] (Tellington TTouch Every Animals Method) and on own experience had a calming effect on finishing bulls. Handling sessions were conducted by an unfamiliar person beginning five weeks before slaughtering. The influence of this positive handling at the day of slaughter was investigated. Eight finishing bulls were randomly assigned to a handling group (4 animals) and a control group (4 animals). The handling group received a handling session once a week. It lasted 4 min and was repeated after 45 min. Altogether, each animal of the handling group obtained 40 min of handling. A calmative and taming impact was anticipated from this special handling.

An avoidance distance test was conducted with all 8 animals before handling sessions started and 2 days before slaughter. This test evaluated approximation and ease of touching the animals by an unfamiliar person. It showed clearly, that animals of the handling group were more used to become touched than animals of the control group. Behaviour of all animals was observed at the day of slaughtering, when they entered the trailer on the farm and when they entered the stunning box at the abattoir. The records were classified in three category groups: agitation behaviour and disturbances of advancements. Additionally numbers of pushes by electric prodders (conducted by the employees of the abattoir) were counted. For interpretation, all 3 categories where accumulated. No differences between groups could be seen at trailer loading. However, handling animals showed significantly less stress-indicating behaviour when entering the stunning box.

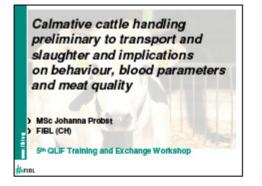
Blood samples from 'vena caudalis' were taken from all animals before the first handling session began and one day before slaughtering. During exsanguinations a blood sample from each animal was taken. All blood samples where analysed for cortisol-, lactate- and glucose concentrations. Cortisol concentration in sting blood was considerably elevated compared to blood samples before handling and slaughtering. Control animals exposed higher lactate and glucose concentrations in sting blood than handled animals which indicate higher stress reactions in the control animals.

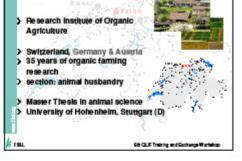
Meat quality was evaluated by measuring cooking loss, shear force, color and pH-value after 25 days maturation in m. longissimus dorsi. Control animals showed higher cooking losses than animals of the handling group. The results of this study imply that a calmative handling in the forefront of slaughtering can decrease stress reactions of beef cattle. Additionally the importance of a positive human-animal-relationship becomes considerable.

Presentation

FiBL


02.02.2009







FiBL












www.fibl.org

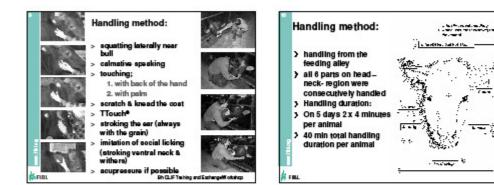





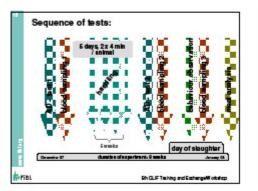



www.fibl.org

Ξį









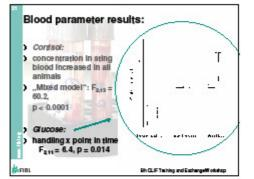



www.fibl.org







www.fibl.org














www.fibl.org

Discussion Meat quality results:

FIR

- cooking losses:
 The reason for increased cooking losses in control animals' meat is probably additional stress (Kadim et al. 2006)
- more exposure > glycogenolysis † > increased laktate release
- exceeding lactate production = decreased water holding capacity adhesive force of water which is bounded between muscle cells is diversified by lactate

Bh CLIF Teching and EschangeWickshop





11 Organic Milk Quality in the Netherlands: Distinguishable from conventional milk?

J. de Wit

Louis Bolk Institute, Hoofdstraat 24, NL-3972 LA Driebergen, The Netherlands E-mail: j.dewit@louisbolk.nl.

Introduction

Recent studies have indicated possible positive interactions between organic animal production and, particularly, and various vitamins. As possible distinguishing quality parameters for organic milk, the differences between organic and conventional milk in Netherlands for fatty acid composition and vitamins were investigated in milk samples form supermarkets at several points in time.

We have also investigated possible differences in taste and two alternative analytical parameters (bio-photons and bio-crystallisations) because a single quality parameter, like poly-unsaturated fatty acids (PUFA), hardly reflects organic intentions to produce quality in a more holistic way being an inherent reflection of proper agricultural practices. These two alternative parameters try to relate to the hypothesis stating that the structure (the 'order') of food is just as important to human health as the material composition (Bloksma et al, 2008).

Methodology

In every season of 2006 12 samples of milk were collected; 6 were organic and 6 were conventional. These samples were investigated on fatty acid composition (at QLIP, Leusden) particularly the unsaturated fatty acids conjugated linoleic acid (CLA) and omega-3 fatty acids, bio-photons and crystallisation degree. The radiation of light by samples of milk and cheese was measured for the determination of bio-photons. This is also called long term delayed luminescence. The crystallisation degree was determined by visual assessment of precipitation that appears after mixing milk or cheese with a copper chloride solution (Busscher et al, 2006).

In 2008 ten organic and 10 conventional samples of milk were collected in the supermarket on two moments (March and June). In March, 'winter milk' was collected, with cows still in the stable. In June "summer milk" was sampled. This milk is from cows mainly grazing day and night. Milk samples were analysed for vitamin A, carotenoids, vitamin E, Selenium, Cupper and Calcium. Further a "three alternatives, forced choice" taste experiment was performed with these samples to detect possible differences in taste. All milk samples involved processed milk collected in the supermarket (consumption package milk).

Results and discussion

Significant differences between organic and conventional milk were found for all fatty acid components (table 1), biocrystallisations (table 3), some carotenoids and all minerals investigated (table 2), but not for bio-photons (table 3) and vitamin A and E (table 2). Differences in taste could not be detected: a panel of laymen could not distinguish the different milk sample from the three alternatives, while the blind preference was similar for conventional as for organic (47%) (de Vries et al, 2008). For all parameters except bio-crystallisations, the influence of season was high (P<0.05). In case of vitamin E as well as β -carotene there was a season*system interaction: the concentration in organic milk was higher than conventional milk in summer but lower in winter. The differences in bio-crystallisations could not be related to farm characteristics, feeding ration or health status.

Most differences can be explained by differences in feed ration: less maize and more green feeds, particularly fresh grass, in case of the differences in fatty acid patterns (de Vries and de Wit, 2006), and more fresh grass and less concentrate (with added trace elements) in case of vitamins and minerals. Results are similar to results in other European countries (Butler et al., 2003), particularly if one accounts for the differences in production system of both the organic and the conventional dairy system.

	Whole year average (n=48)	Winter (n=14)
SFA's	-2% (702 mg)	0% (726 mg)
PUFA's	15% (27,5 mg)	6% (24,8 mg)
CLA	38% (5.3 mg)	15% (3.9 mg)
Omega-3	60% (5.8 mg)	66% (5 mg)
Trans fatty acids (excl. CLA)	20% (2,2 mg)	3% (1.9 mg)

Table 1: Differences in fatty acid composition between organic and conventional milk (% of level of conventional milk which is between brackets; bold is P<0.05; Slaghuis and de Wit, 2007).

Table 2: Differences in some vitamins and minerals between organic and conventional milk (bold is P<0.05; de Vries et al., 2008).

	Conventional (n=20)	Organic (n=20)
Vitamin A (total retinol) (µg/100 gr milk)	39	39
Vitamin E (α -tocopherol) (mg/100 gr milk).	0,097	0,098
B-carotene (µg/100 gr milk)	16,5	16,8
Luteïn (µg/100 gr milk)	0,855	0,97
Zeaxanthin (µg/100 gr milk)	0,181	0,213
B-cryptoxanthin (µg/100 gr milk)	0,312	0,324
Ca (mg/100 gr milk)	120	123
Cu (µg/100 gr)	5	4,2
Se (µg/100 gr)	1,6	1,3

Table 3: Differences in two alternative quality parameters between organic and conventional milk (bold is P<0.05; Slaghuis and de Wit, 2007).

	Conventional (n=18)	Organic (n=18)
Bio-crystallisation (average evaluation, scale 1-10)	6.0	6.9
Bio photons (*1000 counts, 100-200 sec.)	29,9	31,5

Conclusion

Organic milk is distinguishable from conventional milk: the organic production system generally results in a more favourable fatty acid composition and higher levels of several vitamins, particularly if it is based on fresh, green feeds. These differences do not affect the taste of processed milk.

References

Bloksma, J., Adriaansen-Tennekes, R., Huber, M., van de Vijver, L.P.L., Baars, T., de Wit, J., 2008. Comparison of organic and conventional raw milk quality in The Netherlands. Biological Agriculture & Horticulture 26(1), 69-84.

Busscher, N., Kahl, J., Mergardt, G., Kretschmer, S., Meier-Ploeger, A., Huber, M., Doesburg, P., Weerd, A. de, Andersen, J.O., Paulsen, M. (2006) Validation and standardization of the bio crystallization method: development of a complementary test to asses qualitative features of agricultural and food products. Triangle Report Nr. 1, Univ. of Kassel, Louis Bolk Institute and Biodynamic Research Association Denmark.

Butler, G., Stergiades, S., Eyre, M., Leifert, C., Borsari, A., Canaver A., Slots, S., Nielsen, J.H. (2007): Effect of production system and geographic location on milk quality parameters. In Niggli, U., Leifert, C., Alföldi, T., Lück, L., Willer, H. (eds.): Improving sustainability in organic and low input food production systems, FiBI, Frick, Switzerland, p.100-103.

De Vries, A., de Wit, J., Slaghuis, B., Verstappen, J., van de Vijver, L., 2008. Vitamines, mineralen en smaak. Verschillen tussen biologische en gangbare winkelmelk. LBI/WUR, Driebergen, the Netherlands, 34p.

de Wit, J., de Vries, A., 2008. Feed composition and strategies to improve poly-unsaturated fatty acid levels in organic cow milk. In: Cultivating the future based on science, Neuhoff, D. Halberg, N. et al. (eds), 760-763. Proc. of the 2e ISOFAR-conference, 18-20 June 2008, Modena, Italy.


Slaghuis, B., de Wit, J., 2007. Productkwaliteit zuivel: verschil tussen biologisch en gangbaar. ASG-report 23, WUR/LBI, Lelystad, the Netherlands, 14p.

Presentation

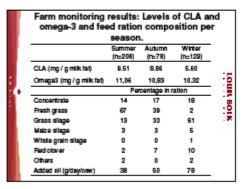
Distinguishable quality of organic cow milk and strategies to improve it

J. de Wit





(4 periods, 12 s	e in fatty acid compos amples eact; values of conventional per gital; all average year difference	milk between	
	Year-average difference with conventional (n=4s)	During winter	
SFA's	-2% (702 mg)	0% (726 mg)	
PUFA's	+15% (27,5 mg)	+6% (24,8 mg)	
CLA	+38% (5.3 mg)	+15% (3.9 mg)	1
Omega-3	+60% (5.8 mg)	+66% (5 mg)	
Trans fatty acids	+20% (2,2 mg)	+3% (1.9 mg)	



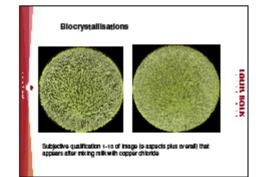


Differences in (2 periods, 20 samples			
	Corev. (n=20)	Org. (n=20)	Semonal e lie of
Vitamine A poststanty (gitting with	99	29	Yes (summer high)
Vianine Eksansted (officiend)	0,027	0,096	Season*product system Interaction is significant (organic in winter lower and summer higher)
Posroben (entry	18,5	15,9	idens
Luteine (gritt gradi)	0,855	0,97	Yes (summer higher)
Zeccaribles (a ^{rtit} y with	0,191	Q213	Yes (summer higher)
6-otypicconthine	0,912	0,524	Yes (winter higher)
George George	120	122	Yes (winter higher)
California	5	4,2	Yes (winter higher)
Series et al.	18	1,2	Yes (winter higher)

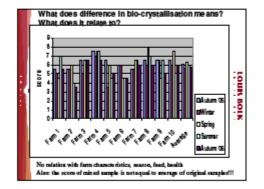
There is more than composition....


Taste

Two alternative parameters related to hypothesis "Structure (the 'order') of food is just as important to human health as the material composition": •Biophotons (Ight counts in dark; quality to store light energy) •Bio-crystallisation



	Conven- tional	Organic	Seasonal effect	
Bio-ory stallisation (average evaluation) n:: 36	6.0	6.9	No	
Biophotons (* 1000 counts, 100-200 sec.) n: 36	29,9	31,5	Yes (28 winter, 35 summer)	
Taste "three alternationes, forced choice"		ce tasted by K. correct gu m 33%);		
	preference from 50%)	47% for blo	(not different	





τ.

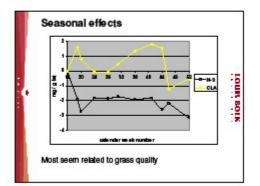


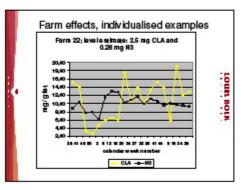


Multiple linear regression (only including significant factors, p<0.05) Feed components Estimated offect parkg DM/ing parg tell			
Fresh grass	0.33	Not ind.	
Maize silage	-0.23	-0.25	
Whole grain slage	Natinci.	-070	
Added oil	9.61	571	
Grass pollots	0.29	074	
Red clover	0.24	0.21	

	CLA (%)	Omega-3 (%)
Feed ration components	12.0	15.1
Sampling date (calendar week number)	48.3	11.7
Farm effect	38.2	68.9
Total explained variance	74.5	62.1

Multiple linear regression





	No clear Farm number	CLA level	N3 level] :=
ŀ.,	12	-3.10	2.94	- Sink
	4	0.99	-0.19	
	Literature : wilhin are considerable	n breed variation high; e (van Arendonk et al)	daughter groups dif	brences

12 Effect of organic and conventional feed on potential biomarkers of health in a chicken model

Machteld Huber

Louis Bolk Institute, Hoofdstraat 24, NL-3972 LA Driebergen, The Netherlands E-Mail m.huber@louisbolk.nl And partners from Wageningen UR - Animal Sciences Group, TNO Quality of Life, RIKILT-Institute of Food Safety.

Introduction

An important reason for many consumers to buy organic is the assumption that organic products are healthier than conventional products. However, until now, very little research has been performed to study the effect of organic food on health. Most studies on organic food are dealing with differences in nutrient contents of organic versus conventional products. Results from such studies can only speculatively be connected to health effects. The present study was the first experimental study in the Netherlands in which the effects of feeds, derived from organic or conventional origin, are studied using animals as a model for humans. The aim was to search biomarkers that can show potential health effects of organic compared to conventional food.

Based on a scientific discussion within FQH, experts concluded that possible feed effects would most likely show up in the immune system of young organisms, as it is known that through the gut (GALT), food induces the development of the immune system in the developing organism. However, a broader exploration of effects was concluded to be valuable.

The present study was both searching for differences in available feed ingredients, as well as an explorative feeding experiment with animals, to identify possible biomarkers for a different effect from these feeds. The study was performed by a Dutch consortium of institutes and coordinated by the Louis Bolk Institute. Results have been presented in a report (Huber 2007).

Materials and methods

The study comprised a blinded animal feeding experiment in two generations of chicken fed either conventional or organic feed. The animals were chicken from the Wageningen Selection Lines, laying hens that during 25 generations were divergently selected for their either high (H-line) or low (L-line) antibody response to SRBC (sheep red blood cells). Next to these lines a random bred control group (C-line) of chicken was included. The main experimental group was the second generation, consisting out of six groups of 25 animals, 150 in total (3 lines, 2 types of feed).

Three feeds for the different developing stages of the chicken (starter feed, grower feed, layer feed) were composed according to existing norms for organic chicken feed with six ingredients: wheat, barley, triticale, peas, maize and soy, that were produced organically or conventionally. As no products from controlled trials were available, ingredients were obtained from neighbouring 'farm pairs', with the same basic soil and climatic conditions, preferably known as 'best practice farms'. Before the ingredients were used for feed production, they were prescreened for residues of pesticides or mycotoxins. The ingredients used for feed production, as well as the composed feeds, were extensively analysed for macronutrients, micronutrients, trace elements, micro-organisms and bioactive ingredients.

To prevent shortages in the nutritional needs of the chicken the feed was supplemented with potato protein, the amino acid methionine, chalk, grid ,salt, NaCO₃ and a small dosage of a commercial mix of vitamins and minerals. The feed was presented as a composite flour. Feeds were coded either A or B.

The 1st generation of chicken was housed in individual cages; the 2nd generation in spacious and enriched indoor runs, in groups of 6 animals. Both generations could eat ad libitum. The 2nd generation lived till 13 weeks of age. Physiological markers were sought in general health features, immunological response parameters, metabolite measurements in plasma and liver through metabolomics, gene activation in the gut through genomics, and in a post mortem evaluation through pathological anatomy. As both groups of animals received balanced and sufficient feed, no large differences were expected. Therefore, a disturbance was provoked to evaluate the animals potential to react to, and recover from, an immunological 'challenge'. As a challenge the non-pathogenic, immune protein trigger KLH (Keyhole Limpet Hemocyanine) was injected at the age of 9 weeks in the 2nd generation.

General health effects were evaluated and a broad range of immunological measurements was performed, in both generations. Periods of feed changes were monitored, as well as the period before and after the challenge. Blood from before and after the challenge was also analysed by metabolomics. In week 13 the animals were sacrificed and section was performed. Tissue samples were analysed by metabolomics of the liver, by genomics of the gut and by pathological anatomy of the organs. The study was performed blinded. Only after all results were available and the conclusions were drawn, the codes of the feeds were broken.

Results

Comparison of the nutritional content of the organic and conventional feeds showed most consistent differences in the amount of proteins, which was about 10% higher in the conventional feed, due to higher levels of proteins in conventional wheat, soy and barley. However, the two feeds were energetically comparable, due to an energetic compensation by other macronutrients in the organic feeds. The organic feeds mostly contained higher levels of alpha-tocopherol, total folate and iodide. Lower levels of immune stimulating LPS endotoxins were found in organic feeds, however, more LPS producing gram-negative bacteria were found in organic feeds. Based on calculation it showed that the levels of phytosterols, vitamin C and vitamin B5 were higher in conventional feeds and organic feeds were higher in vitamin K and isoflavones.

With the complementary analyses the ingredients from the two agricultural systems could be differentiated and where experience with the ingredients was available, could correctly be identified as being the organic or conventional sample.

As the C-line animals represent the natural genetic variation of the population, the results of the 2nd generation of this group, were considered most informative. All animals were diagnosed as being perfectly healthy. However, the groups on the two different feeds showed clear differences in several aspects of their physiology. The animals on conventional feed showed a faster growth and were significantly heavier. After the KLH challenge a 20-30% decline in growth was observed in all groups for about two weeks; after this the animals on the organic diet showed in all groups a stronger 'catch-up-growth', leaving the animals on the conventional feed behind. With respect to the immunological parameters, both the humoral and cellular and both the innate and adaptive components of the immune system showed differences between the animals on the two different feeds. The immunological results were not fully consistent, but the overall interpretation was that the animals fed the organic feed had a higher potential for immunological reactivity.

Metabolomics results of the blood showed a clear distinction between the animals on the two feeds, especially after the challenge. It was interpreted as that the animals on the organic feed showed after the challenge a stronger reaction and connected metabolism, indicating a stronger acute phase reaction than the animals on the conventional feed. Metabolomics results of the liver indicated an increased pentose phosphate pathway activity in the animals on the organic feed.

Genomics showed, in the animals on the conventional feed, a lower expression of genes connected with cholesterol biosynthesis. Pathological anatomy showed some differences in the weight of specific organs between the feed groups. More adipose tissue was observed with the conventionally fed animals, but this has not been objectivated.

Discussion

An important outcome is that feed ingredients from different origins can have small but clear immunological and metabolic effects in healthy animals. Concerning the factors in the feed that could explain these differences, the higher protein content in the conventional feed was considered to be the factor that causes the stronger weight gain in the animals on this feed. There are indications in literature that an enhanced status of immune reactivity in animals (such as of those on the organic feed), may be related to a lower body weight. The factor(s) in the feeds that might cause the physiological differences in relation to the challenge are not yet clear. The present findings are in line with Lauridsens (2007) reported results of a feeding study in rats. Here the conventionally fed animals showed an increased body weight and fat tissue deposit, as well as an increased IgG-level of the immune system. However in this study the existing differences in feeds were compensated, resulting in feeds with similar crude protein and essential amino acids content. This fact putts under stress our hypothesis of the protein being the cause of the differences in weight of the chicken.

The implications of these different physiological reactions in the context of short term and long term 'health' of these animals, is still unclear. The concept of 'health', and its physiological and immunological parameters, currently lacks scientific identification and solid conventions. However, given the choice to be either the A- or the B-animal, the participating researcher nearly all preferred to be chicken on feed A. This turned out to be the organically fed animal.

Conclusions

Weight gain and, especially after exposure to a challenge, the 'catch-up-growth', immune responsiveness, metabolic parameters, gene regulation in the gut system and observations by pathological anatomy are suggested as 'biomarkers' for future studies of effects from the two different feeding regimes. However, before these 'biomarkers' can be used in a study in humans, confirmation of the mentioned results is necessary.

References

Huber M., overall editor (2007): 'Organic, More Healthy? A search for biomarkers of potential health effects induced by organic products, investigated in a chicken model', Louis Bolk Institute, Driebergen, 338p. ISBN 978-90-74021-56-2

Lauridsen, C., Yong, C., Halekoh, U. et al. (2008); Rats show differences in some biomarkers of health when eating diets based on ingredients produced with three different cultivation strategies. J.Sci.Food Agric. 88, 720-732.

13 Product quality - The alpha and omega for further development of organic agriculture – part2: Conclusions

Geert-Jan van der Burgt

Louis Bolk Institute, Hoofdstraat 24, NL-3972 LA Driebergen, The Netherlands E-Mail: g.vanderburgt@louisbolk.nl

(For the PowerPoin presentation a few slides from Søren Husted were used)

I start again with the broad definition of 'quality': any property of a product that is related to a desired aspect of this product. This definition includes both process and product quality. Another definition seems to be even wider, but isn't: fitness for use. This definition excludes, by the term 'use', process quality.

The presentation of Husted showed us that animal welfare and environmental protection, both process quality criteria, are more important reasons to buy organic products than human health. In the area of product quality, Danish consumers expect primary low pesticide residues, on of the few organic regulation parts in the process with direct consequences for product quality. More minerals and more vitamins are expected, but with less importance than 'better quality' – whatever is mend – and better taste.

In this workshop we saw many contributions on product quality, related to measurable components. Surely more then 100 parameters were presented, part of them related to health questions. There is an estimated amount of > 75,000 different secondary metabolites in plants, so are we on the right way?

None of the contributions was about "quality" as it is defined by market companies: size, shape, color and weight of the cucumber, for example. Of course, these criteria are less interesting out of a scientific view, but they play an important role in the development of the organic market. So again, are we on the right way by concentrating on vitamins and minerals and fatty acids (or broader: components) and taste?

I come back on one of my statements: the organic standards are exclusively focusing on process quality parameters in the agronomic part of the chain. If this is the actual situation, there might be two ways out:

- Just define some product quality criteria, put minimum are maximum levels on it and there we are! Of course this is not so simple: which out of the > 75,000 substances we select, and why these? And another problem is related to this approach: if we put, for example, a minimum level on lycopene in tomatoes or Omega-3 fatty acids in milk, conventional agriculture or food processors just will create tomatoes and milk with these properties, without meeting the process quality of organic products.
- 2. Let's find a product quality parameter which is a direct and sure result of the process quality parameters related to organic agriculture.

For this second option, let's have a look at the parameters at field level influencing product quality: climate, postharvest management, genotype, soil, agricultural management (tillage, pest control, irrigation) and fertilization.

- Climate is out of control of farmers, but sunshine a Spain might produce 'better' tomatoes that those out of greenhouses in Holland.
- Post-harvest management is an important factor, so far with minor attention in the regulations, special in the food processing.
- Genotype: it is well documented that variety choice is a key-factor for some quality parameters. Another aspect is GMO: with genetic modification it might be possible to create, for example, a tomato with a 'good' sugar, lycopene and vitamin content with only half of the sunlight. Is that high quality?

So far, the parameters mentioned are not or to a very limited extend part of the organic regulations.

- Soil fertility has influence in product quality. Soil fertility is not part of the organic regulations, but due to regulations on manure and crop management some inherent effect on soil fertility in organic agriculture can be expected.
- Fertilization: see below
- Agricultural management: see below

These last two parameters are part of the organic regulations, and two of them are well known and always mentioned by consumers, organic or not: no chemical fertilizers and no chemical pest control.

About pest control: in a simplified way we can say that this is directly reflected in product quality. Presence of pesticide residues means that this stuff has, by purpose or not, come in contact with the product and this is not more an organic product. Absence of residues does not mean that no sprays are used; this must be secured by control bodies.

About fertilizers: it is known that unbalanced artificial (but also organic!) fertilizers can disturb plant growth and influence both plant development (= process quality criterion) and the end product (= product quality criterion).

Fertilizer and pest management are part of a more or less factorial experiment at the Nafferton Farm, UK, which could unfortunately not be presented here by Carlo Leifert. The two factors 'fertilizer management' and 'pest management' are present in two ways: conventional and low input. Both at conventional level represents conventional agriculture, both low input represents organic agriculture, and of the two conventional and the other low-input represents low-input agriculture. This scheme is, although not complete, also underlying the work of Lauridsen. I consider this experimental design as a first step into a more factorial approach instead of 'conventional versus organic' at system level.

Pest control is more or less clear: sprays are yes or no allowed or used. Unfortunately there are some sprays used in organic agriculture, being from 'organic origin' but disturbing the clear consumers expectation 'without spraying'. Fertilizer use is much less clear. Of course artificial nitrogen fertilizers are not and never allowed in organic agriculture, but in case of Phosphate and Potassium the situation is already less strict.

Related to fertilizer and soil fertility, the mayor question might not be the use of artificial fertilizers as such, but the nitrogen dynamics and the overall nitrogen level. With this in mind, conventional and organic agriculture show a big variance and both systems overlap each other substantially. Then it is clear that nitrogen dynamics and nitrogen level

is, at this moment, not a distinguishing factor between organic and conventional, although it is known to play an important role in many aspects of product quality. This could be brought in as a new statement (or hypothesis):

Nitrogen management at field level is key factor in quality management in organic plant production.

Two of the contributions of this workshop went into the question how desired (or undesired) substances are formed during plant growth (Husted and Steinshamn). These contributions represent the search for a key-factor, which might be part (or not yet!) of the organic regulations, and try to explain why and how this factor contributes to a certain quality parameter.

Very likely there will be some more key factors in plant production, and of course also in animal production.

In three experiments the Louis Bolk Instituut has done research* in the relation between the key-factors nitrogen, sunlight and time (ripening) and product quality parameters such as protein content, sugar content, dry matter content, etc etc. Also some new, experimental parameters were tested: biocrystallisations, biophotons, amino acid composition. This research was done with at the background the development of a new concept of quality. Can we develop a concept in which many of the parameters for quality can be put together instead of being handled one by one?

To finish this workshop, I present five areas for further research.

- Comparison conventional organic. This type of research will be continued anyway, and it makes sense to come to an agreement about the best practice, and about what question can be answered with what type of comparison study: at market basket level, at farm comparison level or at field level.
- 2. Taste is mentioned is an important criterion for consumers to buy organic. Food processing should be involved in quality research.
- 3. We should go into the key-factors contributing to quality parameters, find out how it works, and try to go back into the production and define the do's and do not's.
- 4. Health is mentioned as one of the driving forces for consumers. Here also the search for key-factors should have priority above single substances research, as shown by Machteld Huber.
- 5. We need a concept of product quality at a higher level than the single health-related substances.

References

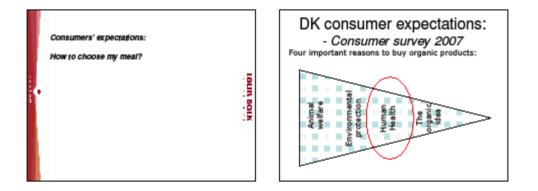
Bloksma, J., Northolt, M. and Huber, M. (2001). Parameters for apple quality. Louis Bolk Instituut, Driebergen, The Netherlands. FQH-report.

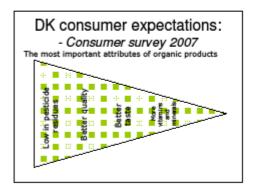
Bloksma, J., Northolt, M., Huber, M., Jansonius, P. and Zanen, M. (2004). Parameters for apple quality-2. Louis Bolk Instituut, Driebergen, The Netherlands. FQH-report.

Northolt, M., Burgt, G.J. van der, Buisman, T. and Bogaerde, A. vanden (2004). Parameters for carrot quality. Louis Bolk Instituut, Driebergen, The Netherlands. FQH-report.

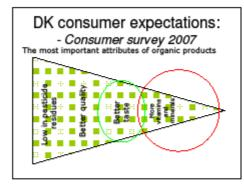
Presentation






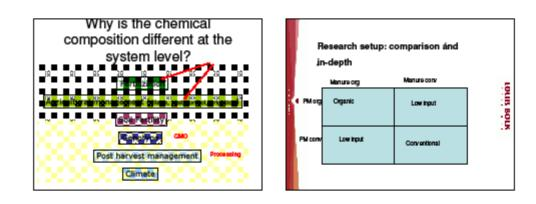











What to do?









TONIX BORK

Comparison: adequate set-up	
Taste	
Mechanism; key-factors	Louis
Health aspects	noa sinò
Concept building	