

Discards survival probabilities of flatfish and rays in North Sea pulse-trawl fisheries

Authors: Edward Schram & Pieke Molenaar

Wageningen University & Research Report C037/18



Discards survival probabilities of flatfish and rays in North Sea pulse-trawl fisheries

Author(s): Edward Schram and Pieke Molenaar

Publication date: 9 May 2018

Wageningen Marine Research

IJmuiden, May 2018

Wageningen Marine Research report C037/18



Edward Schram and Pieke Molenaar, 2018. Discards survival probabilities of flatfish and rays in North Sea pulse-trawl fisheries. Wageningen, Wageningen Marine Research (University & Research centre), Wageningen Marine Research report C037/18. 39 pp.

Keywords: Discards survival, pulse fisheries, plaice, sole, turbot, brill, thornback ray, spotted ray, landing obligation

Visned Client:

Attn.: Wouter van Broekhoven

Postbus 59 8320 AB, Urk The Netherlands



European Union, European Maritime and Fisheries Fund (EMFF)

This report can be downloaded for free from https://doi.org/10.18174/449707 Wageningen Marine Research provides no printed copies of reports

Wageningen Marine Research is ISO 9001:2008 certified.

Photo cover: Edward Schram

© 2016 Wageningen Marine Research Wageningen UR

Wageningen Marine Research institute of Stichting Wageningen traderecord nr. 09098104, BTW nr. NL 806511618

The Management of Wageningen Marine Research is not responsible for resulting damage, as well as for damage resulting from the application of results or Research is registered in the Dutch research obtained by Wageningen Marine Research, its clients or any claims related to the application of information found within its research. This report has been made on the request of the client and is wholly the client's property. This report may not be reproduced and/or published partially or in its entirety without the express written consent of the client.

Contents

Pretac	ce		4
Summ	nary		5
1	Intro	oduction	6
2	Mate	erials and Methods	7
	2.1 2.2 2.3 2.4	Experimental design 2.1.1 Ethics statement 2.1.2 Outline of the experiment 2.1.3 Sea trips 2.1.4 Collection of test-fish 2.1.5 Control-fish Assessment of fish condition and monitoring of survival Experimental facilities Data analysis	7 7 7 8 9 11 11
3	Resu	ılts	15
	3.1 3.2 3.3	Discards survival The effect of fish condition on discards survival The effect of catch-processing time on discards survival probability and fish condition	15 16 on 18
4	Disc	ussion	20
	4.1 4.2 4.3	Discards survival Effect of fish condition on discards survival Effect of catch-processing time on discards survival probability and fish condition	20 22 22
5	Cond	clusions and recommendations	24
6	Ackr	nowledgements	25
7	Qual	ity Assurance	26
Refere	ences		27
Justifi	icatior	1	28
Annex	ւ 1։ Su	rvival per trip	29
Annex	c 2: Fr	equency of vitality index scores per species and trip	38

Preface

The project 'Survival of flatfish and ray discards' investigates four topics related to flatfish and ray discards survival in the 80 mm pulse-trawl fisheries in the North Sea: 1. Discards survival of plaice, sole, turbot, brill, thornback ray and spotted ray in conventional pulse-trawl fisheries, 2. Measures to increase discards survival, 3. Factors affecting discards survival and 4. The use of vitality index scores as a proxy for discards survival.

Each topic will be reported separately and the current report is the first in the series of four reports delivered by the project.

All research data for this project were collected during nine sea trips with three commercial pulsetrawlers. Utilization of methods and research data partly overlaps among the four topics. In addition, each report can be read independently from the other reports in the series. Consequently the description of methods and reporting of data partly overlaps in the four reports.

In a later stage, parts of the results presented in these four reports will be submitted for publication in peer-reviewed scientific journals. These four reports should be considered as pre-publications of final results.

The project was commissioned by VISNED and received financial support from the European Maritime and Fisheries Fund (EMFF) of the European Union.

May, 2018.

Summary

Discards survival probability in conventional commercial 80 mm pulse fisheries was assessed for undersized plaice (Pleuronectus platessa n=558), sole (Solea solea n=274), turbot (Scophthalmus maximus n=111), brill (Scophthalmus rhombus n=90), thornback ray (Raya clavata n=99) and spotted ray (Raya montagui n=23). In total nine sea trips were performed on three commercial pulsetrawlers with three trips per trawler. Sea trips were spread out over the year to account for potential seasonal variation in discards survival. All test-fish were randomly collected from the end of the sorting belt at both the start and end of the catch-sorting process from multiple hauls per sea trip. Reflex impairment and damages were assessed for all test-fish and summarized in a vitality index score indicating fish condition. Test-fish were housed in four custom-built monitoring units installed on board. Each unit contained 16 24L tanks. Numbers of fish housed per tank were five (plaice, sole), three (turbot, brill) and one (rays) fish per tank. Tank water was continuously renewed with sea water at a rate of at least one tank volume per hour to maintain proper water quality. Survival was monitored and dead fish were removed upon detection. Upon arrival in the vessel's home port, monitoring units were taken from board and transported to and placed in a climate controlled room to continue survival monitoring for two more weeks. The total monitoring period ranged from 15 to 18 days among test-fish depending on the day of collection at sea. In the climate controlled room, tank bottoms were covered with coarse sand and fish were fed natural food. Control-fish, fish of the same species and in good condition collected in advance at sea, were deployed during all sea trips (30-35 control plaice, 10 control sole, 3 control turbot and brill, 2 control thornback ray, 2 control spotted ray per sea trip). Control-fish were treated equally as test-fish to separate fisheries related mortality from mortality caused by the experimental procedures. Discards survival probabilities were estimated from counts of surviving fish at the end of the monitoring period.

Within all species, discards survival probabilities varied among sea trips. Discards survival probability estimates and their 95% confidence intervals (95%CI) based on all sea trips combined were 14% (95%CI 11-18%) for plaice, 19% (95%CI 13-28%) for sole, 30% (95%CI 20-43%) for turbot, 13% (95%CI 7-23%) for brill and 53% (95%CI 40-65%) for thornback ray. For spotted ray discards survival probabilities of 21% and 67% were observed during two sea trips. Given the agreement with a previous and comparable study and the large number of observations collected year-round, we consider the current results for plaice and for sole to represent the actual overall survival probability of undersized plaice and sole discards in the 80 mm pulse-trawl fisheries. The discards survival probability estimates for turbot, brill and thornback ray are based on limited numbers of observations per species. These estimates should therefore be considered and treated as a first indication of the actual discards survival probability for these species in the 80 mm pulse-trawl fisheries. Collection of more data should narrow down the current 95% confidence intervals and give more precise estimates for the survival probability. We expect however that these more precise estimates lie within the current 95% confidence intervals for the survival probability estimates.

In all species tested, discards survival was strongly affected by fish condition, with large differences in survival probability between fish in best and worst condition. The proportion of fish in the best condition is small and their high survival probability has little effect on the survival probability of the entire population in the catches. We therefore recommend that measures aimed at increasing discards survival focus on improving the condition of discarded fish. Since catch-processing time seems to have no effect on fish condition nor discards survival, we recommend that measures aimed at improving the condition of discarded fish focus on the fish capture process rather than catch processing.

Introduction 1

Demersal pulse-trawl fisheries in the North Sea is a mixed fishery that mainly targets Dover sole (Solea solea) and plaice (pleuronectes platessa). In addition to these main target species, various bycatch species such as turbot, brill and rays are of economic importance to the fishermen as well as of ecological importance for the North Sea ecosystem. Undersized and over quota fishes and species with no market value are discarded. By 2019 this practise of discarding will be restricted for all quota regulated species by the implementation of a landing obligation under the Common Fisheries Policy (European Union, 2013). As a result of this legislation fishermen will be forced to land all undersized, damaged and marketable fish of species under quota management, also referred to as a landing obligation (LO). However, this landing obligation (LO) allows exemptions for species which according to the best available scientific advice have a high survival rate when released into the sea, taking into account gear characteristics, fishing practices and the ecosystem.

Accurate and fisheries specific estimates for discards survival probabilities are required if fisheries want to apply for high survival exemptions on the LO. Accurate estimates of discards survival probability are also required to assess the impact of exemptions on the LO in fish stock assessments.

Only one study previously assessed the survival of discards from pulse-trawl fisheries, resulting in survival probability estimates with 95% confidence intervals (95%CI)of 15% (95%CI 11-19%) for plaice, 29% (95%CI 24-35%) for sole and 16% (95%CI 10-26%) for dab (Van der Reijden et al., 2017). For other species that are discarded by pulse-trawl fisheries such as thornback ray, spotted ray and undersized turbot and brill, discard survival probability has never been assessed. Reliable estimates of discards survival probability for these species are thus non-existent for pulse-trawl fisheries. As a result fisheries cannot be granted an exemption under the LO based on 'high survival'. In addition, there is a clear interest amongst fishermen in survival exemptions for these species as under the LO they easily become so-called 'choke' species. As a result of the obligatory landing of undersized fish for these by-catch species, their quota may be depleted earlier in the year which forces fisheries to cease although there is still sufficient quota for the target species sole and plaice.

This study therefore aimed to provide the first estimates of discards survival probabilities in 80 mm pulse-trawl fisheries for turbot, brill, thornback ray and spotted ray. The survival of plaice and sole discards was assessed to strengthen the first estimates made by Van der Reijden et al. (2017). This study assessed the survival of these fish at sea during nine trips with commercial pulse-trawlers and monitored survival in captivity for 15 to 18 days.

Materials and Methods 2

2.1 Experimental design

2.1.1 Ethics statement

The treatment of the fish was in accordance with the Dutch animal experimentation act, as approved by ethical committees (Experiment 2017 D0012.002)

2.1.2 Outline of the experiment

Discards survival in conventional pulse-trawl fisheries was assessed for undersized plaice (Pleuronectus platessa), sole (Solea solea), turbot (Scophthalmus maximus), brill (Scophthalmus rhombus), thornback ray (Raya clavata) and spotted ray (Raya montagui). The methodology was in accordance with the International Council for the Exploration of the Sea (ICES) guidelines for discards survival studies (ICES, 2016). Test-fish were collected from commercial North Sea pulse-trawl fisheries during nine sea trips. Survival was monitored for 15 to 18 days after collection of test-fish.

In addition to the assessment of discards survival in conventional pulse-trawl fisheries, measures to improve discards survival were tested for plaice and sole during the same nine sea trips in partly the same hauls. The results are reported in Molenaar and Schram (2018). When tested, measures to improve discards survival were always implemented at the vessels' starboard side gears and hoppers. For these hauls, test-fish for conventional pulse-trawl fisheries were consequently collected from the port side gears. This applies for all sea trips to plaice and for three sea trips for sole (see 2.1.3).

2.1.3 Sea trips

All test-fish were collected during nine sea trips on three commercial pulse-trawlers with three trips per trawler. Sea trips were spread out over the year (Table 1) to account for the potential effect of variable environmental and fishing conditions on discards survival (Van der Reijden et al., 2017). The typical number of hauls was 40 to 50 per sea trip. All fishery operations were conducted in the Southern North Sea according to conventional, regular commercial practices of the pulse-trawlers. Sea trips typically started on Mondays around 0:00 and ended on Fridays around 4:00. For each haul during a sea trip operational and environmental conditions were recorded. Conditions during the sea trips are presented in Table 1. Vessel and gear specifics are presented in Table 2 and locations of sampled hauls in Figure 1.

Table 1. Conditions during the sea trips

Trip	Vessel	Year	Month	Week	Temperature		Wind	Wave	Catch	Haul	Fishing
					(°	C)	speed	height	processing	duration	depth
					Air	Water	(Bft)	(m)	(min)	(min)	(m)
1	1	2017	May	18	-	9-12	2-5	0.5-2.0	30	110-135	18-28
2	2	2017	May	21	14-19	12-13	0-4	0.2-0.5	24	120	30-50
3	3	2017	June	24	15-20	14-15	1-5	0.1-1.5	20	110-125	22-24
4	3	2017	July	28	15-21	16-17	1-6	0.1-1.0	23	110-120	25-40
5	1	2017	Sept	36	15-18	18	4-5	0.5-1.5	26	120-145	26-37
6	3	2017	Oct	44	12-15	13-15	3-5	0.5-2.0	20	110-130	27-34
7	2	2017	Dec	49	5-9	11-12	3-5	1.0-2.0	34	120	35-50
8	1	2018	Jan	4	7-10	6-7	5-6	0.5-2.6	33	120	28-39
9	2	2018	Feb	8	4-8	7-8	2-5	0.5-1.5	25	110-120	22-52

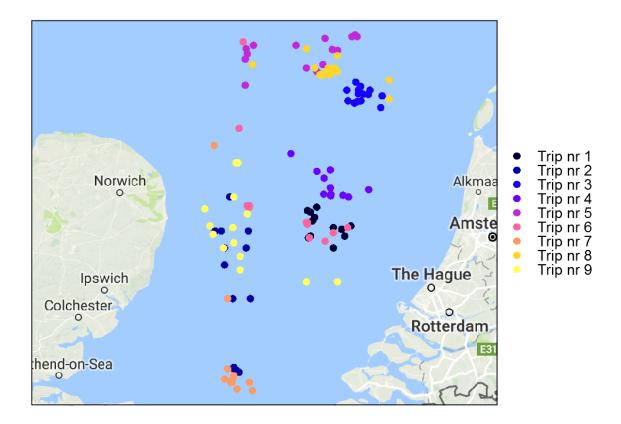


Figure 1. Locations of sampled hauls per sea trip

2.1.4 Collection of test-fish

Test-fish were collected during regular, semi-automatic catch-processing (Figure 2). In this process, catches are discharged from the cod-ends into a hopper (one hopper for each of the two cod-ends). From the hoppers, the catches are discharged into a central pit (not shown in Figure 2) from which the catch is transported by a conveyer belt onto the sorting belt. Marketable fish are manually collected from the sorting belt by the vessel's crew. At the end of the sorting belt, the remaining catch, including fish that are discarded, drops into a gutter that discharges back into the sea. All test-fish were randomly collected from the end of the sorting belt just before discarding (Figure 2).

Within each sea trip, fish were collected from multiple hauls to account for potential variation in fishing conditions and discards survival among hauls. To obtain representative samples from hauls and account for the potential effects of processing time on discards survival (Benoit et al., 2013), fish were collected as much as possible in equal numbers at both the start and the end of the catch-sorting process of each haul. For each sampled haul, the time at which catches were discharged in the hoppers and the subsequent times individual fish were collected, were recorded to determine catchprocessing time of individual fish.

During all nine sea trips, plaice were collected from six hauls per trip from the catches discharged in the port side hopper (since treatments to improve discards survival were applied to the starboard side hopper, see 2.2.1). For this purpose the catches in both hoppers were processed separately and appeared as two separate batches on the sorting belt. For these six hauls the processing sequence of the two hoppers was alternated between hauls to obtain an equal average catch-processing time across the collected test-fish. Plaice were consequently collected from three hauls that appeared first on the sorting belt and three hauls that appeared last on the sorting belt. For each haul 10 test-fish were randomly collected from the end of the sorting belt just before discarding, 5 at the start and 5 at the end of the catch-sorting process. This results in the collection of circa 60 test-fish per sea trip,

except for sea trips number 5 in which 80 test-fish were collected. In total 558 test-fish were collected for plaice (Table 4, page 14).

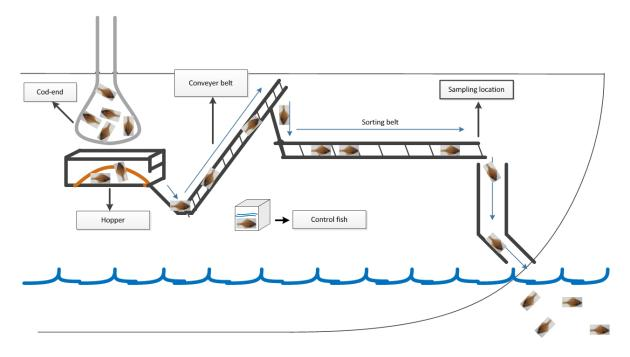


Figure 2. Schematic drawing of semi-automatic catch processing line on board of a pulse trawler. All fish collected from the catch for the survival experiment are collected at the location marked with 'sample location'.

Sole were collected during all nine sea trips. During six out of nine sea trips, sole were collected from three hauls for which the catches in the hoppers were processed together. During those trips 10 testfish per haul were collected at the end of the sorting belt, 5 from the start and 5 at the end of the catch-sorting process. During the other three sea trips (5, 6 and 7), measures to improve sole discards survival were tested (see 2.2.1) and test-fish for the conventional pulse-trawl fisheries were consequently collected from the port side hopper only. The order in which the hoppers were processed was alternated. For these three trips, 15 test-fish per haul were collected, alternating between hauls 7 or 8 at the start and end of the catch-sorting process. Both sampling procedures resulted in the collection 30 test-fish per sea trip and 270 test-fish for the entire experiment for sole.

By-catch species turbot, brill, thornback ray and spotted ray were collected from two to seven hauls per sea trip, depending on their availability in the catches. For these hauls the catches in the hoppers were processed at the same time and thus appeared as a single mixed batch on the sorting belt. For these species the number of undersized fish was limited in some of the sampled hauls. As a result it was not always possible to collect sufficient or equal numbers of test-fish strictly at the start and end of the catch-sorting process. Test-fish were in this case also collected during the entire catch sorting process.

During some sea trips mortalities among test-fish resulted in empty tanks in the monitoring units which were then utilized to collect additional test-fish. The numbers of test-fish collected per species and sea trips are presented in Table 4 (page 14).

2.1.5 Control-fish

In each of the nine sea trips and for each species tested, control-fish of the same species were deployed to separate potential effects of the experimental procedures on mortality from fisheriesinduced mortality. Before each of the nine sea trips, control-fish were transported from the research facilities to the vessel and taken on-board of the pulse-trawler. At the vessel control-fish were stored on deck in aerated 600L tanks with regularly renewed surface seawater. Only fish in visually observed good condition, well-fed and without visible injuries, were selected for use as control-fish. Control-fish were exposed to the exact same experimental procedures as the test-fish, including vitality assessment, tagging and housing in the monitoring units throughout the experiments. The number of control-fish deployed was approximately 30% of the number of test-fish per species (Table 4, page 14). Control-fish were obtained by commercial shrimp and pulse beam trawlers (<221kW) which had been requested to collect least damaged and undersized fish from short hauls. Control-fish were also collected during the sea trips with the pulse-trawlers for use in subsequent sea trips. In both cases collected fish were stored on-board in 600L containers filled with surface seawater which was aerated and regularly exchanged to maintain proper water quality. Prior to their use, control-fish were stored in tanks placed in a climate controlled room for at least three weeks. During this period, fisheriesinduced mortality levelled out while surviving fish could recover from injuries and regain good condition. Tanks with candidate control-fish were inspected daily for mortalities which were removed upon detection. During storage, fish were fed daily with live polychaete worms (Nereis spp) and dead, uncooked brown shrimps (Crangon crangon) to visually observed satiation.

Table 2. Vessel and gear specifics

Specifics		Vessel 1	Vessel 2	Vessel 3
Vessel	Engine power (Kw)	1471	1430	1470
	Gear	Sumwing pulse	Sumwing pulse	Sumwing pulse
	Number of gears	2	2	2
	Fishing speed (kn)	4.8	4.8	4.9
Beam (wing)	Width (m)	12	12	12
	Length (m)	1.1	1.1	1.1
	Total weight (kg)	2600	2740	2300
False ground rope	Туре	Rubber discs	Rubber discs	Rubber discs
	Length (m)	11.7	11	11.8
	Diameter (mm)	220	120	120
	Total weight (kg)	110	140	80
Electrodes	Number	22	24	26
	Туре	HFK	HFK	HFK
	Total length (m)	7.5	7.2	7.4
	Distance between	40.0	42.5	45.0
	electrodes (cm)			
	Length electrodes	3.0	3.2	4.4
	on seabed (pulse			
	field) (m)			
Conductor	Number	11	10	12
elements				
	Diameter (mm)	35	28	33
	Length (mm)	130	130	134
	Distance between	220	210	200
	elements (mm)			
Pulse	Power (kW/m)	6.0	5.3	7.3
	Width (µs)	340	390	330
	Frequency (Hz)	60	45	60
	Peak voltage over	60	60	60
	electrode (V)			
	Maximum exposure	1.2	1.3	1.7
	to pulse field (s)			
Trawl	Total length (m)	34	30	34
	Mesh size cod-end	80	80	80
	(mm)			
	Twine cod-end	Double knotted	Double knotted	Double knotted
	Twine thickness	4	3	3
	(mm)			

2.2 Assessment of fish condition and monitoring of survival

After collection from the sorting belt, test-fish were temporarily stored in 105L holding containers filled with seawater. The seawater in the holding containers was regularly renewed to maintain sufficient dissolved oxygen levels during storage. Upon completion of fish collection, fish were sequentially taken from the temporary holding containers to measure total length (TL: in cm below) and for vitality assessment and tagging. Fish were taken randomly from the holding containers in case more than the required number of fish had been collected. Vitality status of each individual fish was assessed by scoring vitality class, external damage and reflex impairment as described by Van der Reijden et al. (2017) and summarized in Table 3 (page 13). For thornback and spotted ray the protocols for external damage and reflex impairment scores in flatfish by Van der Reijden et al. (2017) were adapted (Table

Individual fish were tagged with Trovan Unique glass transponders (type ID100) to allow for identification of individuals throughout the experiments. Transponders were injected subcutaneously just behind the head using the IID100E injector. Upon completion of the vitality assessment and tagging, live fish were placed in 24 L tanks (see Experimental facilities) with a maximum of five (plaice and sole), three (turbot and brill), one or two small (<35cm) individuals (spotted rays) or one (thornback ray) fish per tank. Fish that were dead (defined as the absence of gill plate/spiracle movement in water and head-complex for more than 15 seconds, Table 3) at the moment of vitality assessment were recorded as dead at time zero. Dead fish were stored on ice and not replaced by live individuals.

Monitoring of survival and experimental conditions started after the first fish had been placed in the monitoring units. All tanks containing fish were inspected every 12 hours on-board and every 24 hours after transfer to the laboratory. Tanks were inspected for mortalities through or by lifting the transparent lid of the tanks by visual observation of fish movement. In case any mortalities were suspected to be present, these individuals were gently touched with a blunt plastic probe to provoke a behavioural response. Fish that showed no response were manually removed from the tank and dead was confirmed by visual observation of a 15 seconds absence of gill plate/spiracle movement in water and the 'head complex' reflex (Table 3). Lethargic fish were not removed. Dissolved oxygen concentration and saturation and water temperature were measured (Hach Lange Multimeter). Water flows to the individual tanks were increased if oxygen saturation was below 80%.

2.3 Experimental facilities

All test-fish collected during sea trips and control-fish were housed in four custom-built monitoring units installed on-board of the vessels. Each unit consisted of a stainless steel framework which holds 16 24L tanks (60 cm L x 40 cm W x 12 cm H), resulting in a total capacity of 64 tanks on a vessel. Each tank was equipped with an individual water supply. A central pump installed on the vessel continuously supplied surface seawater to the tanks. The water intake of this pump was approximately 2 meters below sea surface. Water flow rates to the tanks were installed at approximately two tank volumes per hour (1-1.5L⁻¹ min) to maintain proper water quality. Tanks were covered with transparent lids to limit water losses by sloshing while allowing for visual inspection of the fish. Upon return of the vessels in their home ports, the entire units were off-loaded and transported to the laboratory by road in a temperature controlled truck. Transport time ranged from one to three hours depending on the home port of the vessel. During transport each unit was placed inside a pumping tank partly filled with seawater and equipped with a submerged pump to supply water to each fish tank in the unit. Fish tanks discharged their effluents in the pumping tank, allowing for recirculation and aeration of the water. Upon arrival at the laboratory the fish tanks containing plaice and sole were manually stacked in racks. Turbot and brill were, grouped by species, stocked in tanks with a bottom surface area of 1 m². Rays were stocked in tanks of 2 m². All tanks were connected to a single water recirculation system consisting of a 440 L pumping tank and a 330 L trickling filter. Total system volume was approximately 3.2 m³ and continuously renewed with filtered water from the Eastern

Scheldt at a rate of 8.6 m³/d. All tanks were placed in a temperature controlled room with its temperature set at the actual North Sea surface water temperature at the time of test-fish collection. In the laboratory, all tanks were supplied with coarse sand as bottom substrate and the fish were fed daily to visually observed satiation with polychaete worms (Nereis spp) and uncooked brown shrimps (Crangon crangon). On-board, bottom substrate was not applied as in combination with the inevitable rocking of the vessels, sand would probably result in injuries through abrasion of the fish. Fish were not fed on-board as in our experience from previous discards survival studies they do not restart feeding until several days after catching while uneaten feed in the tanks would compromise water quality.

2.4 Data analysis

Survival, fish condition and sampling related time data were collected at the level of the individual fish. Fish were either dead or alive at the end of the survival monitoring period. Survival probabilities per treatment were estimated and tested for significant differences by multilevel linear logistic regression with sea trips, hauls and individual fish as subsequent levels. The resulting estimates and 95% confidence intervals for the odds ratios were back transformed in survival percentages per species. To account for imbalances in the number of observations per sea trip and to give sea trips equal weight in the analysis, the contribution of each individual fish was weighed according to the number of test-fish collected per sea trip.

For each fish that died during the course of survival monitoring, the survival time was recorded as the time (h) since collection from the catch. Survival curves presenting the development over time of survival within a group, were estimated using the non-parametric Kaplan-Meier estimator (Kaplan and Meier, 2012).

Discards survival per species was tested for differences among sea trips 1 to 9 by comparing the counts of dead and alive fish at the end of the survival monitoring in each sea trip using Chi-square when counts per grouping were >5. In all other cases, Fisher's exact test was used.

Fish condition of individual fish was expressed using a vitality index score with classes A, B, C and D (Table 3, page 13). Fish condition of a group of fish was expressed as the frequency of individual vitality index scores within the group. Per species, the survival probabilities per vitality index score was estimated and tested for significant differences by multilevel linear logistic regression with sea trips, hauls and individual fish as subsequent levels. Sea trips were given equal weight in the analysis. The resulting estimates and 95% confidence intervals for the odds ratios were back transformed in survival percentages per vitality index score class. A least significance difference (LSD) post-hoc analysis was used to estimate the level of significance between vitality index score classes in case a significant effect was detected for a species.

Catch-processing time was calculated for each individual test-fish as the time difference between discharging the catch in the hoppers and collection from the sorting belt. The effect of catchprocessing time on discards survival probability was tested per species using a binary mixed model with the continuous variable catch-processing time as fixed effect and the class variables sea trip and haul, nested in sea trip, as random effects.

The effect of catch-processing time on class variable vitality index score was tested per species by comparing mean values for the catch-processing times among vitality index score classes. For this test a linear mixed model (REML) with vitality class index as fixed effect and sea trip and haul, nested in sea trip, as random effects. A least significance difference (LSD) post-hoc analysis was used to estimate the level of significance between vitality index score classes in case a significant effect was detected for a species. In all cases the fiducial limit was set at 5%.

Table 3. Description of criteria to score vitality status (after Van der Reijden et al. (2017)).

Fish less lively, minor lesions and some scales missing, mucus layer affected up to 20% of skin surface area, some point haemorrhaging on the billind side. C Fish lethargic, intermediate lesions and some patches without scales, mucus layer affected up to 50% of skin surface area, several point haemorrhaging on the billind side. D Fish lethargic or dead, clear head haemorrhaging, major lesions and patches without scales, mucus layer affected for more than 50% of the skin surface area, significant point haemorrhaging on the billind side. Damage scores – All species (Damages marked with * were not scored for Thornback an Spotted rays, * * * was not scored for thornback rays) Damage Description (1 = present 0 = absent) Fin or wings Fins are damaged or split (including tail fin). Wings in case of rays. Damage to skin surface, scale or mucus layer at more than 50% of the dorsal body surface. Head haemorrhages* Presence of a haemorrhage in the head of the fish Presence of a hypodermic haemorrhage Intestines Intestines are protruding or are visible through damaged body tissue of the fish. Wound Presence of a wound such that flesh is visible. Reflex impairment scores – Platec, sole, turbot and Brill Reflex impairment scores – Platec, sole, turbot and Brill Description (1 = impaired no (clear) response within 5 s of observation: 0 = unimpaired cloavious responses within 5 s). Body flex Fish is held out of the water on the palm of the hand with its ventral side up. Fish actively tries to move head and tail towards each other or wriggle out of the hand. Righting Fish is held on the fingers of two hands with the dorsal side touching the water surface. When released the fish actively rights liseft under water. Evasion Fish is held underwater in an upright position by supporting its ventral side with the fingers and its dorsal side with the thumbs and index finger. Fish actively swims away. Stabilize Untouched fish tries to find a stable position flat on the bottom by rhythmic and swift movement of the fins an	Vitality index – All sp	ecies
Fish less lively, minor lesions and some scales missing, mucus layer affected up to 20% of skin surface area, some point haemorrhaging on the blind side. C Fish lethargic, intermediate lesions and some patches without scales, mucus layer affected up to 50% of skin surface area, several point haemorrhaging on the blind side. D Fish lethargic or dead, clear head haemorrhaging, major lesions and patches without scales, mucus layer affected for more than 50% of the skin surface area, significant point haemorrhaging on the blind side. Damage scores – All species (Demages marked with * were not scored for International States and States area, significant point haemorrhaging on the blind side. Damage scores – All species (Demages marked with * were not scored for International States and States area area, significant point haemorrhaging on the blind side. Damage scores – All species (Demages marked with * were not scored for International States and States area area area area area area area ar	Class	Description
affected up to 20% of skin surface area, some point haemorrhaging on the bilind side. C Fish lethargic, intermediate lesions and some patches without scales, mucus layer affected up to 50% of skin surface area, several point haemorrhaging on the bilind side. D Fish lethargic or dead, clear head haemorrhaging, major lesions and patches without scales, mucus layer affected for more than 50% of the skin surface area, significant point haemorrhaging on the bilind side. Damage scores – All species (Damages marked with * were not scored for Thornback an Spotted rays. * * was not scored for thornback rays) Damage Description (1 = present. 0 = absent) Fin or wings Fins are damaged or split (including tail fin). Wings in case of rays. 50%** Damage to skin surface, scale or mucus layer at more than 50% of the dorsal body surface. Head haemorrhages* Presence of a haemorrhage in the head of the fish Hypodermic haemorrhages Intestines Intestines are protruding or are visible through damaged body tissue of the fish. Wound Presence of a wound such that flesh is visible. Reflex impairment scores – Plaice, sole, turbot and Brill Reflex impairment scores – Plaice, sole, turbot and Brill Reflex impairment scores – Plaice, sole, turbot and Brill Reflex impairment scores – Plaice, sole, turbot and Brill Reflex impairment scores – Plaice, sole, turbot and Brill Reflex impairment scores – Plaice, sole, turbot and Brill Reflex impairment scores – Plaice, sole, turbot and Brill Reflex impairment scores – Plaice, sole, turbot and Brill Reflex impairment scores – Plaice, sole, turbot and Brill Reflex impairment scores – Plaice, sole, turbot and Brill Reflex impairment scores – Plaice, sole, turbot and Brill Reflex impairment scores – Plaice, sole, turbot and Brill Reflex impairment scores – Plaice, sole, turbot and Brill Reflex impairment scores – Plaice, sole, turbot and Brill Reflex impairment scores – Plaice, sole, turbot and Brill Reflex impairment scores – Plaice, sole, turbot and subject to the hand. Righting Fish is he	Α	Fish lively, no visible signs of loss of scale or mucus layer.
Dilind side. C Fish lethargic, intermediate lesions and some patches without scales, mucus layer affected up to 50% of skin surface area, several point haemorrhaging on the bilind side. D Fish lethargic or dead, clear head haemorrhaging, major lesions and patches without scales, mucus layer affected for more than 50% of the skin surface area, significant point haemorrhaging on the bilind side. Damage scores – All species (Damages marked with * were not scored for Thomback and Spotted rays. ** was not scored for thomback rays) Damage be skin surface area, significant point haemorrhaging on the bilind side. Damage scores – All species (Damages marked with * were not scored for Thomback and Spotted rays. ** was not scored for thomback rays) Damage be skin surface, scale or mucus layer at more than 50% of the dorsal body surface. Fin or wings Fins are damaged or split (including tail fin). Wings in case of rays. ** 500% ** Damage to skin surface, scale or mucus layer at more than 50% of the dorsal body surface. Head haemorrhages Presence of a haemorrhage in the head of the fish Presence of a hypodermic haemorrhage Intestines Intestines are protruding or are visible through damaged body tissue of the fish. Wound Presence of a wound such that flesh is visible. Reflex impairment scores – Platee, sole, turbot and Brill Reflex because the surface of the surface	В	Fish less lively, minor lesions and some scales missing, mucus layer
Fish lethargic, intermediate lesions and some patches without scales, mucus layer affected up to 50% of skin surface area, several point haemorrhaging on the blind side. D Fish lethargic or dead, clear head haemorrhaging, major lesions and patches without scales, mucus layer affected for more than 50% of the skin surface area, significant point haemorrhaging on the blind side. Damage scores – All species (Damages marked with * were not scored for Thornback an Spotted rays, * * was not scored for thornback rays) Description (1 = present, 0 = absent) Fin or wings Fin are damaged or split (including tail fin). Wings in case of rays, . * 50% * * Damage to skin surface, scale or mucus layer at more than 50% of the dorsal body surface. Head haemorrhages* Presence of a haemorrhage in the head of the fish Hybodermic haemorrhages Intestines Intestines are protruding or are visible through damaged body tissue of the fish. Wound Presence of a wound such that flesh is visible. Reflex impairment scores – Platice, sole, turbot and Brill Description (1 = impaired in o (clear) response within 5 s of observation, 0 unimpaired obvious response within 5 s). Body flex Fish is held out of the water on the palm of the hand with its ventral side up. Fish actively tries to move head and tail towards each other or wriggle out of the hand. Righting Fish is held on the fingers of two hands with the dorsal side touching the water surface. When released the fish actively rights itself under water. Fish is held underwater in an upright position by supporting its ventral side with the fingers and its dorsal side with the thumbs. When the thumbs are lifted the fish actively simpaired water. Fish is held on the fingers of two hands with the dorsal side touching the water surface, when released the fish actively rights itself under water. Fish is held on the fingers of two hands with the thumbs. When the thumbs are lifted the fish actively simpaired had been supporting the body at the back of the fail. The ray actively flaps its p		affected up to 20% of skin surface area, some point haemorrhaging on the
mucus layer affected up to 50% of skin surface area, several point haemorrhaging on the blind side. D Fish lethargic or dead, clear head haemorrhaging, major lesions and patches without scales, mucus layer affected for more than 50% of the skin surface area, significant point haemorrhaging on the blind side. Damage scores – All species (Damages marked with "were not scored for Thornback an Spotted rays," was not scored for thornback rays) Demose Description (1 = present 0 = absent) Fin or wings Fins are damaged or split (including tall fin). Wings in case of rays. >50%** Damage to skin surface, scale or mucus layer at more than 50% of the dorsal body surface. Head haemorrhages* Presence of a haemorrhage in the head of the fish Presence of a haemorrhage in the head of the fish Presence of a hypodermic haemorrhage Intestines Intestines are protruding or are visible through damaged body tissue of the fish. Wound Presence of a wound such that flesh is visible. Reflex impairment scores — Plaice, sole, turbot and Brill Reflex Description (1 = impaired in 0 (clear) response within 5 s of observation; 0 — unimpaired; obvious response within 5 s; of observation; 0 — unimpaired; obvious response within 5 s; Body flex Fish is held out of the water on the palm of the hand with its ventral side up. Fish actively tries to move head and tall towards each other or wriggle out of the hand. Righting Fish is held out of the water on the palm of the hand with the fingers and its dorsal side with the thumbs. When the thumbs are lifted the fish actively swims away. Fish is gently held by the tailfin between the thumb and index finger. Fish actively struggles free and swims away. Fish is gently held by the tailfin between the thumb and index finger. Fish actively struggles free and swims away. Fish is gently held by the tailfin between the thumb and point probable of the fish actively flaps its pectoral fins (wings). Wings Ray is held out of the water, dorsal side up with one hand supporting the body at the head of the ray		blind side.
Damage scores - All species (Damages marked with * were not scored for Thornback an Spotted rays. * Was not scored for thornback arys) Damage scores - All species (Damages marked with * were not scored for Thornback an Spotted rays. * * was not scored for thornback arys) Damage scores - All species (Damages marked with * were not scored for Thornback an Spotted rays. * * was not scored for thornback arys) Damage	С	Fish lethargic, intermediate lesions and some patches without scales,
Fish lethargic or dead, clear head haemorrhaging, major lesions and patches without scales, mucus layer affected for more than 50% of the skin surface area, significant point haemorrhaging on the blind side. Damage scores – All species (Damages marked with * were not scored for Thornback an Spotted rays, * * was not scored for thornback rays) Damage Describtion (1 = present 0 = absent) Fin or wings — Describtion (1 = present 0 = absent) Fin or wings — Describtion (1 = present 0 = absent) Fin or wings — Damage to skin surface, scale or mucus layer at more than 50% of the dorsal body surface. Head haemorrhages* — Presence of a haemorrhage in the head of the fish Presence of a hypodermic haemorrhage haemorrhage in the head of the fish Presence of a hypodermic haemorrhage in the head of the fish Presence of a wound such that flesh is visible. Reflex impairment scores — Plaice, sole, turbot and Brill Description (1 = impaired; no (clear) response within 5 s of observation: 0 sunimpatred; obvious response within 5 s) Body flex — Fish is held out of the water on the palm of the hand with its ventral side up. Fish actively tries to move head and tail towards each other or wriggle out of the hand. Righting — Fish is held on the fingers of two hands with the dorsal side touching the water surface. When released the fish actively rights itself under water. Evasion — Fish is held on the fingers and its dorsal side with the thumbs. When the thumbs are lifted the fish actively swims away. Stabilize — Untouched fish tries to find a stable position flat on the bottom by rhythmic and swift movement of the fins and/or body. Fish is gently held by the tailfin between the thumb and index finger. Fish actively struggles free and swims away. Fish moves its operculum or mouth during 5 s of observation while laying undisturbed under water. Reflex impairment scores — Thornback ray and Spotted ray Description (1 = impaired, no (clear) response within 5 s of observation to unimpaired; obvious response within 5 s of obs		mucus layer affected up to 50% of skin surface area, several point
patches without scales, mucus layer affected for more than 50% of the skin surface area, significant point haemorrhaging on the blind side. Damage scores – All species (Damages marked with * were not scored for Thornback an Spotted rays, ** was not scored for thornback rays) Damage Description (1 = present: 0 = absent) Fils or wings Fils are damaged or spilt (including tail fin). Wings in case of rays. >50% ** Damage to skin surface, scale or mucus layer at more than 50% of the dorsal body surface. Head haemorrhages* Presence of a haemorrhage in the head of the fish Hypodermic Presence of a hypodermic haemorrhage Intestines Intestines are protruding or are visible through damaged body tissue of the fish. Wound Presence of a wound such that flesh is visible. Reflex Description (1 = impaired: no (clear) response within 5 s of observation: 0 = uninspireds obvious response within 5 s). Body flex Fish is held out of the water on the palm of the hand with its ventral side up. Fish actively tries to move head and tail towards each other or wriggle out of the hand. Righting Fish is held on the fingers of two hands with the dorsal side touching the water surface. When released the fish actively rights itself under water. Evasion Fish is held underwater in an upright position by supporting its ventral side with the fingers and its dorsal side with the thumbs. When the thumbs are lifted the fish actively swims away. Stabilize Untouched fish tries to find a stable position flat on the bottom by rhythmic and swift movement of the fins and/or body. Fish is gently held by the tailfin between the thumb and index finger. Fish actively struggles free and swims away. Wings Fish is performed and the water, dorsal side up with one hand supporting the body at the base of the tail. The ray actively flaps its pectoral fins (wings). While in the water the ray is gently lapped on the head just behind the eyes with a blunt probe. The ray actively retracts its eyes. While resting on the bottom, the ray is gently held by t		haemorrhaging on the blind side.
surface area, significant point haemorrhaging on the blind side. Damage scores – All species (Damages marked with * were not scored for Thornback an Spotted rays, * * was not scored for thornback rays) Demage Description (1 = present: 0 = absent) Fin or wings Fins are damaged or split (including tail fin). Wings in case of rays. Damage to skin surface, scale or mucus layer at more than 50% of the dorsal body surface. Head haemorrhages* Presence of a haemorrhage in the head of the fish Presence of a hypodermic haemorrhage Intestines Intestines are protruding or are visible through damaged body tissue of the fish. Wound Presence of a wound such that flesh is visible. Reflex impairment scores – Platec, sole, turbot and Brill Reflex Description (1 = impaired: no (clear) response within 5 s of observation: 0 = unimpaired; obvious response within 5 s). Body flex Fish is held out of the water on the palm of the hand with its ventral side up. Fish actively tries to move head and tail towards each other or wriggle out of the hand. Righting Fish is held on the fingers of two hands with the dorsal side touching the water surface. When released the fish actively rights itself under water. Evasion Fish is held underwater in an upright position by supporting its ventral side with the fingers and its dorsal side with the thumbs. When the thumbs are lifted the fish actively simps away. Stabilize Untouched fish tries to find a stable position flat on the bottom by rhythmic and swift movement of the fins and/or body. Fish is gently held by the tailfin between the thumb and index finger. Fish actively sirugles free and swims away. Fish moves its operculum or mouth during 5 s of observation while laying undisturbed under water. Reflex impairment scores — Thornback ray and Spotted ray Description (1 = impaired: no (clear) response within 5 s of observation to = unimpaired; obvious response within 5 s). Ray is held out of the water, dorsal side up with one hand supporting the body at the base of the tail. The ray	D	Fish lethargic or dead, clear head haemorrhaging, major lesions and
Damage scores — All species (Damages marked with * were not scored for Thornback an Spotted rays, ** was not scored for thornback rays) Damage — Description (1 = present 0 = absent) Fin or wings — Fins are damaged or split (including tail fin). Wings in case of rays. >50%** — Damage to skin surface, scale or mucus layer at more than 50% of the dorsal body surface. Presence of a haemorrhage in the head of the fish Presence of a haemorrhage in the head of the fish Presence of a hypodermic haemorrhage Intestines — Intestines are protruding or are visible through damaged body tissue of the fish. Wound — Presence of a wound such that flesh is visible. Reflex Impairment scores — Plaice, sole, turbot and Britil Description (1 = impaired no (clear) response within 5 s of observation: 0 = unimpaired; obvious response within 5 s). Fish is held out of the water on the palm of the hand with its ventral side up. Fish actively tries to move head and tail towards each other or wriggle out of the hand. Righting — Fish is held on the fingers of two hands with the dorsal side touching the water surface. When released the fish actively rights itself under water. Evasion — Fish is held underwater in an upright position by supporting its ventral side with the fingers and its dorsal side with the thumbs. When the thumbs are lifted the fish actively swims away. Stabilize — Untouched fish tries to find a stable position flat on the bottom by rhythmic and swift movement of the fins and/or body. Fish is gently held by the tailifin between the thumb and index finger. Fish actively struggles free and swims away. Reflex impairment scores — Thornback ray and Spotted ray Description (1 = impaired; no (clear) response within 5 s of observation to a unimpaired; obvious response within 5 s of observation the body at the base of the tail. The ray actively flaps its pectoral fins (wings). While in the water the ray is gently held by the tail. When the tail is lifted, the observer notices more resistance than caused by the weight		patches without scales, mucus layer affected for more than 50% of the skin
Damage Description (1 = present: 0 = absent) Fin or wings Fins are damaged or split (including tail fin). Wings in case of rays. >50%*** Damage to skin surface, scale or mucus layer at more than 50% of the dorsal body surface. Head haemorrhages** Presence of a haemorrhage in the head of the fish Hypodermic haemorrhages Intestines Intestines are protruding or are visible through damaged body tissue of the fish. Wound Presence of a wound such that flesh is visible. Reflex impairment scores — Plaice, sole, turbot and Brill Description (1 = impaired no (clear) response within 5 s of observation: 0 = unimpaired, obvious response within 5 s. Body flex Fish is held out of the water on the palm of the hand with its ventral side up. Fish actively tries to move head and tail towards each other or wriggle out of the hand. Righting Fish is held on the fingers of two hands with the dorsal side touching the water surface. When released the fish actively rights itself under water. Evasion Fish is held underwater in an upright position by supporting its ventral side with the fingers and its dorsal side with the thumbs. When the thumbs are lifted the fish actively swims away. Stabilize Untouched fish tries to find a stable position flat on the bottom by rhythmic and swift movement of the fins and/or body. Tail grab Fish is gently held by the tailfin between the thumb and index finger. Fish actively struggles free and swims away. Wings Ray is held out of the water, dorsal side up with one hand supporting the body at the head of the ray and the other hand supporting the body at the head of the ray and the other hand supporting the body at the head of the ray and the other hand supporting the body at the head of the ray and the other hand supporting the body at the head of the ray as it fler and sucks its body to the bottom of the tank. While resting on the bottom, the ray is gently held by the tail. When the tail is lifted, the observer notices more resistance than caused by the weight of the ray: as if the ray suc		surface area, significant point haemorrhaging on the blind side.
Personage Description (1 present: 0 absent) Fin or wings Fins are damaged or split (including tail fin). Wings in case of rays. >50%** Damage to skin surface, scale or mucus layer at more than 50% of the dorsal body surface. Head haemorrhages* Presence of a haemorrhage in the head of the fish Presence of a hypodermic haemorrhage haemorrhage Intestines Intestines are protruding or are visible through damaged body tissue of the fish. Wound Presence of a wound such that flesh is visible. Reflex impairment scores — Plaice, sole, turbot and Britil Description (1 = impaired no (clear) response within 5 s of observation: 0 = unimpaired obvious response within 5 s) Body flex Fish is held out of the water on the palm of the hand with its ventral side up. Fish actively tries to move head and tail towards each other or wriggle out of the hand. Righting Fish is held on the fingers of two hands with the dorsal side touching the water surface. When released the fish actively rights itself under water. Evasion Fish is held underwater in an upright position by supporting its ventral side with the fingers and its dorsal side with the thumbs. When the thumbs are lifted the fish actively swims away. Stabilize Untouched fish tries to find a stable position flat on the bottom by rhythmic and swift movement of the fins and/or body. Fish is gently held by the tailfin between the thumb and index finger. Fish actively struggles free and swims away. Fish moves its operculum or mouth during 5 s of observation while laying undisturbed under water. Reflex Impairment scores — Thornback ray and Spotted ray Description (1 = impaired no (clear) response within 5 s of observation: 0 = unimpaired obvious response within 5 s) Wings Ray is held out of the water, dorsal side up with one hand supporting the body at the head of the ray and the other hand supporting the body at the head of the ray and the other hand supporting the body at the base of the tail. The ray actively flaps its pectoral fins (wings). While resting	Damage scores – All s	species (Damages marked with * were not scored for Thornback an Spotted
Personage Description (1 present: 0 absent) Fin or wings Fins are damaged or split (including tail fin). Wings in case of rays. >50%** Damage to skin surface, scale or mucus layer at more than 50% of the dorsal body surface. Head haemorrhages* Presence of a haemorrhage in the head of the fish Presence of a hypodermic haemorrhage haemorrhage Intestines Intestines are protruding or are visible through damaged body tissue of the fish. Wound Presence of a wound such that flesh is visible. Reflex impairment scores — Plaice, sole, turbot and Britil Description (1 = impaired no (clear) response within 5 s of observation: 0 = unimpaired obvious response within 5 s) Body flex Fish is held out of the water on the palm of the hand with its ventral side up. Fish actively tries to move head and tail towards each other or wriggle out of the hand. Righting Fish is held on the fingers of two hands with the dorsal side touching the water surface. When released the fish actively rights itself under water. Evasion Fish is held underwater in an upright position by supporting its ventral side with the fingers and its dorsal side with the thumbs. When the thumbs are lifted the fish actively swims away. Stabilize Untouched fish tries to find a stable position flat on the bottom by rhythmic and swift movement of the fins and/or body. Fish is gently held by the tailfin between the thumb and index finger. Fish actively struggles free and swims away. Fish moves its operculum or mouth during 5 s of observation while laying undisturbed under water. Reflex Impairment scores — Thornback ray and Spotted ray Description (1 = impaired no (clear) response within 5 s of observation: 0 = unimpaired obvious response within 5 s) Wings Ray is held out of the water, dorsal side up with one hand supporting the body at the head of the ray and the other hand supporting the body at the head of the ray and the other hand supporting the body at the base of the tail. The ray actively flaps its pectoral fins (wings). While resting		
Fins are damaged or split (including tail fin). Wings in case of rays. >50%** Damage to skin surface, scale or mucus layer at more than 50% of the dorsal body surface. Presence of a haemorrhage in the head of the fish Presence of a haemorrhage in the head of the fish Presence of a hypodermic haemorrhage Intestines intestines are protruding or are visible through damaged body tissue of the fish. Wound Presence of a wound such that flesh is visible. Reflex impairment scores – Platee, sole, turbot and Brill Description (1 = impaired in o (clear) response within 5 s of observation: 0 tunimpaired obvious response within 5 s). Body flex Fish is held out of the water on the palm of the hand with its ventral side up. Fish actively tries to move head and tail towards each other or wriggle out of the hand. Righting Fish is held on the fingers of two hands with the dorsal side touching the water surface. When released the fish actively rights litself under water. Evasion Fish is held underwater in an upright position by supporting its ventral side with the fingers and its dorsal side with the thumbs. When the thumbs are lifted the fish actively swims away. Stabilize Untouched fish tries to find a stable position flat on the bottom by rhythmic and swift movement of the fins and/or body. Tail grab Fish is gently held by the tailfin between the thumb and index finger. Fish actively struggles free and swims away. Reflex Impairment scores – Thornback ray and Spotted ray Reflex Description (1 = impaired: no (clear) response within 5 s of observation: 0 = unimpaired: obvious response within 5 s). Wings Ray is held out of the water, dorsal side up with one hand supporting the body at the head of the ray and the other hand supporting the body at the head of the ray and the other hand supporting the body at the head of the ray and the other hand supporting the body at the head of the ray actively flapsed on the head just behind the eyes with a blunt probe. The ray actively retracts its eyes. Stabilize While resting		
Damage to skin surface, scale or mucus layer at more than 50% of the dorsal body surface. Head haemorrhages* Presence of a haemorrhage in the head of the fish Phypodermic haemorrhages Intestines intestines are protruding or are visible through damaged body tissue of the fish. Wound Presence of a wound such that flesh is visible. Reflex impairment scores – Plate, sole, turbot and Brill Personse within 5 s of observation. O unimpaired: obvious response within 5 s of observation. O unimpaired: obvious response within 5 s). Body flex Fish is held out of the water on the palm of the hand with its ventral side up. Fish actively tries to move head and tail towards each other or wriggle out of the hand. Righting Fish is held on the fingers of two hands with the dorsal side touching the water surface. When released the fish actively rights itself under water. Evasion Fish is held underwater in an upright position by supporting its ventral side with the fingers and its dorsal side with the thumbs. When the thumbs are lifted the fish actively swims away. Stabilize Untouched fish tries to find a stable position flat on the bottom by rhythmic and swift movement of the fins and/or body. Tail grab Fish is gently held by the tailfin between the thumb and index finger. Fish actively struggles free and swims away. Fish moves its operculum or mouth during 5 s of observation while laying undisturbed under water. Reflex Description (1 = impaired: no (clear) response within 5 s of observation; 0 = unimpaired; obvious response within 5 s). Wings Ray is held out of the water, dorsal side up with one hand supporting the body at the head of the ray and the other hand supporting the body at the head of the ray and the other hand supporting the body at the head of the ray and the other hand supporting the body at the head of the ray and the other hand supporting the body at the head of the ray and the other hand supporting the body at the head of the ray and the other hand supporting the body at the head of the ray and the othe		
dorsal body surface. Head haemorrhages* Presence of a haemorrhage in the head of the fish Hypodermic haemorrhages Intestines Intestines are protruding or are visible through damaged body tissue of the fish. Wound Presence of a wound such that flesh is visible. Reflex impairment scores — Plaice, sole, turbot and Brill Description (1 = impaired; no (clear) response within 5 s of observation; 0 = unimpaired; obvious response within 5 s). Body flex Fish is held out of the water on the palm of the hand with its ventral side up. Fish actively tries to move head and tall towards each other or wriggle out of the hand. Righting Fish is held on the fingers of two hands with the dorsal side touching the water surface. When released the fish actively rights itself under water. Evasion Fish is held underwater in an upright position by supporting its ventral side with the fingers and its dorsal side with the thumbs. When the thumbs are lifted the fish actively swims away. Stabilize Untouched fish tries to find a stable position flat on the bottom by rhythmic and swift movement of the fins and/or body. Tail grab Fish is gently held by the tailfin between the thumb and index finger. Fish actively struggles free and swims away. Fish moves its operculum or mouth during 5 s of observation while laying undisturbed under water. Reflex impairment scores — Thornback ray and Spotted ray Description (1 = impaired; no (clear) response within 5 s) of observation; 0 = unimpaired; obvious response within 5 s.) Wings Ray is held out of the water, dorsal side up with one hand supporting the body at the head of the ray and the other hand supporting the body at the base of the tail. The ray actively flaps its pectoral fins (wings). Eye retraction While in the water the ray is gently tapped on the head just behind the eyes with a blunt probe. The ray actively retracts its eyes. Stabilize While resting on the bottom, the ray is gently held by the tail. When the tail is lifted, the observer notices more resistance than caused by the	•	
Head haemorrhages* Hypodermic haemorrhages Intestines Intestines are protruding or are visible through damaged body tissue of the fish. Wound Presence of a wound such that flesh is visible. Reflex Impairment scores - Plaice, sole, turbot and Brill Description (1 = impaired: no (clear) response within 5 s of observation: 0 - unimpaired: obvious response within 5 s). Body flex Fish is held out of the water on the palm of the hand with its ventral side up. Fish actively tries to move head and tail towards each other or wriggle out of the hand. Righting Fish is held on the fingers of two hands with the dorsal side touching the water surface. When released the fish actively rights itself under water. Evasion Fish is held underwater in an upright position by supporting its ventral side with the fingers and its dorsal side with the thumbs. When the thumbs are lifted the fish actively swims away. Stabilize Untouched fish tries to find a stable position flat on the bottom by rhythmic and swift movement of the fins and/or body. Fish is gently held by the tailfin between the thumb and index finger. Fish actively struggles free and swims away. Reflex Impairment scores - Thornback ray and Spotted ray Description (1 = impaired: no (clear) response within 5 s of observation: 0 - unimpaired: obvious response within 5 s). Wings Ray is held out of the water, dorsal side up with one hand supporting the body at the head of the ray and the other hand supporting the body at the head of the ray and the other hand supporting the body at the head of the ray and the other hand supporting the body at the head of the ray and the other hand supporting the body at the head of the ray and the other hand supporting the body at the head of the ray and the other hand supporting the body at the head of the ray and the other hand supporting the body at the head of the ray and the other hand supporting the body at the head of the ray socked its pectoral fins (wings). Eye retraction While resting on the bottom, the ray is gently held by	7 0070	
Hypodermic haemorrhages Intestines Intestines Intestines intestines intestines are protruding or are visible through damaged body tissue of the fish. Wound Presence of a wound such that flesh is visible. Reflex impairment scores — Plaice, sole, turbot and Brill Reflex Description (1 = impaired no (clear) response within 5 s of observation. O sunimpaired: obvious response within 5 s). Body flex Fish is held out of the water on the palm of the hand with its ventral side up. Fish actively tries to move head and tail towards each other or wriggle out of the hand. Righting Fish is held on the fingers of two hands with the dorsal side touching the water surface. When released the fish actively rights itself under water. Evasion Fish is held underwater in an upright position by supporting its ventral side with the fingers and its dorsal side with the thumbs. When the thumbs are lifted the fish actively swims away. Stabilize Untouched fish tries to find a stable position flat on the bottom by rhythmic and swift movement of the fins and/or body. Fish is gently held by the tailfin between the thumb and index finger. Fish actively struggles free and swims away. Head complex Fish moves its operculum or mouth during 5 s of observation while laying undisturbed under water. Reflex impairment scores — Thornback ray and Spotted ray Description (1 = impaired no (clear) response within 5 s of observation; 0 = unimpaired; obvious response within 5 s). Wings Ray is held out of the water, dorsal side up with one hand supporting the body at the head of the ray and the other hand supporting the body at the head of the ray and the other hand supporting the body at the head of the ray and the other hand supporting the body at the hease of the tail. The ray actively retracts its eyes. Eye retraction While in the water the ray is gently held by the tail. When the tail is lifted, the observer notices more resistance than caused by the weight of the ray; as if the ray sucks its body to the bottom of the tank.	Head haemorrhages*	
Intestines Intestines are protruding or are visible through damaged body tissue of the fish. Wound Presence of a wound such that flesh is visible. Reflex Impairment scores – Plaice, sole, turbot and Brill Pescription (1 = impaired: no (clear) response within 5 s of observation; 0 = unimpaired; obvious response within 5 s). Body flex Fish is held out of the water on the palm of the hand with its ventral side up. Fish actively tries to move head and tail towards each other or wriggle out of the hand. Righting Fish is held on the fingers of two hands with the dorsal side touching the water surface. When released the fish actively rights itself under water. Evasion Fish is held underwater in an upright position by supporting its ventral side with the fingers and its dorsal side with the thumbs. When the thumbs are lifted the fish actively swims away. Stabilize Untouched fish tries to find a stable position flat on the bottom by rhythmic and swift movement of the fins and/or body. Tail grab Fish is gently held by the tailfin between the thumb and index finger. Fish actively struggles free and swims away. Head complex Fish moves its operculum or mouth during 5 s of observation while laying undisturbed under water. Reflex impairment scores — Thornback ray and Spotted ray Description (1 = impaired: no (clear) response within 5 s of observation; 0 = unimpaired: obvious response within 5 s). Wings Ray is held out of the water, dorsal side up with one hand supporting the body at the base of the tail. The ray actively flaps its pectoral fins (wings). Eye retraction While in the water the ray is gently tapped on the head just behind the eyes with a blunt probe. The ray actively retracts its eyes. Stabilize While resting on the bottom, the ray is gently held by the tail. When the tail is lifted, the observer notices more resistance than caused by the weight of the ray: as if the ray sucks its body to the bottom of the tank.		9
Intestines Intestines are protruding or are visible through damaged body tissue of the fish. Wound Presence of a wound such that flesh is visible. Reflex Impairment scores – Plaice, sole, turbot and Brill Reflex Description (1 = impaired; no (clear) response within 5 s of observation; 0 = unimpaired; obvious response within 5 s) Body flex Fish is held out of the water on the palm of the hand with its ventral side up. Fish actively tries to move head and tail towards each other or wriggle out of the hand. Righting Fish is held on the fingers of two hands with the dorsal side touching the water surface. When released the fish actively rights itself under water. Evasion Fish is held underwater in an upright position by supporting its ventral side with the fingers and its dorsal side with the thumbs. When the thumbs are lifted the fish actively swims away. Stabilize Untouched fish tries to find a stable position flat on the bottom by rhythmic and swift movement of the fins and/or body. Tail grab Fish is gently held by the tailfin between the thumb and index finger. Fish actively struggles free and swims away. Head complex Fish moves its operculum or mouth during 5 s of observation while laying undisturbed under water. Reflex Impairment scores – Thornback ray and Spotted ray Description (1 = impaired; no (clear) response within 5 s of observation; 0 = unimpaired; obvious response within 5 s). Wings Ray is held out of the water, dorsal side up with one hand supporting the body at the head of the ray and the other hand supporting the body at the head of the ray and the other hand supporting the body at the head of the ray and the other hand supporting the body at the base of the tail. The ray actively flaps its pectoral fins (wings). Eye retraction While in the water the ray is gently tapped on the head just behind the eyes with a blunt probe. The ray actively retracts its eyes. While resting on the bottom, the ray is gently held by the tail. When the tail is lifted, the observer notices more resistance	* *	resence of a hypoderniic naemormage
fish. Wound Presence of a wound such that flesh is visible. Reflex impairment scores – Plaice, sole, turbot and Brill Description (1 = impaired: no (clear) response within 5 s of observation: 0 = unimpaired: obvious response within 5 s) Body flex Fish is held out of the water on the palm of the hand with its ventral side up. Fish actively tries to move head and tail towards each other or wriggle out of the hand. Fish is held on the fingers of two hands with the dorsal side touching the water surface. When released the fish actively rights itself under water. Evasion Fish is held underwater in an upright position by supporting its ventral side with the fingers and its dorsal side with the thumbs. When the thumbs are lifted the fish actively swims away. Stabilize Untouched fish tries to find a stable position flat on the bottom by rhythmic and swift movement of the fins and/or body. Tail grab Fish is gently held by the tailfin between the thumb and index finger. Fish actively struggles free and swims away. Head complex Fish moves its operculum or mouth during 5 s of observation while laying undisturbed under water. Reflex impairment scores – Thornback ray and Spotted ray Description (1 = impaired: no (clear) response within 5 s) Wings Ray is held out of the water, dorsal side up with one hand supporting the body at the head of the ray and the other hand supporting the body at the head of the ray and the other hand supporting the body at the head of the ray and the other hand supporting the body at the base of the tail. The ray actively flaps its pectoral fins (wings). Eye retraction While in the water the ray is gently tapped on the head just behind the eyes with a blunt probe. The ray actively retracts its eyes. While resting on the bottom, the ray is gently held by the tail. When the tail is lifted, the observer notices more resistance than caused by the weight of the ray: as if the ray sucks its body to the bottom of the tank.	-	Intestines are pretruding or are visible through damaged body tissue of the
Reflex impairment scores – Plaice, sole, turbot and Brill Reflex Description (1 = impaired: no (clear) response within 5 s of observation: 0 - unimpaired: obvious response within 5 s) Body flex Fish is held out of the water on the palm of the hand with its ventral side up. Fish actively tries to move head and tail towards each other or wriggle out of the hand. Righting Fish is held on the fingers of two hands with the dorsal side touching the water surface. When released the fish actively rights itself under water. Evasion Fish is held underwater in an upright position by supporting its ventral side with the fingers and its dorsal side with the thumbs. When the thumbs are lifted the fish actively swims away. Stabilize Untouched fish tries to find a stable position flat on the bottom by rhythmic and swift movement of the fins and/or body. Fish is gently held by the tailfin between the thumb and index finger. Fish actively struggles free and swims away. Head complex Fish moves its operculum or mouth during 5 s of observation while laying undisturbed under water. Reflex impairment scores – Thornback ray and Spotted ray Description (1 = impaired; no (clear) response within 5 s of observation; 0 = unimpaired; obvious response within 5 s). Wings Ray is held out of the water, dorsal side up with one hand supporting the body at the head of the ray and the other hand supporting the body at the head of the ray and the other hand supporting the body at the head of the ray and the other hand supporting the body at the head of the ray and the other hand supporting the body at the head of the ray and the other hand supporting the body at the head of the ray and the other hand supporting the body at the head of the ray and the other hand supporting the body at the base of the tail. The ray actively flaps its pectoral fins (wings). Eye retraction While in the water the ray is gently held by the tail. When the tail is lifted, the observer notices more resistance than caused by the weight of the ray: as if the	IIItestilles	
Reflex impairment scores — Plaice, sole, turbot and Brill Reflex Description (1 = Impaired: no (clear) response within 5 s of observation: 0 = unimpaired: obvious response within 5 s). Body flex Fish is held out of the water on the palm of the hand with its ventral side up. Fish actively tries to move head and tail towards each other or wriggle out of the hand. Righting Fish is held on the fingers of two hands with the dorsal side touching the water surface. When released the fish actively rights itself under water. Evasion Fish is held underwater in an upright position by supporting its ventral side with the fingers and its dorsal side with the thumbs. When the thumbs are lifted the fish actively swims away. Stabilize Untouched fish tries to find a stable position flat on the bottom by rhythmic and swift movement of the fins and/or body. Fish is gently held by the tailfin between the thumb and index finger. Fish actively struggles free and swims away. Head complex Fish moves its operculum or mouth during 5 s of observation while laying undisturbed under water. Reflex impairment scores — Thornback ray and Spotted ray Description (1 = Impaired: no (clear) response within 5 s of observation: 0 = unimpaired: obvious response within 5 s). Wings Ray is held out of the water, dorsal side up with one hand supporting the body at the head of the ray and the other hand supporting the body at the head of the ray and the other hand supporting the body at the head of the ray and the other hand supporting the body at the head of the ray and the other hand supporting the body at the head of the ray and the other hand supporting the body at the head of the ray and the other hand supporting the body at the head of the ray and the other hand supporting the body at the base of the tail. The ray actively flaps its pectoral fins (wings). While in the water the ray is gently tapped on the head just behind the eyes with a blunt probe. The ray actively retracts its eyes. While resting on the bottom, the ray is gentl	Mound	
Bedy flex Description (1 = impaired; no (clear) response within 5 s of observation; 0 = unimpaired; obvious response within 5 s) Body flex		
Evasion Fish is held out of the water on the palm of the hand with its ventral side up. Fish actively tries to move head and tail towards each other or wriggle out of the hand. Righting Fish is held on the fingers of two hands with the dorsal side touching the water surface. When released the fish actively rights itself under water. Evasion Fish is held underwater in an upright position by supporting its ventral side with the fingers and its dorsal side with the thumbs. When the thumbs are lifted the fish actively swims away. Stabilize Untouched fish tries to find a stable position flat on the bottom by rhythmic and swift movement of the fins and/or body. Tail grab Fish is gently held by the tailfin between the thumb and index finger. Fish actively struggles free and swims away. Head complex Fish moves its operculum or mouth during 5 s of observation while laying undisturbed under water. Reflex impairment scores – Thornback ray and Spotted ray Description (1 = impaired: no (clear) response within 5 s of observation: 0 = unimpaired: obvious response within 5 s). Wings Ray is held out of the water, dorsal side up with one hand supporting the body at the head of the ray and the other hand supporting the body at the base of the tail. The ray actively flaps its pectoral fins (wings). Eye retraction While in the water the ray is gently held by the tail. When the tail is lifted, the observer notices more resistance than caused by the weight of the ray; as if the ray sucks its body to the bottom of the tank. Tail grab While resting on the bottom the ray is gently held by the tail. When the tail		
Fish is held out of the water on the palm of the hand with its ventral side up. Fish actively tries to move head and tail towards each other or wriggle out of the hand. Righting Fish is held on the fingers of two hands with the dorsal side touching the water surface. When released the fish actively rights itself under water. Fish is held underwater in an upright position by supporting its ventral side with the fingers and its dorsal side with the thumbs. When the thumbs are lifted the fish actively swims away. Stabilize Untouched fish tries to find a stable position flat on the bottom by rhythmic and swift movement of the fins and/or body. Tail grab Fish is gently held by the tailfin between the thumb and index finger. Fish actively struggles free and swims away. Head complex Fish moves its operculum or mouth during 5 s of observation while laying undisturbed under water. Reflex impairment scores — Thornback ray and Spotted ray Description (1 = impaired; no (clear) response within 5 s of observation; 0 = unimpaired; obvious response within 5 s). Wings Ray is held out of the water, dorsal side up with one hand supporting the body at the head of the ray and the other hand supporting the body at the base of the tail. The ray actively flaps its pectoral fins (wings). Eye retraction While in the water the ray is gently tapped on the head Just behind the eyes with a blunt probe. The ray actively retracts its eyes. Stabilize While resting on the bottom, the ray is gently held by the tail. When the tail is lifted, the observer notices more resistance than caused by the weight of the ray; as if the ray sucks its body to the bottom of the tank.	Reflex	
up. Fish actively tries to move head and tail towards each other or wriggle out of the hand. Righting Fish is held on the fingers of two hands with the dorsal side touching the water surface. When released the fish actively rights itself under water. Evasion Fish is held underwater in an upright position by supporting its ventral side with the fingers and its dorsal side with the thumbs. When the thumbs are lifted the fish actively swims away. Stabilize Untouched fish tries to find a stable position flat on the bottom by rhythmic and swift movement of the fins and/or body. Fish is gently held by the tailfin between the thumb and index finger. Fish actively struggles free and swims away. Head complex Fish moves its operculum or mouth during 5 s of observation while laying undisturbed under water. Reflex impairment scores — Thornback ray and Spotted ray Reflex Description (1 = impaired; no (clear) response within 5 s of observation; 0 = unimpaired; obvious response within 5 s). Wings Ray is held out of the water, dorsal side up with one hand supporting the body at the head of the ray and the other hand supporting the body at the head of the ray and the other hand supporting the body at the head of the ray and the other hand supporting the body at the head of the ray and the other hand supporting the body at the base of the tail. The ray actively flaps its pectoral fins (wings). Eye retraction While in the water the ray is gently tapped on the head just behind the eyes with a blunt probe. The ray actively retracts its eyes. Stabilize While resting on the bottom, the ray is gently held by the tail. When the tail is lifted, the observer notices more resistance than caused by the weight of the ray; as if the ray sucks its body to the bottom of the tank.	Dady flav	
out of the hand. Righting Fish is held on the fingers of two hands with the dorsal side touching the water surface. When released the fish actively rights itself under water. Evasion Fish is held underwater in an upright position by supporting its ventral side with the fingers and its dorsal side with the thumbs. When the thumbs are lifted the fish actively swims away. Stabilize Untouched fish tries to find a stable position flat on the bottom by rhythmic and swift movement of the fins and/or body. Tail grab Fish is gently held by the tailfin between the thumb and index finger. Fish actively struggles free and swims away. Head complex Fish moves its operculum or mouth during 5 s of observation while laying undisturbed under water. Reflex impairment scores — Thornback ray and Spotted ray Description (1 = impaired; no (clear) response within 5 s of observation; 0 = unimpaired; obvious response within 5 s). Wings Ray is held out of the water, dorsal side up with one hand supporting the body at the head of the ray and the other hand supporting the body at the head of the ray and the other hand supporting the body at the base of the tail. The ray actively flaps its pectoral fins (wings). Eye retraction While in the water the ray is gently tapped on the head just behind the eyes with a blunt probe. The ray actively retracts its eyes. Stabilize While resting on the bottom, the ray is gently held by the tail. When the tail is lifted, the observer notices more resistance than caused by the weight of the ray; as if the ray sucks its body to the bottom of the tank.	воду пех	
Fish is held on the fingers of two hands with the dorsal side touching the water surface. When released the fish actively rights itself under water. Fish is held underwater in an upright position by supporting its ventral side with the fingers and its dorsal side with the thumbs. When the thumbs are lifted the fish actively swims away. Stabilize Untouched fish tries to find a stable position flat on the bottom by rhythmic and swift movement of the fins and/or body. Tail grab Fish is gently held by the tailfin between the thumb and index finger. Fish actively struggles free and swims away. Fish moves its operculum or mouth during 5 s of observation while laying undisturbed under water. Reflex impairment scores – Thornback ray and Spotted ray Description (1 = impaired; no (clear) response within 5 s). Wings Ray is held out of the water, dorsal side up with one hand supporting the body at the head of the ray and the other hand supporting the body at the head of the ray and the other hand supporting the body at the head of the ray actively flaps its pectoral fins (wings). Eye retraction While in the water the ray is gently tapped on the head just behind the eyes with a blunt probe. The ray actively retracts its eyes. Stabilize While resting on the bottom, the ray is gently held by the tail. When the tail is lifted, the observer notices more resistance than caused by the weight of the ray; as if the ray sucks its body to the bottom of the tank.		
water surface. When released the fish actively rights itself under water. Fish is held underwater in an upright position by supporting its ventral side with the fingers and its dorsal side with the thumbs. When the thumbs are lifted the fish actively swims away. Stabilize Untouched fish tries to find a stable position flat on the bottom by rhythmic and swift movement of the fins and/or body. Fish is gently held by the tailfin between the thumb and index finger. Fish actively struggles free and swims away. Head complex Fish moves its operculum or mouth during 5 s of observation while laying undisturbed under water. Reflex impairment scores — Thornback ray and Spotted ray Reflex Description (1 = impaired; no (clear) response within 5 s of observation; 0 — unimpaired; obvious response within 5 s). Wings Ray is held out of the water, dorsal side up with one hand supporting the body at the head of the ray and the other hand supporting the body at the head of the ray and the other hand supporting the body at the head of the ray actively flaps its pectoral fins (wings). Eye retraction While in the water the ray is gently tapped on the head just behind the eyes with a blunt probe. The ray actively retracts its eyes. Stabilize While resting on the bottom, the ray is gently held by the tail. When the tail is lifted, the observer notices more resistance than caused by the weight of the ray; as if the ray sucks its body to the bottom of the tank. Tail grab While resting on the bottom the ray is gently held by the tail. When the tail	D'alai'a	
Fish is held underwater in an upright position by supporting its ventral side with the fingers and its dorsal side with the thumbs. When the thumbs are lifted the fish actively swims away. Stabilize Untouched fish tries to find a stable position flat on the bottom by rhythmic and swift movement of the fins and/or body. Tail grab Fish is gently held by the tailfin between the thumb and index finger. Fish actively struggles free and swims away. Head complex Fish moves its operculum or mouth during 5 s of observation while laying undisturbed under water. Reflex impairment scores — Thornback ray and Spotted ray Reflex Description (1 = impaired; no (clear) response within 5 s of observation; 0 = unimpaired; obvious response within 5 s). Wings Ray is held out of the water, dorsal side up with one hand supporting the body at the head of the ray and the other hand supporting the body at the base of the tail. The ray actively flaps its pectoral fins (wings). Eye retraction While in the water the ray is gently tapped on the head just behind the eyes with a blunt probe. The ray actively retracts its eyes. Stabilize While resting on the bottom, the ray is gently held by the tail. When the tail is lifted, the observer notices more resistance than caused by the weight of the ray; as if the ray sucks its body to the bottom of the tank. Tail grab While resting on the bottom the ray is gently held by the tail. When the tail	Righting	
with the fingers and its dorsal side with the thumbs. When the thumbs are lifted the fish actively swims away. Stabilize Untouched fish tries to find a stable position flat on the bottom by rhythmic and swift movement of the fins and/or body. Tail grab Fish is gently held by the tailfin between the thumb and index finger. Fish actively struggles free and swims away. Fish moves its operculum or mouth during 5 s of observation while laying undisturbed under water. Reflex impairment scores — Thornback ray and Spotted ray Reflex Description (1 = impaired; no (clear) response within 5 s of observation; 0 = unimpaired; obvious response within 5 s). Wings Ray is held out of the water, dorsal side up with one hand supporting the body at the head of the ray and the other hand supporting the body at the head of the ray and the other hand supporting the body at the hease of the tail. The ray actively flaps its pectoral fins (wings). Eye retraction While in the water the ray is gently tapped on the head just behind the eyes with a blunt probe. The ray actively retracts its eyes. Stabilize While resting on the bottom, the ray is gently held by the tail. When the tail is lifted, the observer notices more resistance than caused by the weight of the ray; as if the ray sucks its body to the bottom of the tank. Tail grab While resting on the bottom the ray is gently held by the tail. When the tail		
Stabilize Untouched fish tries to find a stable position flat on the bottom by rhythmic and swift movement of the fins and/or body. Tail grab Fish is gently held by the tailfin between the thumb and index finger. Fish actively struggles free and swims away. Head complex Fish moves its operculum or mouth during 5 s of observation while laying undisturbed under water. Reflex impairment scores — Thornback ray and Spotted ray Description (1 = impaired; no (clear) response within 5 s of observation; 0 = unimpaired; obvious response within 5 s). Wings Ray is held out of the water, dorsal side up with one hand supporting the body at the head of the ray and the other hand supporting the body at the head of the ray and the other hand supporting the body at the base of the tail. The ray actively flaps its pectoral fins (wings). Eye retraction While in the water the ray is gently tapped on the head just behind the eyes with a blunt probe. The ray actively retracts its eyes. Stabilize While resting on the bottom, the ray is gently held by the tail. When the tail is lifted, the observer notices more resistance than caused by the weight of the ray; as if the ray sucks its body to the bottom of the tank. Tail grab While resting on the bottom the ray is gently held by the tail. When the tail	Evasion	
Stabilize Untouched fish tries to find a stable position flat on the bottom by rhythmic and swift movement of the fins and/or body. Fish is gently held by the tailfin between the thumb and index finger. Fish actively struggles free and swims away. Fish moves its operculum or mouth during 5 s of observation while laying undisturbed under water. Reflex impairment scores – Thornback ray and Spotted ray Reflex Description (1 = impaired; no (clear) response within 5 s of observation; 0 = unimpaired; obvious response within 5 s). Wings Ray is held out of the water, dorsal side up with one hand supporting the body at the head of the ray and the other hand supporting the body at the head of the ray and the other hand supporting the body at the base of the tail. The ray actively flaps its pectoral fins (wings). Eye retraction While in the water the ray is gently tapped on the head just behind the eyes with a blunt probe. The ray actively retracts its eyes. Stabilize While resting on the bottom, the ray is gently held by the tail. When the tail is lifted, the observer notices more resistance than caused by the weight of the ray; as if the ray sucks its body to the bottom of the tank. Tail grab While resting on the bottom the ray is gently held by the tail. When the tail		
and swift movement of the fins and/or body. Fish is gently held by the tailfin between the thumb and index finger. Fish actively struggles free and swims away. Fish moves its operculum or mouth during 5 s of observation while laying undisturbed under water. Reflex impairment scores – Thornback ray and Spotted ray Reflex Description (1 = impaired; no (clear) response within 5 s of observation; 0 = unimpaired; obvious response within 5 s). Wings Ray is held out of the water, dorsal side up with one hand supporting the body at the head of the ray and the other hand supporting the body at the base of the tail. The ray actively flaps its pectoral fins (wings). Eye retraction While in the water the ray is gently tapped on the head just behind the eyes with a blunt probe. The ray actively retracts its eyes. Stabilize While resting on the bottom, the ray is gently held by the tail. When the tail is lifted, the observer notices more resistance than caused by the weight of the ray; as if the ray sucks its body to the bottom of the tank. Tail grab While resting on the bottom the ray is gently held by the tail. When the tail		
Fish is gently held by the tailfin between the thumb and index finger. Fish actively struggles free and swims away. Head complex Fish moves its operculum or mouth during 5 s of observation while laying undisturbed under water. Reflex impairment scores — Thornback ray and Spotted ray Description (1 = impaired; no (clear) response within 5 s of observation; 0 = unimpaired; obvious response within 5 s). Wings Ray is held out of the water, dorsal side up with one hand supporting the body at the head of the ray and the other hand supporting the body at the base of the tail. The ray actively flaps its pectoral fins (wings). Eye retraction While in the water the ray is gently tapped on the head just behind the eyes with a blunt probe. The ray actively retracts its eyes. Stabilize While resting on the bottom, the ray is gently held by the tail. When the tail is lifted, the observer notices more resistance than caused by the weight of the ray; as if the ray sucks its body to the bottom of the tank. Tail grab While resting on the bottom the ray is gently held by the tail. When the tail	Stabilize	·
Actively struggles free and swims away. Fish moves its operculum or mouth during 5 s of observation while laying undisturbed under water. Reflex impairment scores — Thornback ray and Spotted ray Reflex Description (1 = impaired; no (clear) response within 5 s of observation; 0 = unimpaired; obvious response within 5 s). Wings Ray is held out of the water, dorsal side up with one hand supporting the body at the head of the ray and the other hand supporting the body at the base of the tail. The ray actively flaps its pectoral fins (wings). Eye retraction While in the water the ray is gently tapped on the head just behind the eyes with a blunt probe. The ray actively retracts its eyes. Stabilize While resting on the bottom, the ray is gently held by the tail. When the tail is lifted, the observer notices more resistance than caused by the weight of the ray; as if the ray sucks its body to the bottom of the tank. Tail grab While resting on the bottom the ray is gently held by the tail. When the tail		
Fish moves its operculum or mouth during 5 s of observation while laying undisturbed under water. Reflex impairment scores – Thornback ray and Spotted ray Description (1 = impaired; no (clear) response within 5 s of observation; 0 = unimpaired; obvious response within 5 s). Wings Ray is held out of the water, dorsal side up with one hand supporting the body at the head of the ray and the other hand supporting the body at the base of the tail. The ray actively flaps its pectoral fins (wings). Eye retraction While in the water the ray is gently tapped on the head just behind the eyes with a blunt probe. The ray actively retracts its eyes. Stabilize While resting on the bottom, the ray is gently held by the tail. When the tail is lifted, the observer notices more resistance than caused by the weight of the ray; as if the ray sucks its body to the bottom of the tank. Tail grab While resting on the bottom the ray is gently held by the tail. When the tail	Tail grab	
undisturbed under water. Reflex impairment scores – Thornback ray and Spotted ray Reflex Description (1 = impaired; no (clear) response within 5 s of observation; 0 = unimpaired; obvious response within 5 s). Wings Ray is held out of the water, dorsal side up with one hand supporting the body at the head of the ray and the other hand supporting the body at the base of the tail. The ray actively flaps its pectoral fins (wings). Eye retraction While in the water the ray is gently tapped on the head just behind the eyes with a blunt probe. The ray actively retracts its eyes. Stabilize While resting on the bottom, the ray is gently held by the tail. When the tail is lifted, the observer notices more resistance than caused by the weight of the ray; as if the ray sucks its body to the bottom of the tank. Tail grab While resting on the bottom the ray is gently held by the tail. When the tail		3 33
Reflex impairment scores – Thornback ray and Spotted ray Description (1 = impaired; no (clear) response within 5 s of observation; 0 = unimpaired; obvious response within 5 s). Wings Ray is held out of the water, dorsal side up with one hand supporting the body at the head of the ray and the other hand supporting the body at the base of the tail. The ray actively flaps its pectoral fins (wings). Eye retraction While in the water the ray is gently tapped on the head just behind the eyes with a blunt probe. The ray actively retracts its eyes. Stabilize While resting on the bottom, the ray is gently held by the tail. When the tail is lifted, the observer notices more resistance than caused by the weight of the ray; as if the ray sucks its body to the bottom of the tank. Tail grab While resting on the bottom the ray is gently held by the tail. When the tail	Head complex	
Reflex Description (1 = impaired; no (clear) response within 5 s of observation; 0 = unimpaired; obvious response within 5 s). Wings Ray is held out of the water, dorsal side up with one hand supporting the body at the head of the ray and the other hand supporting the body at the base of the tail. The ray actively flaps its pectoral fins (wings). Eye retraction While in the water the ray is gently tapped on the head just behind the eyes with a blunt probe. The ray actively retracts its eyes. Stabilize While resting on the bottom, the ray is gently held by the tail. When the tail is lifted, the observer notices more resistance than caused by the weight of the ray; as if the ray sucks its body to the bottom of the tank. Tail grab While resting on the bottom the ray is gently held by the tail. When the tail		
Eye retraction While in the water the ray actively retracts its eyes. While resting on the bottom, the ray is gently held by the tail. When the tail is lifted, the observer notices more resistance than caused by the tail. When the tail when the tail is gently tapped on the bottom of the tail. When the tail while resting on the bottom the post on the bottom of the tank. While resting on the bottom the ray is gently held by the tail. When the tail is lifted, the observer notices more resistance than caused by the weight of the ray; as if the ray sucks its body to the bottom of the tank. While resting on the bottom the ray is gently held by the tail. When the tail	Reflex impairment sc	ores – Thornback ray and Spotted ray
Ray is held out of the water, dorsal side up with one hand supporting the body at the head of the ray and the other hand supporting the body at the base of the tail. The ray actively flaps its pectoral fins (wings). Eye retraction While in the water the ray is gently tapped on the head just behind the eyes with a blunt probe. The ray actively retracts its eyes. Stabilize While resting on the bottom, the ray is gently held by the tail. When the tail is lifted, the observer notices more resistance than caused by the weight of the ray; as if the ray sucks its body to the bottom of the tank. Tail grab While resting on the bottom the ray is gently held by the tail. When the tail	Reflex	Description (1 = impaired; no (clear) response within 5 s of observation; 0
body at the head of the ray and the other hand supporting the body at the base of the tail. The ray actively flaps its pectoral fins (wings). Eye retraction While in the water the ray is gently tapped on the head just behind the eyes with a blunt probe. The ray actively retracts its eyes. Stabilize While resting on the bottom, the ray is gently held by the tail. When the tail is lifted, the observer notices more resistance than caused by the weight of the ray; as if the ray sucks its body to the bottom of the tank. Tail grab While resting on the bottom the ray is gently held by the tail. When the tail		= unimpaired; obvious response within 5 s).
base of the tail. The ray actively flaps its pectoral fins (wings). While in the water the ray is gently tapped on the head just behind the eyes with a blunt probe. The ray actively retracts its eyes. Stabilize While resting on the bottom, the ray is gently held by the tail. When the tail is lifted, the observer notices more resistance than caused by the weight of the ray; as if the ray sucks its body to the bottom of the tank. Tail grab While resting on the bottom the ray is gently held by the tail. When the tail	Wings	Ray is held out of the water, dorsal side up with one hand supporting the
Eye retraction While in the water the ray is gently tapped on the head just behind the eyes with a blunt probe. The ray actively retracts its eyes. Stabilize While resting on the bottom, the ray is gently held by the tail. When the tail is lifted, the observer notices more resistance than caused by the weight of the ray; as if the ray sucks its body to the bottom of the tank. Tail grab While resting on the bottom the ray is gently held by the tail. When the tail		body at the head of the ray and the other hand supporting the body at the
eyes with a blunt probe. The ray actively retracts its eyes. Stabilize While resting on the bottom, the ray is gently held by the tail. When the tail is lifted, the observer notices more resistance than caused by the weight of the ray; as if the ray sucks its body to the bottom of the tank. Tail grab While resting on the bottom the ray is gently held by the tail. When the tail		base of the tail. The ray actively flaps its pectoral fins (wings).
Stabilize While resting on the bottom, the ray is gently held by the tail. When the tail is lifted, the observer notices more resistance than caused by the weight of the ray; as if the ray sucks its body to the bottom of the tank. Tail grab While resting on the bottom the ray is gently held by the tail. When the tail	Eye retraction	While in the water the ray is gently tapped on the head just behind the
Stabilize While resting on the bottom, the ray is gently held by the tail. When the tail is lifted, the observer notices more resistance than caused by the weight of the ray; as if the ray sucks its body to the bottom of the tank. Tail grab While resting on the bottom the ray is gently held by the tail. When the tail		eyes with a blunt probe. The ray actively retracts its eyes.
is lifted, the observer notices more resistance than caused by the weight of the ray; as if the ray sucks its body to the bottom of the tank. Tail grab While resting on the bottom the ray is gently held by the tail. When the tail	Stabilize	While resting on the bottom, the ray is gently held by the tail. When the tail
the ray; as if the ray sucks its body to the bottom of the tank. Tail grab While resting on the bottom the ray is gently held by the tail. When the tail		
Tail grab While resting on the bottom the ray is gently held by the tail. When the tail		
	Tail grab	

Table 4. Numbers of test-fish collected from the start, end and during (Mid) catch-sorting processes and the number control-fish deployed per species and sea trip.

Trip		Pla	aice				Sole			Turbot							Brill			Thornback ray					Spotted ray				
				Control					Control										Control										Control
	Start	End	Total		Start	Mid	End	Total		Start	Mid	End	Total		Start	Mid	End	Total		Start	Mid	End	Total		Start	Mid	End	Total	
1	30	30	60	35	15	-	16	31	10	5	-	4	9	3	5	-	4	9	2	-	9	1	10	2	-	-	-	-	-
2	30	30	60	30	15	-	15	30	10	4	5	2	11	3	6	3	3	12	3	3	-	8	11	2	-	-	-	-	-
3	32	28	60	30	15	-	15	30	8	-	15	1	15	3	-	15	-	15	3	-	9	-	9	2	-	ı	-	-	-
4	30	29	59	30	15	-	15	30	10	1	4	3	8	3	2	7	-	9	3	3	5	1	9	2	-	-	-	-	-
5	40	40	80	33	-	33	-	33	10	15	-	16	31	3	5	-	4	9	3	7	-	7	14	2	-	-	-	-	-
6	30	30	60	30	15		15	30	15	3	5	4	12	3	3	4	2	9	3	3	8	3	14	2	-	ı	-	-	-
7	30	30	60	30	15	-	15	30	15	-	9	1	9	3	-	8	-	8	3	-	9	-	9	2	-	ı	-	-	-
8	30	30	60	30	15	-	15	30	10	3	3	3	9	3	4	4	2	10	3	2	6	6	10	2	7	3	4	14	2
9	29	30	59	29	15	-	15	30	10	4	1	3	7	3	1	6	2	9	3	7	-	2	9	2	5	- 1	4	9	2
Total	281	277	558	277	120	33	121	274	98	35	41	35	111	27	26	47	17	90	26	25	46	28	99	18	12	3	8	23	4

Table 5. Discards survival probabilities (%) per sea trip and for all sea trips combined for control-fish and test-fish of all six species tested. Differences in discards survival probabilities among sea trips were detected within all species except brill and spotted ray (X^2 or Fisher's exact test^(*)).

Trip	Vessel	Year	Month	Week	PI	aice	S	ole	Tu	rbot	В	rill	Thornl	back ray	Spoti	ted ray
					# Test	#Control	# Test	#Control	# Test	#Control	# Test	#Control	# Test	#Control	# Test	#Control
1	1	2017	May	18	15%	100%	45%	100%	44%	100%	33%	100%	40%	100%	-	-
2	2	2017	May	21	15%	97%	50%	100%	55%	100%	25%	100%	82%	100%	-	-
3	3	2017	June	24	12%	100%	40%	100%	40%	100%	7%	100%	63%	100%	-	-
4	3	2017	July	28	3%	90%	23%	100%	63%	100%	0%	100%	56%	100%	-	-
5	1	2017	Sept	36	1%	30%	3%	90%	17%	100%	0%	100%	57%	100%	-	-
6	3	2017	Oct	44	22%	100%	10%	100%	33%	100%	33%	100%	79%	100%	-	-
7	2	2017	Dec	49	20%	72%	0%	100%	22%	100%	0%	100%	44%	100%	-	-
8	1	2018	Jan	4	17%	72%	0%	100%	0%	100%	10%	67%	0%	50%	21%	100%
9	2	2018	Feb	8	20%	93%	3%	100%	0%	100%	11%	67%	56%	100%	67%	100%
p-value X	(2 or Fisher	's exact	test ^(*)		0.002	-	< 0.001	-	0.02*	-	0.14*	-	0.01*	-	-	-
Overall	•	•	•	•	14%	84%	19%	99%	30%	100%	13%	93%	53%	94%	44%	100%

Results 3

3.1 Discards survival

The estimates for the overall discards survival and their 95% confidence intervals are presented per species in Table 6. For spotted ray no estimate for its overall discards survival is given because this species was collected during two trips only. Discards survival per sea trip is presented per species in Table 5 (page 14). Clearly discards survival varies among sea trips with significant differences among sea trips for all species except brill (X^2 or Fisher's exact test p< 0.05, Table 5).

Table 6. Overall discards survival probability per species.

Species	Overall disca	rds survival pr	obability (%)
	Estimate	95% CI LL	95% CI UL
Plaice	14%	11%	18%
Sole	19%	13%	28%
Turbot	30%	20%	43%
Brill	13%	7%	23%
Thornback ray	53%	40%	65%

The development over time of the survival of discards after collection at sea is presented per species in Figure 3 for all nine sea trips separately (a) and all sea trips combined (b). For the flatfish species mortality is high in the first five days after collection. After day five, survival stabilizes with incidental mortalities. Survival over time of thornback, spotted ray and to some extent turbot shows a different pattern. Initial mortality rates for the rays are lower than observed for the flat fishes but mortality continues up to around ten to fifteen days after collection of test-fish. The survival monitoring periods of 15 to 18 days were of sufficient duration as mortality levelled out in all cases before survival monitoring was terminated.

Survival of turbot control-fish was 100% in all sea trips. For sole control-fish survival was 100% in all trips except for trip 5 in which 90% of the control-fish survived. Survival of brill control-fish was 100% in all trips except for trips 8 and 9. In both these trips one out of the three control-fish died, resulting in a survival of 67% among control-fish. Survival of thornback ray control-fish was 100% in all trips except trip 8 in which one out of the two control-fish died, resulting in 50% survival among controlfish. Survival of spotted ray control-fish was 100% in both sea trips in which this species was tested. Survival of plaice control-fish was over 90% in six of the nine sea trips. In two trips the survival of plaice control-fish was 72% and in one trip it was 30% (Table 5, page 14). Control-fish survival over all nine sea trips was 84% for plaice and >90% for all other species tested.

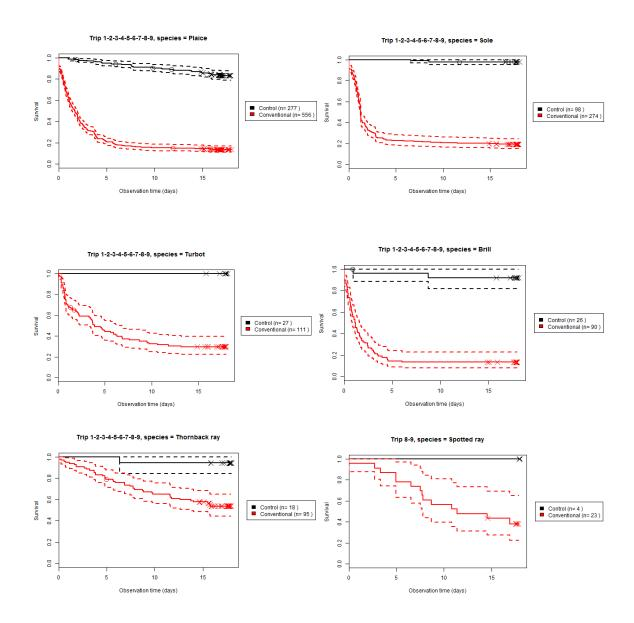


Figure 3. Kaplan Meier survival curves presenting survival (SD) for *n* individuals over time for all trips combined for test (red) and control (black) fish. In the figures X represent fish that is alive at the end of the experiment, O represent fish that died due to other causes than fishing mortality (e.g. technical failures) and were excluded from the experiment after O.

3.2 The effect of fish condition on discards survival

Fish condition was assessed by giving a vitality index scores (A to D) to all individual test and controlfish (Table 3, page 13). Without exception all control-fish scored vitality index score A and were thus in good condition as required for control-fish. Fish condition varied among test-fish. Absolute and relative counts as well as the estimates for discards survival probability per vitality index score over all sea trips combined are presented for all species in Table 7. Counts of vitality index scores per species for the individual sea trips are presented in Annex 2. Fish condition varied among sea trips in plaice $(X^2 p = 0.002)$, sole $(X^2 p < 0.0001)$, turbot (Fisher's exact test p = 0.02) and thornback ray (Fisher's exact test p = 0.006) but not in brill (Fisher's exact test p = 0.14).

The majority (>60%) of the test-fish collected for plaice, sole and brill was in poor condition (vitality index score C or D, Table 3) while fish in the best condition, vitality index score A, were observed in low numbers in plaice (7%), brill (8%) and sole (10%). Most of the turbot were in good (A, 42%) or

relatively good (B, 35%) condition (Table 7). For thornback ray the distribution over fish in good to relatively good (A and B) and poor condition (C and D) was more or less balanced. For spotted ray the distribution over all vitality index scores was more or less balanced but it should be noted that the total number of sea trips (2) observations (22) is low for this species.

Table 7. Vitality index scores over all sea trips for all species (counts and relative frequencies) and the estimates for discards survival probability per vitality index class. Discards survival percentages with a different letter in superscript are different within species.

Species	Vitality index	Count	Freq.	Discar	ds surviv	al proba	bility
				Estimate			p-value
					LL	UL	
Plaice	А	40	7%	57%ª	43%	70%	
	В	158	29%	27% ^b	21%	35%	
	С	167	30%	4% ^c	2%	9%	< 0.001
	D	188	34%	3% ^c	2%	7%	
	All	553	100%				
Sole	Α	27	10%	74%ª	54%	88%	
	В	76	28%	30% ^b	22%	41%	
	С	93	34%	9% ^c	5%	15%	< 0.001
	D	78	28%	3% ^c	1%	7%	
	All	274	100%				
Turbot	Α	39	35%	42%ª	26%	58%	
	В	46	42%	31% ^{ab}	17%	51%	
	С	20	18%	8% ^b	2%	31%	< 0.001
	D	6	5%	0% ^c	0%	0%	
	All	111	100%				
Brill	Α	7	8%	44%ª	17%	74%	
	В	23	26%	27% ^{ab}	13%	48%	
	С	21	23%	8% ^{bc}	2%	28%	0.03
	D	39	43%	2% ^c	0%	14%	
	AII	90	100%				
Thornback ray	А	12	13%	84%ª	47%	97%	
	В	38	40%	67%ª	48%	81%	
	С	33	34%	42% ^b	24%	63%	0.01
	D	12	13%	9% ^c	1%	49%	
	AII	95	100%				
Spotted ray	А	5	23%	70%	28%	93%	
	В	8	36%	50%	12%	88%	
	С	5	23%	20%	2%	79%	0.59
	D	4	185	30%	8%	70%	
	All	22	100%				

Survival curves per vitality index score are presented per species in Figure 4. Fish condition has a strong effect on discards survival (Figure 4, Table 7). Significant differences among discards survival per vitality index score were detected in all species except spotted ray (Table 7). Without exception the highest and lowest discards survivals were observed for vitality index scores A and D. Clearly survival declines with deteriorating fish condition (Table 7).

For plaice, survival varied from 57% for class A to very low survival for class C (4%) and class D (3%). For sole a similar pattern was observed, with even higher survival (74%) for fish in good condition (A). For both species approximately 40% of the test-fish that scored a vitality score D was dead at the time of vitality index scoring. Turbot in poor condition (D) all die within one day after collection, while survival is 42% among turbot in good condition (A). For brill survival varied from 44% for fish in good condition (A) to 2% for fish in poor condition (D). Thornback ray in good condition (A)

showed survival as high as 84%. In contrast, fish in poor condition (D) all except one died within five days after collection.

3.3 The effect of catch-processing time on discards survival probability and fish condition

The effect of catch-processing time (maximum 34 minutes, Table 1, page 7), the time difference between discharging the catch in the hoppers and collection from the sorting belt, on discards survival probability was explored. No effect of catch-processing time on discards survival probability could be detected in any species tested (binary mixed modelling, p = 0.21 for sole, p = 0.85 for turbot, p = 0.97 for brill, p = 0.53 for thornback ray and p = 0.38 for spotted ray).

For plaice the catch-processing time was affected by the separate and alternated processing of the hoppers. The hopper from which the plaice were collected was either processed before or after the other hopper was processed, with three hauls per sea trip for both scenarios (see 2.1.4). In case the hopper from which the plaice were sampled was processed after the other hopper, the plaice were left waiting for approximately 15 minutes until processing of the catch in the other hopper had been completed. As for this distinct difference in catch-processing, the effect of catch-sorting time on plaice discards survival was considered separately for the plaice that were collected from the immediately processed catches (first-processed) and the catches that were left waiting (last-processed). For both groups, no effect of catch-processing time on discards survival probability could be detected (binary mixed modelling, p = 0.48 (first processed) and 0.09 (last-processed)).

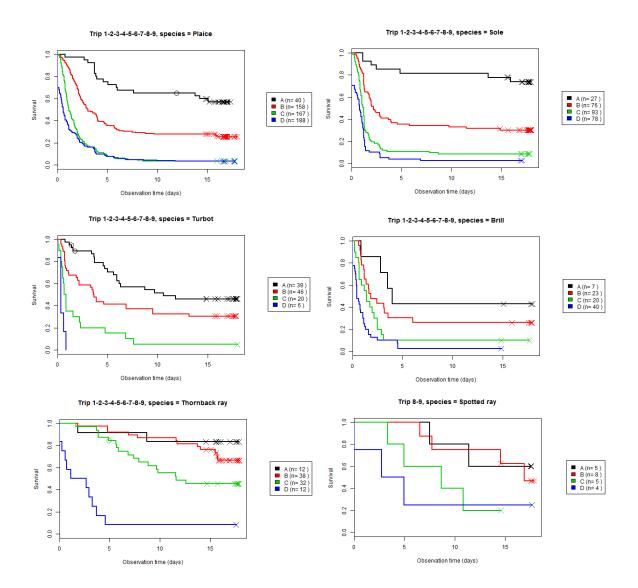
The separate processing of the hoppers when plaice were collected, offered the opportunity to explore the effect on discards survival of leaving the catch to wait for circa 15 minutes in the hopper before processing or process the catches immediately. No effect of this 15 minutes 'air exposure' were detected for plaice discards (multilevel logistic regression, p = 0.90). Survival probability estimates were 14% (95%CI 10-20%) for plaice from catches that were processed immediately and 14% (95%CI 10-19%) for the plaice from catches that were left to wait for 15 minutes in the (dry) hopper before catch-processing started. Since the 15 minutes 'air exposure' did not affect survival probability, the effect of catch-processing time on plaice discards survival probability could be tested for all plaice test-fish combined. Survival probability estimates for plaice that were collected at the start (18%, 95%CI 14-23%) and the end of the catch sorting process (13%, 95%CI 9-19%) were not significantly different (multilevel logistic regression, p = 0.15).

To assess if catch-processing time affects fish condition, mean values for catch-sorting time differences per vitality index class were tested for differences (Table 8). Catch-processing time differed among vitality index score classes A, B, C and D for plaice, turbot and brill. No such effect was detected in sole, thornback and spotted ray.

Table 8. Mean catch-processing time per vitality index score. Within species, mean values with the same letter superscript are significantly different (REML, p < 0.05).

Vitality index		Me	an catch-proce	essing time (m	in)	
	Plaice	Sole	Turbot	Brill	Thornback ray	Spotted ray
Α	13.0 ^{ab}	8.5	7.1 ^{ac}	6.9 ^a	8.2	5.0
В	12.2ª	10.1	10.0 ^b	10.3 ^b	9.8	9.6
С	13.5 ^b	10.0	11.4 ^b	10.0 ^b	8.4	6.1
D	13.3 ^b	8.8	10.4 ^{bc}	8.3 ^{ab}	9.6	14.6
p-value	0.004	0.19	0.002	0.04	0.22	0.10

Figure 4. Discards survival over all trips per vitality index class per species. In the figures X represents fish that is alive at the end of the experiment, O represents fish that died due to other causes than fishing mortality (e.g. technical failures) and were excluded from the experiment after time O.



Discussion 4

4.1 Discards survival

The current study estimated discards survival probabilities for undersized plaice, sole, turbot, brill, thornback ray and spotted ray in the 80 mm pulse-trawl fisheries.

Control-fish were deployed to detect any mortality potentially caused by the experimental procedures instead of being fisheries induced. Survival among control fish over all nine sea trips was consistently high at 84% for plaice and >90% for all other species tested. The lower survival among plaice control fish is caused by three trips with lower than 90% survival. We attribute the low control fish survival of 30% in sea trip 5 to the poor state the control plaice were in prior to the sea trip rather than the experimental procedures, even though this not reflected by the vitality index scores of these fish. We cannot explain the lower survival (72%) among plaice control fish in sea trips 7 and 8. However, since the mortality among control fish started after the mortality in the test-fish had already stabilized, we do not attribute this mortality to the experimental procedures at sea. Jointly taken, we cannot entirely exclude that the experimental procedures caused some additional mortality on top of the fisheries induced mortality, especially among test-fish for plaice but also the other species. Since survival probability estimates were not correct in case control-fish survival was < 100%, the presented survival probability estimates may be slight underestimations. On the other hand, it cannot be excluded that the presented survival probabilities are slight overestimations because potential postdiscarding predation by sea birds and other species was not incorporated in the experiment, although it is unknown to what extent the discarded fish are preyed upon when discarded. The variation in the observed discards survival was high among the sea trips performed throughout the year. Discards survival probability estimates differed among sea trips in all species except brill. Considering the overall low survival of brill and the subsequent narrow survival range among sea trips, we suspect that the number of observations was too low to detect an effect of sea trips on survival probability of brill rather than that the effect is entirely absent. In line with the finding of Van der Reijden et al. (2017) that water temperature affects discards survival, we consider the variation in discards survival among sea trips we observed in the current study a reflection of variation in environmental and physical conditions among fishing trips rather than experimental variation. It seems clear that year-round assessment under various fishing conditions is required to obtain survival probability estimates that are representative for year-round fisheries. Our further studies, using the

The overall discards survival probability for plaice was estimated at 14% with a 95% confidence interval of 11 to 18%. Our estimate agrees well with the previous reported survival probability of plaice discards in pulse-trawl fisheries of 15% with a 95% confidence interval of 11 to 19% (Van der Reijden et al., 2017). Given the agreement between these two studies of highly comparable set-up and the large number of observations (558) we collected year-round, it is reasonable to consider the survival probability of 14% (95% CI 11-18%) to be a good estimate of the actual overall survival probability of plaice discards (<27cm) in the 80 mm pulse-trawl fisheries.

data collected in the current experiment, aim to establish relations between factors such as

temperature, catch composition and sea state and discards survival probability.

The overall discards survival probability for sole was estimated a 19% with a 95% confidence interval of 13 to 28%. Survival probability of sole discards estimated in the current study seems lower than the previously reported 29% (95%CI 24-35%) survival probability of sole discards in pulse-trawl fisheries (Van der Reijden et al., 2017), although the 95% confidence intervals show some overlap. The lower survival probability of sole discards estimated in the current study can probably be attributed to the very low survival observed in the sea trips in the winter months December, January and February, while observations in those months were absent in the study by Van der Reijden et al. (2017). In addition, we did not assess sole discards survival in March and April while Van der Reijden et al. (2017) reports relatively high survival of 37.5% and 36.4% for their trips in April. This probably means that the actual overall and year-round sole discards survival probability lies between 19 and

29%. A more precise estimate for the sole discards survival probability could be obtained by merging the data of both studies, but this lies beyond the scope of the current study.

Future insights in how various fishing conditions affect discards survival, may result in further refining of our current estimates of discards survival probability for plaice and sole, especially when determining factors can be taken into account according to the frequency of their occurrence.

This study provides the first estimates for the survival probability of turbot and brill discards in pulse-trawl fisheries. Also in other types of fisheries, survival of discards has not been studied for these species. The survival of turbot discards ranged from 0% to 63% among sea trips. The overall discards survival probability for turbot was estimated at 30% with a 95% confidence interval of 20 to 43%. In brill the survival was lower with a range from 0% to 33% among sea trips and overall survival probability estimate of 13% with a 95% confidence interval of 7 to 23%. Since all turbot and brill were collected during the same sea trips and in most cases even from the same hauls, it is reasonable to consider 'species' the dominant factor that explains the seemingly distinct difference in discards survival between the two species. Although no direct comparison of fish condition was made between species, it seems that turbot collected from the catches not only displayed higher survival but also were in better condition than brill. Maybe the spikes in the skin of the turbot, which are absent in brill, is one of the traits that make turbot more robust to the physical impacts of the capture and sorting process than brill. Brill on the other hand appeared to be susceptible to scale loss and subsequent infection of the affected areas, although it is not clear whether this caused mortality.

Also for thornback ray and spotted ray this study provides the first estimates for discards survival probabilities in pulse-trawl fisheries. The survival of thornback ray discards ranged from 0 to 82% among sea trips. The overall discards survival probability for thornback ray was estimated at 53% with a 95% confidence interval of 40 to 65%. Spotted ray discards were collected during two sea trips only which resulted in discards survivals of 21 and 67%. Spotted ray was included in the program to gain insight in the variation in discards survival among the different ray species that are caught by pulsetrawling in the North Sea. In a discards survival study in commercial twin-rig otter trawl fisheries it was found that among the various ray species tested, thornback ray and spotted ray had similar shortterm survival of 59% and 55% (Enever et al., 2009). The physical protection offered by the more accentuated spinulose of thornback ray was suggested to explain the (slightly) higher survival compared to other ray species. In line with this notion, we expected discards survival in spotted ray to be lower than in thornback ray. However, thornback and spotted rays that were collected during the same sea trips and in most cases even from the same hauls, resulted in a seemingly higher survival among spotted rays compared to thornback rays. The limited observations in our experiment do not allow for statistical comparison of the survival observed for both ray species, but two trips in which both species were collected do not suggest a large difference in discards survival between the two species.

Discards survival of various ray species has been assessed in demersal fisheries in British waters. Short-term survival (72h) of 55% was reported for thornback ray discards in twin rig otter trawls (Enever et al., 2009). In the pulse trawl fishery thornback ray survival was >85% at 72h monitoring. Long-term survival was probably lower than the reported short-term survival given our observations that it takes 5 to 10 days for post-capture mortality of rays to stabilize. Nevertheless, ray discards survival in demersal fisheries appears to be relatively high compared to the survival of discards of flat fish species.

The discards survival probability estimates reported here for turbot, brill and thornback ray are based on limited numbers of observations per species. These estimates should therefore be considered and treated as a first indication of the actual discards survival probability for these species in the 80 mm pulse-trawl fisheries. Although we expect discards survival to vary among observations throughout the year, collection of more data will probably narrow down the current 95% confidence intervals and give more precise estimates for the survival probability. We expect that these more precise estimates will lie within the current 95% confidence intervals for the survival probability estimates. Discards survival probabilities for these species then at least equal the lower limits of the current 95% confidence intervals.

4.2 Effect of fish condition on discards survival

Clearly fish condition varied among the test-fish we collected at sea. Test-fish grouped by vitality index scores shown clear differences in survival at the end of the monitoring period in all species tested. Even in turbot, brill and thornback ray for which the number of observations is relatively small, significant differences in survival probability among vitality index scores were detected. Only in spotted rays the number of observations was too small to detect this effect. In thornback ray the difference in survival probability estimates between fish categorized A and D was as large as 75%. This difference between fish categorized A and D was also pronounced in sole (71%), plaice (54%), turbot (42%) and brill (42%). Without exception vitality index scores A and D always yields the highest and lowest discards survival among the species tested. It is clear that the condition in which the fish arrive on the sorting belt has a strong effect on their survival chances when discarded.

While the survival of discarded fish in good condition may be high, their contribution to the overall discards survival is small as the proportion of fish in good condition in the catches is often low (Table 7, page 17). In fact, most fish in the catches are in poor condition, which reduces overall discards survival. Turbot appears to be an exception with most test-fish in the catches in good condition. Indeed the discards survival observed for turbot is among the highest in this experiment. It is clear that measures that aim to increase discards survival should focus on improving the condition of discarded fish.

Fish condition varied among sea trips. In our further studies we will explore to what extent this variation in fish condition can be explained by the various conditions under which the sea trips took place. This may result in novel insights on how to improve the condition of fish in catches, provided variation in fish condition among sea trips was at least to some extent determined by factors that can be manipulated.

4.3 Effect of catch-processing time on discards survival probability and fish condition

Prior to processing, catches in the hoppers may be exposed to air for up to 15 minutes when the crew first shoots the trawls after emptying the cod-ends. The catch-sorting process took up to 35 minutes depending on catch size and composition, the nature of the catch-sorting process on individual vessels and the time needed to shoot the trawls prior to catch-processing. When processing the catch from the hoppers, fish are transported by a conveyer belt onto a sorting belt (Figure 2). Marketable fish are manually taken from the sorting belt by the vessel's crew. The rest of the catch, including discards, drops off the end of the sorting-belt into a gutter which discharges into the sea. In this process fish are exposed to air and physical impacts with other fish, heavy water jets, benthic fauna, abiotic debris, the hopper, and the belts, which all potentially affect discards survival chances. Catchprocessing time, duration of the air and impact exposure, has been suggested to affect discards survival (Benoit et al., 2013, Van der Reijden et al., 2017). We therefore collected test-fish both at the start and the end of the catch sorting process to obtain representative samples from catches. Given the earlier findings by Benoit et al. (2013) and Van der Reijden et al. (2017) and since a longer catchsorting process results in longer exposure to air and potentially more physical impacts, we predicted discards survival to decrease with increasing catch-processing time. Surprisingly, no effect of catchprocessing time on survival probability could be detected in any of the species tested. A plausible, but yet to be established, explanation for the absence of such effect is that impact of the catching-sorting process, if any, is overruled by the impact of the capture process.

The separate processing of the hoppers when plaice were collected, offered the opportunity to explore the effect on discards survival of leaving the catch to wait for circa 15 minutes in the hopper before processing versus catch-processing immediately after shooting the trawls. While in the hopper, the fish are out of the water and susceptible to e.g. oxygen shortage and dehydration. Surprisingly, survival probability of plaice that were left to wait for 15 minutes before processing, showed no decrease compared the plaice that were processed immediately. Apparently, this 'air exposure' up to

15 minutes, or even up to 30 minutes when the time to shoot the trawls before catch-processing is started is taken into account, has no negative effect on survival chances of plaice discards.

Given the strong effect of fish condition on survival chances of discards, we predicted that an effect of catch-sorting time on discards survival would be at least partly caused by deterioration of fish condition as the catch-sorting process progresses. To investigate the effect of the duration of the catch-sorting process on fish condition we compared mean catch-processing times among test-fish grouped by their vitality index scores. Although no effect of catch processing time on discards survival probability was detected, significant differences in catch-sorting times appeared among plaice, turbot and brill test-fish grouped by vitality index scores. These observations however do not seem to indicate deterioration of fish condition during the catch-sorting process as catch-processing times of fish in the best vitality index score (A) and the worst vitality index score (D), are the same within all three species. In addition, the absolute differences between catch-processing time per vitality index group are too small to provide any practical leads to improve fish condition by a faster catch-sorting process.

5 Conclusions and recommendations

Discards survival probability estimates and their 95% confidence intervals were established for undersized plaice, sole, turbot, brill and thornback ray in the 80 mm pulse-trawl fisheries.

The discards survival probability for undersized plaice was estimated at 14% (95% CI 11-18%). This result can be considered representative for the overall survival probability for undersized plaice in the 80 mm pulse-trawl fisheries.

The discards survival probability for undersized sole was estimated at 19% (95% CI 13-28%). Although this estimate was based on observations obtained year-round, it cannot be excluded that the overall survival probability for undersized sole is slightly higher. We therefore recommend to merge the data collected in the current study with the data previously collected by Van der Reijden et al. (2017). Such data merge is appropriate because both studies used very similar methods to measure discards survival. We expect that the observations in the combined data set provide improved coverage of the varying conditions throughout the year and therefore a more precise estimate of the discards survival probability for undersized sole in the 80 mm pulse-trawl fisheries.

The discards survival probabilities for by-catch species were estimated at 30% (95% CI 20-43%) for turbot, 13% (95% CI 7-23%) for brill and 53% (95% CI 40-65%) for thornback ray. As for the limited number of observations on which these estimates are based, they should be considered and treated as first indications of the actual discards survival probabilities for these species in the 80 mm pulse-trawl fisheries. The lower limits of the 95% confidence intervals may be used as conservative discards survival probability estimates. In case more precise estimates are required for these species, we recommend to collect more data using the methods used in the current study.

All these discards survival probability estimates apply to year-round pulse-trawl fisheries. In all species, discards survival shows variation throughout the year. This means that the presented overall survival probability for a species is not necessarily representative for its discards survival in any specific time of the year. The nature of this variation remains to be established...

In all species tested, discards survival was strongly affected by fish condition. We therefore recommend that measures aimed at increasing discards survival focus on improving the condition of discarded fish. Since catch-processing time seems to have no effect on fish condition nor discards survival, we recommend that measures aimed at improving the condition of discarded fish focus on the fish capture process rather than catch processing.

In addition to the above, data on the effects of environmental factors on discards survival as well as on predicting discards survival probabilities using vitality index, reflex impairment and damage scoring were also collected in the current study. The results of these additional investigations will be presented in following reports.

Acknowledgements 6

This study was commissioned by VISNED, The Netherlands. This study was partly funded by the European Union, European Maritime and Fisheries Fund (EMFF). The authors would like the following persons and organisations for their indispensable contributions to this project. The owners, skippers and crews of the UK33, TX3 and GO23 for welcoming researchers on board of their vessels and enabling research at sea. The skippers and crews of the TH10 and OD3 for collecting control-fish at sea. Richard Martens and Wouter van Broekhoven for project management. Pim van Dalen, Ainhoa Blanco, Ad van Gool, Emiel Brummelhuis and Yoeri van Es for all the practical work related to the collection of control-fish, preparation of sea trips and survival monitoring in the laboratory. Van Wijk installaties en constructies BV, Maaskant Shipyards Stellendam BV and Visserij Coöperatie Urk (VCU) for preparing and installing the technical installations at the vessels required for the research. Ewout Blom, Nathalie Steins, Joe Freijser (De Aquanoom), Raoul Kleppe (Wageningen University) and Pim Boute (Wageningen University) for taking part in the sea trips. Mulder Transport BV for transporting the survival monitoring units between vessels and the laboratory. Schreuder Transport BV and Steketee BV for transporting equipment and control-fish to the vessels. Tom Catchpole (CEFAS) for guidance with the protocols for reflex scoring in rays. Sebastian Uhlmann (ILVO) for providing training in reflex scoring in turbot and brill. Jan Jaap Poos, Sander Glorius and Pepijn de Vries for their assistance in data analysis.

Quality Assurance

Wageningen Marine Research utilises an ISO 9001:2008 certified quality management system (certificate number: 187378-2015-AQ-NLD-RvA). This certificate is valid until 15 September 2018. The organisation has been certified since 27 February 2001. The certification was issued by DNV Certification B.V.

Furthermore, the chemical laboratory at IJmuiden has NEN-EN-ISO/IEC 17025:2005 accreditation for test laboratories with number L097. This accreditation is valid until 1th of April 2021 and was first issued on 27 March 1997. Accreditation was granted by the Council for Accreditation. The chemical laboratory at IJmuiden has thus demonstrated its ability to provide valid results according a technically competent manner and to work according to the ISO 17025 standard. The scope (L097) of de accredited analytical methods can be found at the website of the Council for Accreditation (www.rva.nl).

On the basis of this accreditation, the quality characteristic Q is awarded to the results of those components which are incorporated in the scope, provided they comply with all quality requirements. The quality characteristic Q is stated in the tables with the results. If, the quality characteristic Q is not mentioned, the reason why is explained.

The quality of the test methods is ensured in various ways. The accuracy of the analysis is regularly assessed by participation in inter-laboratory performance studies including those organized by QUASIMEME. If no inter-laboratory study is available, a second-level control is performed. In addition, a first-level control is performed for each series of measurements.

In addition to the line controls the following general quality controls are carried out:

- Blank research.
- Recovery.
- Internal standard
- Injection standard.
- Sensitivity.

The above controls are described in Wageningen Marine Research working instruction ISW 2.10.2.105. If desired, information regarding the performance characteristics of the analytical methods is available at the chemical laboratory at IJmuiden.

If the quality cannot be guaranteed, appropriate measures are taken.

References

Benoît, H.P., Plante, S., Kroiz, M., Hurlbut, T. 2013. A comparative analysis of marine fish species susceptibilities to discard mortality: effects of environmental factors, individual traits, and phylogeny. ICES Journal of Marine Science 70 (1, 1), 99–113.

Enever, R., Catchpole, T.L., Ellis, J.R., Grant, A. 2009. The survival of skates (Rajidae) caught by demersal trawlers fishing in UK waters. Fisheries Research 97 (1-2).

European Union. 2013. REGULATION (EU) No 1380/2013 OF THE EUROPEAN PARLIAMENT AND OF THE COUNCIL of 11 December 2013 on the Common Fisheries Policy, amending Council Regulations (EC) No 1954/2003 and (EC) No 1224/2009 and repealing Council Regulations (EC) No 2371/2002 and (EC) No 639/2004 and Council Decision 2004/585/EC. Official Journal of the European Union, L354/22

ICES. 2016. Report of the Workshop on Methods for Estimating Discard Survival 4 (WKMEDS4), 30 November-4 December 2015, Ghent, Belgium. ICES CM 2015\ACOM:39. 57 pp.

Kaplan, E.L., Meier, P. 2012. Nonparametric Estimation from Incomplete Observations, Journal of the American Statistical Association, 53:282, 457-481,

Van der Reijden, K. J., Molenaar, P., Chen, C., Uhlmann, S.S., Goudswaard, P.C. Van Marlen, B. 2017. Survival of undersized plaice (Pleuronectes platessa), sole (Solea solea), and dab (Limanda limanda) in North Sea pulse-trawl fisheries. ICES Journal of Marine Science 74(6), 1672-1680.

Justification

Report number: C037/18 Project number: 4311400003

The scientific quality of this report has been peer reviewed by a colleague scientist and a member of the Management Team of Wageningen Marine Research.

Approved: Dr. ir. N.A. Steins

Programme manager

Signature:

11 May 2018 Date:

Approved: Dr. ir. T.P. Bult

Director

Signature:

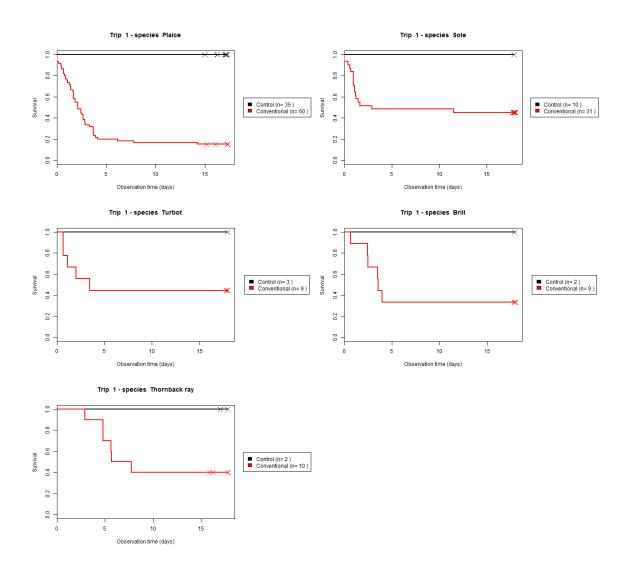
Date: 11 May 2018

Annex 1: Survival per trip

Trip 1

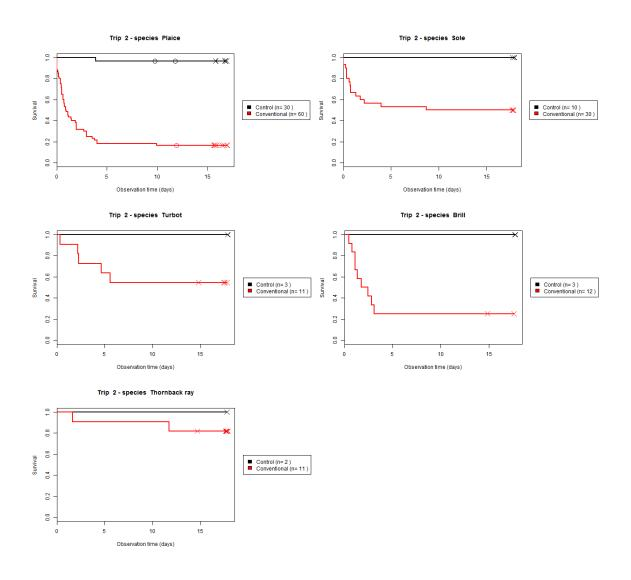
Trip	Vessel	Year	Month	Week	Air	Water	Wind speed	Wave	Catch	Haul	Fishing
					temperatur	temperatur	(Bft)	height (m)	processing	duration	depth (m)
					e (°C)	e (°C)			(min)	(min)	
1	UK33	2017	May	18	-	9-12	2-5	0.5-2.0	30	110-135	18-28

Pl	laice	S	Sole	Tu	Turbot		Brill	Thorn	back ray	Spotted ray		
# Test	#Control	# Test	#Control	# Test	* Test #Control # Test		#Control	# Test	#Control	# Test	#Control	
15%	100%	45%	100%	44%	100%	33%	100%	40%	100%	-	-	



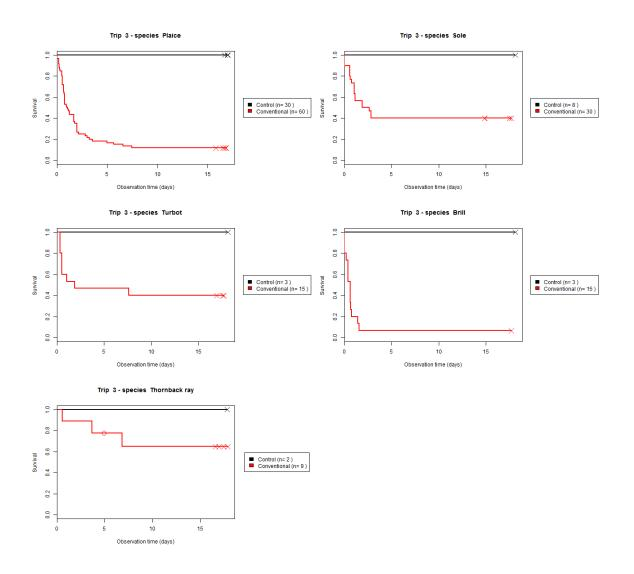
Tri	Vessel	Year	Month	Week	Air	Water	Wind speed	Wave	Catch	Haul	Fishing
					temperatur	temperatur	(Bft)	height (m)	processing	duration	depth (m)
					e (°C)	e (°C)			(min)	(min)	
2	GO23	2017	May	21	14-19	12-13	0-4	0.2-0.5	24	120	30-50

Pl	laice	S	Sole	Tu	ırbot	E	Brill	Thorn	back ray	Spot	ted ray
# Test	#Control										
15%	97%	50%	100%	55%	100%	25%	100%	82%	100%	-	-



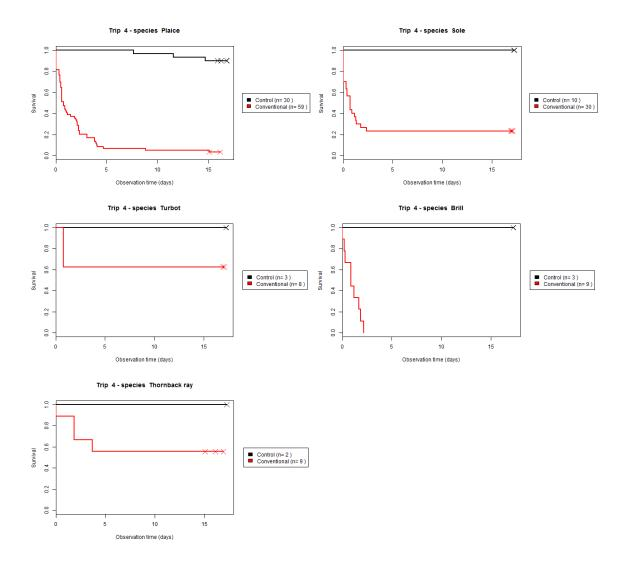
Trip	Vessel	Year	Month	Week	Air	Water	Wind speed	Wave	Catch	Haul	Fishing
					temperatur	temperatur	(Bft)	height (m)	processing	duration	depth (m)
					e (°C)	e (°C)			(min)	(min)	
3	TX3	2017	June	24	15-20	14-15	1-5	0.1-1.5	20	110-125	22-24

Pl	laice	Sole		Tu	ırbot	:	Brill	Thorn	back ray	Spot	ted ray
# Test	#Control										
12%	100%	40%	100%	40%	100%	7%	100%	63%	100%	-	-



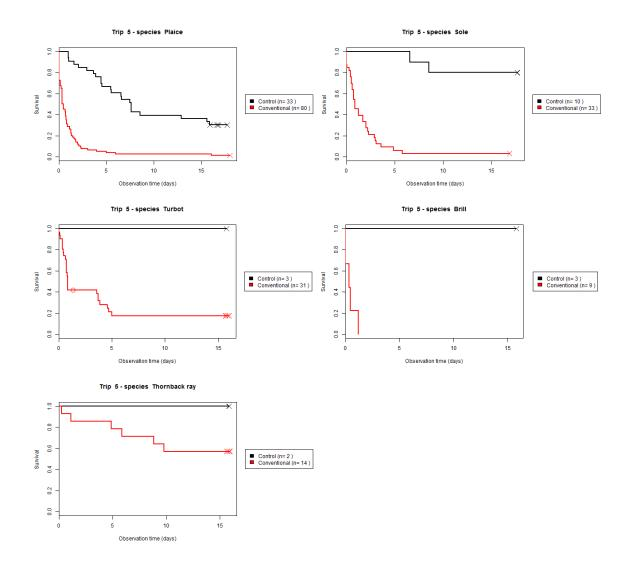
Trip	Vessel	Year	Month	Week	Air	Water	Wind speed	Wave	Catch	Haul	Fishing
					temperatur	temperatur	(Bft)	height (m)	processing	duration	depth (m)
					e (°C)	e (°C)			(min)	(min)	
4	TX3	2017	July	28	15-21	16-17	1-6	0.1-1.0	23	110-120	25-40

Pl	laice	Sole		Tu	ırbot	:	Brill	Thorn	back ray	Spot	ted ray
# Test	#Control										
3%	90%	23%	100%	63%	100%	0%	100%	56%	100%	-	-



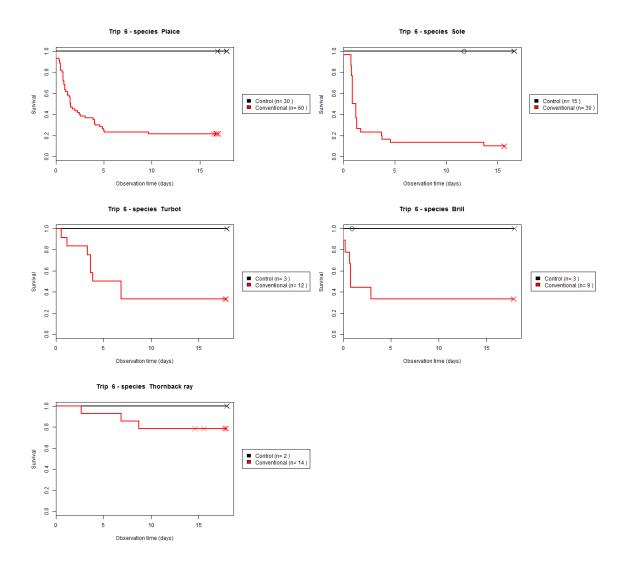
Trip	Vessel	Year	Month	Week	Air	Water	Wind speed	Wave	Catch	Haul	Fishing
					temperatur	temperatur	(Bft)	height (m)	processing	duration	depth (m)
					e (°C)	e (°C)			(min)	(min)	
5	UK33	2017	Sept	36	15-18	18	4-5	0.5-1.5	26	120-145	26-37

Pl	laice	Sole		Tu	ırbot	:	Brill	Thorn	back ray	Spot	ted ray
# Test	#Control										
1%	30%	3%	90%	17%	100%	0%	100%	57%	100%	-	-



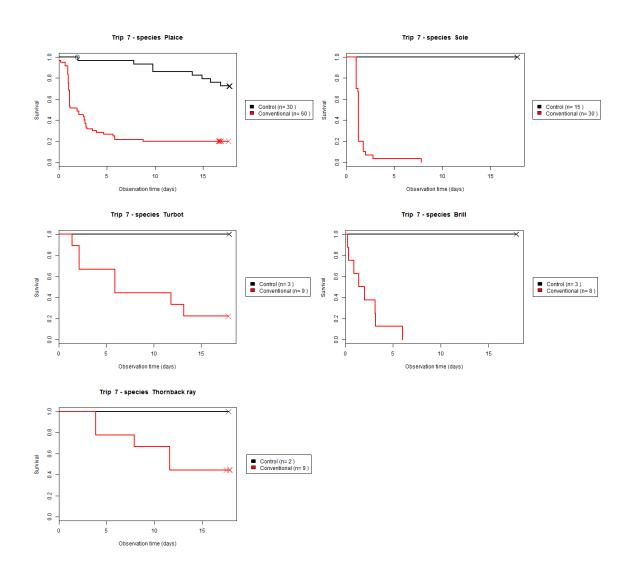
Trip	Vessel	Year	Month	Week	Air	Water	Wind speed	Wave	Catch	Haul	Fishing
					temperatur	temperatur	(Bft)	height (m)	processing	duration	depth (m)
					e (°C)	e (°C)			(min)	(min)	
6	TX3	2017	Oct	44	12-15	13-15	3-5	0.5-2.0	20	110-130	27-34

Pl	laice	Sole		Tu	ırbot	Е	Brill	Thorn	back ray	Spot	ted ray
# Test	#Control	# Test	#Control	# Test	#Control	# Test #Control		# Test	#Control	# Test	#Control
22%	100%	10%	100%	33%	100%	33%	100%	79%	100%	-	-



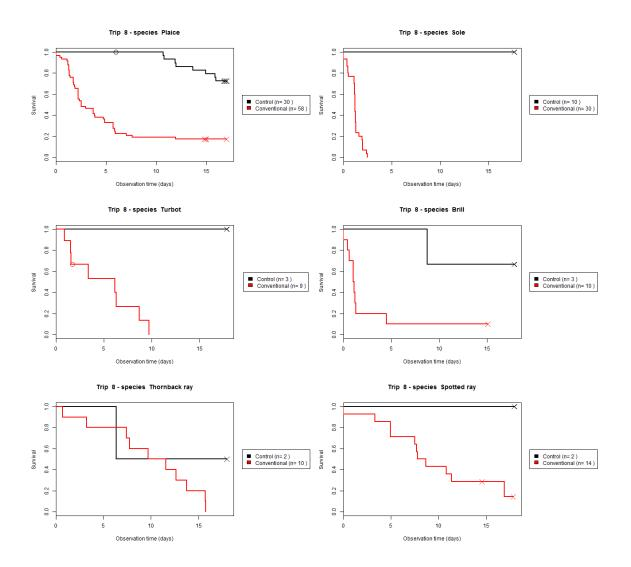
Trip	Vessel	Year	Month	Week	Air	Water	Wind speed	Wave	Catch	Haul	Fishing
					temperatur	temperatur	(Bft)	height (m)	processing	duration	depth (m)
					e (°C)	e (°C)			(min)	(min)	
7	GO23	2017	Dec	49	5-9	11-12	3-5	1.0-2.0	34	120	35-50

Р	laice	Sole		Tu	ırbot	:	Brill	Thorn	back ray	Spot	ted ray
# Test	#Control	# Test #Control		# Test	#Control						
20%	72%	0%	100%	22%	100%	0%	100%	44%	100%	-	-



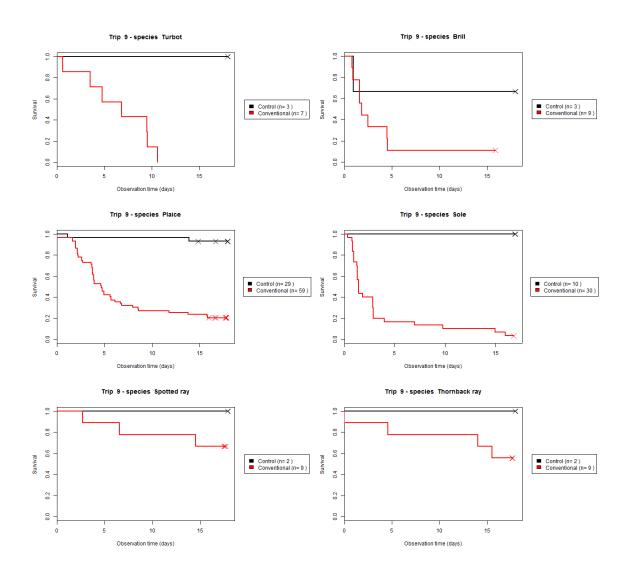
Trip	Vessel	Year	Month	Week	Air	Water	Wind speed	Wave	Catch	Haul	Fishing
					temperatur	temperatur	(Bft)	height (m)	processing	duration	depth (m)
					e (°C)	e (°C)			(min)	(min)	
8	UK33	2018	Jan	4	7-10	6-7	5-6	0.5-2.6	33	120	28-39

Plaice		S	Sole	Tu	ırbot	Е	Brill	Thorn	back ray	Spotted ray		
# Test	#Control	# Test	#Control									
17%	72%	0%	100%	0%	100%	10%	67%	0%	50%	21%	100%	



Trip	Vessel	Year	Month	Week	Air	Water	Wind speed	Wave	Catch	Haul	Fishing
					temperatur	temperatur	(Bft)	height (m)	processing	duration	depth (m)
					e (°C)	e (°C)			(min)	(min)	
9	GO23	2018	Feb	8	4-8	7-8	2-5	0.5-1.5	25	110-120	22-52

Plaice		S	iole	Tu	ırbot	:	Brill	Thorn	back ray	Spotted ray		
# Test	#Control	# Test	#Control									
20%	93%	3%	100%	0%	100%	11%	67%	56%	100%	67%	100%	



Annex 2: Frequency of vitality index scores per species and trip

Trip	Plaice				Sc	Sole Turbot						Brill				Thornback ray				Spotted ray				
	А	В	С	D	А	В	С	D	А	В	С	D	А	В	С	D	А	В	С	D	А	В	С	D
1	10	21	17	12	6	11	6	8	2	4	3	0	4	3	2	0	1	5	3	1	0	0	0	0
2	5	11	16	28	7	8	11	4	5	3	2	1	1	4	4	3	2	4	5	0	0	0	0	0
3	1	13	35	11	2	12	9	7	2	8	4	1	0	3	7	5	1	3	4	1	0	0	0	0
4	5	13	13	26	4	4	8	14	3	5	0	0	1	3	3	2	3	4	0	2	0	0	0	0
5	2	29	20	29	1	11	17	4	9	11	8	3	0	2	0	7	1	6	5	2	0	0	0	0
6	8	22	16	14	3	10	11	6	5	7	0	0	0	3	1	5	3	6	4	1	0	0	0	0
7	1	21	23	15	0	7	17	6	5	4	0	0	0	3	4	1	0	5	4	0	0	0	0	0
8	6	22	16	15	3	8	8	11	7	1	1	0	1	0	0	9	0	3	5	2	2	4	5	2
9	2	7	11	39	1	5	6	18	1	3	2	1	0	2	0	7	1	2	3	3	3	4	0	2
Total	40	159	167	189	27	76	93	78	39	46	20	6	7	23	21	39	12	38	33	12	5	8	5	4

Wageningen Marine Research T +31 (0)317 48 09 00 E: marine-research@wur.nl www.wur.eu/marine-research

Visitors' address

- Ankerpark 27 1781 AG Den Helder
- Korringaweg 7, 4401 NT Yerseke
- Haringkade 1, 1976 CP IJmuiden

Wageningen Marine Research is the Netherlands research institute established to provide the scientific support that is essential for developing policies and innovation in respect of the marine environment, fishery activities, aquaculture and the maritime sector.

Wageningen University & Research:

is specialised in the domain of healthy food and living environment.

The Wageningen Marine Research vision

'To explore the potential of marine nature to improve the quality of life'

The Wageningen Marine Research mission

- To conduct research with the aim of acquiring knowledge and offering advice on the sustainable management and use of marine and coastal
- Wageningen Marine Research is an independent, leading scientific research institute

Wageningen Marine Research is part of the international knowledge organisation Wageningen UR (University & Research centre). Within Wageningen UR, nine specialised research institutes of the Stichting Wageningen Research Foundation have joined forces with Wageningen University to help answer the most important questions in the domain of healthy food and living environment.

